



# JavaServer™ Faces Specification

✓ Version 2.3
✓ Ed Burns and Manfred Riem editors

See <a href="https://jsf-spec.java.net/">https://jsf-spec.java.net/">
to comment on and discuss this specification.

Oracle America, Inc 500 Oracle Parkway Redwood Shores, CA 94065 650 506 7000

March 2017

Submit comments to users@javaserverfaces-spec-public.java.net

This document is covered by the "click-through" license that must have been accepted in order to download this document. If you are reading this document without having accepted this license, please do so by visiting <a href="https://jcp.org/en/jsr/detail?id=372">https://jcp.org/en/jsr/detail?id=372</a> and following the most recent "download" link until you are prompted with the "click-through" license.

## Contents

```
Preface 1
Changes between 2.2 and 2.3 1
       Big Ticket Features 1
       Other Features, by Functional Area 2
               Components/Renderers 2
               Lifecycle 3
               Platform Integration 4
               Facelets/VDL 4
               Spec Clarifications 5
               Resources 6
               Expression Language. 6
               Configuration and Bootstrapping 6
               Miscellaneous 6
       Backward Compatibility with Previous Versions 6
       Breakages in Backward Compatibility 7
Related Technologies 7
       Other Java<sup>TM</sup> Platform Specifications 7
       Related Documents and Specifications 7
       Terminology 8
       Providing Feedback 8
       Acknowledgements 8
Overview 1-11
1.1
       Solving Practical Problems of the Web 1–11
1.2
       Specification Audience 1–12
       1.2.1
               Page Authors 1–12
       1.2.2
               Component Writers 1–12
```

1.2.3 Application Developers 1–13 1.2.4 Tool Providers 1–13 1.2.5 JSF Implementors 1–14 1.3 Introduction to JSF APIs 1–14 1.3.1 package javax.faces 1-14 1.3.2 package javax.faces.application 1-14 1.3.3 package javax.faces.component 1-14 1.3.4 package javax.faces.component.html 1-15 1.3.5 package javax.faces.context 1-15 1.3.6 package javax.faces.convert 1-15 1.3.7 package javax.faces.el 1-15 1.3.8 package javax.faces.flow and javax.faces.flow.builder 1-15 1.3.9 package javax.faces.lifecycle 1-15 1.3.10 package javax.faces.event 1-15 1.3.11 package javax.faces.render 1-16 1.3.12 package javax.faces.validator 1-16 1.3.13 package javax.faces.webapp 1-16 Request Processing Lifecycle 2–1 2.1 Request Processing Lifecycle Scenarios 2–2 2.1.1 Non-Faces Request Generates Faces Response 2–2 2.1.2 Faces Request Generates Faces Response 2–2 Faces Request Generates Non-Faces Response 2–3 2.1.3 2.2 Standard Request Processing Lifecycle Phases 2–4 2.2.1 Restore View 2–4 Apply Request Values 2–5 2.2.2 2.2.2.1 Apply Request Values Partial Processing 2–6 2.2.3 Process Validations 2–6 2.2.3.1 Partial Validations Partial Processing 2–7 2.2.4 Update Model Values 2–7 2.2.4.1 Update Model Values Partial Processing 2–8 2.2.5 Invoke Application 2–8 2.2.6 Render Response 2–8 2.2.6.1 Render Response Partial Processing 2–9 2.3 Common Event Processing 2–10 2.4 Common Application Activities 2–11

JavaServer Faces Specification • March 2017

iii

	2.4.1 Acquire Faces Object References 2–11				
		2.4.1.1	Acquire and Configure Lifecycle Reference 2–11		
		2.4.1.2	Acquire and Configure FacesContext Reference 2–12		
	2.4.2	Create And Configure A New View 2–12			
		2.4.2.1	Create A New View 2–12		
		2.4.2.2	Configure the Desired RenderKit 2–13		
		2.4.2.3	Configure The View's Components 2–13		
		2.4.2.4	Store the new View in the FacesContext 2–13		
2.5	Concep	ncepts that impact several lifecycle phases 2–13			
	2.5.1	Value Han	dling 2–14		
		2.5.1.1	Apply Request Values Phase 2–14		
		2.5.1.2	Process Validators Phase 2–14		
		2.5.1.3	Executing Validation 2–14		
		2.5.1.4	Update Model Values Phase 2–14		
	2.5.2	Localization and Internationalization (L10N/I18N) 2-14			
		2.5.2.1	Determining the active Locale 2-15		
		2.5.2.2	Determining the Character Encoding 2–15		
		2.5.2.3	Localized Text 2–16		
		2.5.2.4	Localized Application Messages 2–16		
	2.5.3	State Management 2–19			
		2.5.3.1	State Management Considerations for the Custom Component Author 2–19		
		2.5.3.2	State Management Considerations for the JSF Implementor 2–20		
	2.5.4	Resource I	Handling 2–21		
	2.5.5	View Parameters 2–21			
	2.5.6	Bookmarkability 2–22			
	2.5.7	JSR 303 Bean Validation 2–22			
	2.5.8	Ajax 2–23			
	2.5.9	Componen	at Behaviors 2–23		
	2.5.10	System Events 2–24			
2.6	Resource Handling 2–25				
	2.6.1	Packaging	Resources 2–25		
		2.6.1.1	Packaging Resources into the Web Application Root 2–25		
		2.6.1.2	Packaging Resources into the Classpath 2–25		
		2.6.1.3	Resource Identifiers 2–25		
		2.6.1.4	Libraries of Localized and Versioned Resources 2–27		

2.6.2 Rendering Resources 2–30 2.6.2.1 Relocatable Resources 2–30 2.6.2.2 Resource Rendering Using Annotations 2–31 2.7 Resource Library Contracts 2–31 User Interface Component Model 3-1 3.1 UIComponent and UIComponentBase 3–1 3.1.1 Component Identifiers 3–2 3.1.2 Component Type 3–2 3.1.3 Component Family 3–2 3.1.4 ValueExpression properties 3–2 3.1.5 Component Bindings 3–3 Client Identifiers 3–4 3.1.6 3.1.7 Component Tree Manipulation 3–4 3.1.8 Component Tree Navigation 3–5 3.1.9 Facet Management 3–6 3.1.10 Managing Component Behavior 3–7 3.1.11 Generic Attributes 3–7 3.1.11.1 Special Attributes 3–8 Render-Independent Properties 3–9 3.1.13 Component Specialization Methods 3–10 3.1.14 Lifecycle Management Methods 3–11 3.1.15 Utility Methods 3–12 3.2 Component Behavioral Interfaces 3–12 3.2.1 ActionSource 3–12 3.2.1.1 Properties 3–13 3.2.1.2 Methods 3–13 3.2.1.3 Events 3–13 3.2.2 ActionSource2 3–14 3.2.2.1 Properties 3–14 3.2.2.2 Methods 3–14 3.2.2.3 Events 3–14 3.2.3 NamingContainer 3–15 3.2.4 StateHolder 3–15 3.2.4.1 Properties 3–15 3.2.4.2 Methods 3–15

3.2.4.3 Events 3–16 3.2.5 PartialStateHolder 3–16 Properties 3–16 3.2.5.1 3.2.5.2 Methods 3–16 3.2.5.3 Events 3–17 ValueHolder 3–17 3.2.6 3.2.6.1 Properties 3–17 Methods 3–17 3.2.6.2 3.2.6.3 Events 3–17 3.2.7 EditableValueHolder 3–18 3.2.7.1 Properties 3–18 3.2.7.2 Methods 3–18 3.2.7.3 Events 3–19 3.2.8 SystemEventListenerHolder 3–19 Properties 3–19 3.2.8.1 3.2.8.2 Methods 3–19 3.2.8.3 Events 3–20 3.2.9 ClientBehaviorHolder 3–20 3.3 Conversion Model 3–21 3.3.1 Overview 3–21 3.3.2 Converter 3–21 3.3.3 Standard Converter Implementations 3–22 3.4 Event and Listener Model 3–24 3.4.1 Overview 3–24 3.4.2 Application Events 3–26 3.4.2.1 Event Classes 3–26 3.4.2.2 Listener Classes 3–27 3.4.2.3 Phase Identifiers 3–27 3.4.2.4 Listener Registration 3–27 3.4.2.5 Event Queueing 3–28 3.4.2.6 Event Broadcasting 3–28 3.4.3 System Events 3–28 3.4.3.1 Event Classes 3–28 3.4.3.2 Listener Classes 3–29 3.4.3.3 Programmatic Listener Registration 3–30

```
3.4.3.4
                         Declarative Listener Registration 3–30
              3.4.3.5
                         Listener Registration By Annotation 3–30
              3.4.3.6
                         Listener Registration By Application Configuration Resources 3–31
              3.4.3.7
                         Event Broadcasting 3-31
3.5
      Validation Model 3–32
      3.5.1
              Overview 3–32
      3.5.2
              Validator Classes 3–32
      3.5.3
              Validation Registration 3–32
      3.5.4
              Validation Processing 3–33
      3.5.5
              Standard Validator Implementations 3–34
      3.5.6
              Bean Validation Integration 3–34
              3.5.6.1
                         Bean Validator Activation 3–35
              3.5.6.2
                         Obtaining a ValidatorFactory 3–35
              3.5.6.3
                         Class-Level Validation 3–35
                         Localization of Bean Validation Messages 3–36
              3.5.6.4
3.6
      Composite User Interface Components 3–37
      3.6.1
              Non-normative Background 3–37
              3.6.1.1
                         What does it mean to be a JSF User Interface component? 3–37
              3.6.1.2
                         How does one make a custom JSF User Interface component (JSF 1.2 and earlier)? 3–
              3.6.1.3
                         How does one make a composite component? 3–38
              3.6.1.4
                         A simple composite component example 3–39
              3.6.1.5
                         Walk through of the run-time for the simple composite component example 3–40
              3.6.1.6
                         Composite Component Terms 3–41
      3.6.2
              Normative Requirements 3–42
              3.6.2.1
                         Composite Component Metadata 3–43
3.7
      Component Behavior Model 3-44
      3.7.1
              Overview 3–44
      3.7.2
              Behavior Interface 3–45
      3.7.3
              BehaviorBase 3–45
      3.7.4
              The Client Behavior Contract 3–45
      3.7.5
              ClientBehaviorHolder 3-46
      3.7.6
              ClientBehaviorRenderer 3-46
      3.7.7
              ClientBehaviorContext 3-46
      3.7.8
              ClientBehaviorHint 3-47
      3.7.9
              ClientBehaviorBase 3-47
```

νii

JavaServer Faces Specification • March 2017

```
3.7.10 Behavior Event / Listener Model 3–48
               3.7.10.1
                         Event Classes 3–48
                        Listener Classes 3–48
               3.7.10.2
               3.7.10.3
                         Listener Registration 3–48
       3.7.11 Ajax Behavior 3–48
               3.7.11.1
                         AjaxBehavior 3-48
               3.7.11.2
                         Ajax Behavior Event / Listener Model 3–49
       3.7.12 Adding Behavior To Components 3–49
       3.7.13 Behavior Registration 3–50
               3.7.13.1
                         XML Registration 3–50
               3.7.13.2
                         Registration By Annotation 3–50
Standard User Interface Components 4–1
       Standard User Interface Components 4–1
       4.1.1
               UIColumn 4-3
               4.1.1.1
                         Component Type 4–3
               4.1.1.2
                         Properties 4–3
               4.1.1.3
                         Methods 4–3
               4.1.1.4
                         Events 4–3
       4.1.2
               UICommand 4-4
               4.1.2.1
                         Component Type 4-4
               4.1.2.2
                         Properties 4–4
                         Methods 4-4
               4.1.2.3
               4.1.2.4
                         Events 4-4
       4.1.3
               UIData 4–5
               4.1.3.1
                         Component Type 4–5
               4.1.3.2
                         Properties 4–5
               4.1.3.3
                         Methods 4-6
               4.1.3.4
                         Events 4–6
       4.1.4
               UIForm
                        4-7
               4.1.4.1
                         Component Type 4–7
               4.1.4.2
                         Properties 4–7
                         Methods. 4–7
               4.1.4.3
               4.1.4.4
                         Events 4–8
       4.1.5
               UIGraphic 4–9
               4.1.5.1
                         Component Type 4–9
```

- 4.1.5.2 Properties 4–9
- 4.1.5.3 Methods 4–9
- 4.1.5.4 Events 4–9
- 4.1.6 UIInput 4–10
  - 4.1.6.1 Component Type 4–10
  - 4.1.6.2 Properties 4–10
  - 4.1.6.3 Methods 4–11
  - 4.1.6.4 Events 4–11
- 4.1.7 UIMessage 4–12
  - 4.1.7.1 Component Type 4–12
  - 4.1.7.2 Properties 4–12
  - 4.1.7.3 Methods. 4–12
  - 4.1.7.4 Events 4–12
- 4.1.8 UIMessages 4–13
  - 4.1.8.1 Component Type 4–13
  - 4.1.8.2 Properties 4–13
  - 4.1.8.3 Methods. 4–13
  - 4.1.8.4 Events 4–13
- 4.1.9 UIOutcomeTarget 4–14
  - 4.1.9.1 Component Type 4–14
  - 4.1.9.2 Properties 4–14
  - 4.1.9.3 Methods 4–14
  - 4.1.9.4 Events 4–14
- 4.1.10 UIOutput 4–15
  - 4.1.10.1 Component Type 4–15
  - 4.1.10.2 Properties 4–15
  - 4.1.10.3 Methods 4–15
  - 4.1.10.4 Events 4–15
- 4.1.11 UIPanel 4-16
  - 4.1.11.1 Component Type 4–16
  - 4.1.11.2 Properties 4–16
  - 4.1.11.3 Methods 4–16
  - 4.1.11.4 Events 4–16
- 4.1.12 UIParameter 4–17
  - 4.1.12.1 Component Type 4–17

4.1.12.2 Properties 4–17 4.1.12.3 Methods 4–17 4.1.12.4 Events 4–17 4.1.13 UISelectBoolean 4–18 4.1.13.1 Component Type 4–18 4.1.13.2 Properties 4–18 4.1.13.3 Methods 4–18 4.1.13.4 Events 4–18 4.1.14 UISelectItem 4–19 4.1.14.1 Component Type 4–19 4.1.14.2 Properties 4–19 4.1.14.3 Methods 4–19 4.1.14.4 Events 4–19 4.1.15 UISelectItems 4–20 4.1.15.1 Component Type 4–20 4.1.15.2 Properties 4–20 4.1.15.3 Methods 4–20 4.1.15.4 Events 4–20 4.1.16 UISelectMany 4–21 4.1.16.1 Component Type 4–21 4.1.16.2 Properties 4–21 4.1.16.3 Methods 4–21 4.1.16.4 Events 4–21 4.1.17 UISelectOne 4–22 4.1.17.1 Component Type 4–22 4.1.17.2 Properties 4–22 4.1.17.3 Methods 4–22 4.1.17.4 Events 4–22 4.1.18 UIViewParameter 4–23 4.1.19 UIViewRoot 4–24 4.1.19.1 Component Type 4–24

4.1.19.2

4.1.19.3

4.1.19.4

4.1.19.5

Properties 4–24

Methods 4–25

Events 4–25

Partial Processing 4–26

4.2 Standard UIComponent Model Beans 4–27 4.2.1 DataModel 4-27 4.2.1.1 Properties 4–27 4.2.1.2 Methods 4–27 4.2.1.3 Events 4–27 4.2.1.4 Concrete Implementations 4–27 4.2.2 SelectItem 4-29 4.2.2.1 Properties 4–29 4.2.2.2 Methods 4-29 4.2.2.3 Events 4–29 4.2.3 SelectItemGroup 4–30 4.2.3.1 Properties 4–30 4.2.3.2 Methods 4–30 4.2.3.3 Events 4–30 5. Expression Language and Managed Bean Facility 5-1 5.1 Value Expressions 5–1 5.1.1 Overview 5–1 5.1.2 Value Expression Syntax and Semantics 5–2 5.2 MethodExpressions 5–2 MethodExpression Syntax and Semantics 5-4 5.2.1 5.3 The Managed Bean Facility 5-4 5.3.1 Managed Bean Configuration Example 5–7 5.4 Managed Bean Annotations 5–9 5.4.1 JSF Managed Classes and Java EE Annotations 5–9 5.4.2 Managed Bean Lifecycle Annotations 5–11 5.5 How Faces Leverages the Unified EL 5–12 5.5.1 ELContext 5-12 5.5.1.1 Lifetime, Ownership and Cardinality 5–12 5.5.1.2 Properties 5–13 5.5.1.3 Methods 5–13 5.5.1.4 Events 5–13 5.5.2 ELResolver 5–13 5.5.2.1 Lifetime, Ownership, and Cardinality 5–14 5.5.2.2 Properties 5–14 5.5.2.3 Methods 5–14

		5.5.2.4	Events 5–14	
	5.5.3	ExpressionFactory 5–14		
		5.5.3.1	Lifetime, Ownership, and Cardinality 5–14	
		5.5.3.2	Properties 5–15	
		5.5.3.3	Methods 5–15	
		5.5.3.4	Events 5–15	
5.6	ELReso	lver Instanc	es Provided by Faces 5–15	
	5.6.1	Faces ELResolver for JSP Pages 5–15		
		5.6.1.1	Faces Implicit Object ELResolver For JSP 5-16	
		5.6.1.2	ManagedBean ELResolver 5–18	
		5.6.1.3	Resource ELResolver 5–20	
		5.6.1.4	ResourceBundle ELResolver for JSP Pages 5–20	
		5.6.1.5	ELResolvers in the application configuration resources 5–22	
		5.6.1.6	VariableResolver Chain Wrapper 5–22	
		5.6.1.7	PropertyResolver Chain Wrapper 5–23	
		5.6.1.8	ELResolvers from Application.addELResolver() 5–24	
	5.6.2	ELResolve	er for Facelets and Programmatic Access 5–24	
		5.6.2.1	Implicit Object ELResolver for Facelets and Programmatic Access 5–25	
		5.6.2.2	Composite Component Attributes ELResolver 5–29	
		5.6.2.3	The CompositeELResolver 5–31	
		5.6.2.4	ManagedBean ELResolver 5–31	
		5.6.2.5	Resource ELResolver 5–31	
		5.6.2.6	el.ResourceBundleELResolver 5-33	
		5.6.2.7	ResourceBundle ELResolver for Programmatic Access 5–33	
		5.6.2.8	Stream, StaticField, Map, List, Array, and Bean ELResolvers 5-33	
		5.6.2.9	ScopedAttribute ELResolver 5–33	
	5.6.3	CDI for EI	Resolution 5–35	
5.7	Current Expression Evaluation APIs 5–35			
	5.7.1	ELResolve	er 5–35	
	5.7.2	ValueExpr	ession 5–35	
	5.7.3	MethodEx	pression 5–36	
	5.7.4	Expression	Evaluation Exceptions 5–36	
5.8	Deprecated Expression Evaluation APIs 5–36			
	5.8.1	VariableRe	solver and the Default VariableResolver 5–36	
	5.8.2	PropertyRe	esolver and the Default PropertyResolver 5–36	

- 5.8.3 ValueBinding 5-37
- 5.8.4 MethodBinding 5-37
- 5.8.5 Expression Evaluation Exceptions 5–38
- 5.9 CDI Integration 5–38
  - 5.9.1 JSF Objects Valid for @Inject Injection 5–38
  - 5.9.2 EL Resolution 5–39

### 6. Per-Request State Information 6-1

- 6.1 FacesContext 6-1
  - 6.1.1 Application 6–1
  - 6.1.2 Attributes 6–1
  - 6.1.3 ELContext 6–2
  - 6.1.4 ExternalContext 6–2 6.1.4.1 Flash 6–4
  - 6.1.5 ViewRoot 6-4
  - 6.1.6 Message Queue 6-4
  - 6.1.7 RenderKit 6–5
  - 6.1.8 ResponseStream and ResponseWriter 6–5
  - 6.1.9 Flow Control Methods 6–5
  - 6.1.10 Partial Processing Methods 6-6
  - 6.1.11 Partial View Context 6-6
  - 6.1.12 Access To The Current FacesContext Instance 6–6
  - 6.1.13 CurrentPhaseId 6-7
  - 6.1.14 ExceptionHandler 6–7
- 6.2 ExceptionHandler 6–7
  - 6.2.1 Default ExceptionHandler implementation 6–8
  - 6.2.2 Backwards Compatible ExceptionHandler 6–9
  - 6.2.3 Default Error Page 6–9
- 6.3 FacesMessage 6-10
- 6.4 ResponseStream 6-10
- 6.5 ResponseWriter 6–11
- 6.6 FacesContextFactory 6-13
- 6.7 ExceptionHandlerFactory 6–13
- 6.8 ExternalContextFactory 6-14

#### 7. Application Integration 7–1

7.1 Application 7–1 7.1.1 ActionListener Property 7–1 7.1.2 DefaultRenderKitId Property 7–2 7.1.3 FlowHandler Property 7–2 7.1.4 NavigationHandler Property 7–3 7.1.5 StateManager Property 7–3 7.1.6 ELResolver Property 7–3 7.1.7 ELContextListener Property 7–3 7.1.8 ViewHandler Property 7-4 7.1.9 ProjectStage Property 7–4 7.1.10 Acquiring ExpressionFactory Instance 7–4 7.1.11 Programmatically Evaluating Expressions 7–5 7.1.12 Object Factories 7–5 7.1.12.1 Default Validator Ids 7–6 7.1.13 Internationalization Support 7–7 7.1.14 System Event Methods 7–7 7.1.14.1 Subscribing to system events 7–7 7.1.14.2 Unsubscribing from system events 7–8 7.2 ApplicationFactory 7–8 7.3 Application Actions 7–8 7.4 NavigationHandler 7–9 7.4.1 Overview 7–9 7.4.2 Default NavigationHandler Algorithm 7–10 7.4.2.1 Requirements for Explicit Navigation in Faces Flow Call Nodes other than ViewNodes 7 - 13Requirements for Entering a Flow 7–14 7.4.2.2 7.4.2.3 Requirements for Exiting a Flow 7–14 7.4.2.4 Requirements for Calling A Flow from the Current Flow 7–14 7.4.3 Example NavigationHandler Configuration 7–15 7.5 FlowHandler 7–19 7.5.1 Non-normative example 7–20 7.5.2 Non-normative Feature Overview 7–21 ViewHandler 7–22 7.6 7.6.1 Overview 7-22 7.6.2 Default ViewHandler Implementation 7–24 7.6.2.1 ViewHandler Methods that Derive Information From the Incoming Request 7–24

		7.6.2.2 ViewHandler Methods that are Called to Fill a Specific Role in the Lifecycle 7–2				
		7.6.2.3 ViewHandler Methods Relating to Navigation 7–26				
		7.6.2.4 ViewHandler Methods that relate to View Protection 7–28				
7.7	ViewDeclarationLanguage 7–28					
	7.7.1	ViewDeclarationLanguageFactory 7–28				
	7.7.2	Default ViewDeclarationLanguage Implementation 7–29				
		7.7.2.1 ViewDeclarationLanguage.createView() 7–29				
		7.7.2.2 ViewDeclarationLanguage.calculateResourceLibraryContracts() 7–30				
		7.7.2.3 ViewDeclarationLanguage.buildView() 7–30				
		7.7.2.4 ViewDeclarationLanguage.getComponentMetadata() 7–30				
		7.7.2.5 ViewDeclarationLanguage.getViewMetadata() and getViewParameters() 7–31				
		7.7.2.6 ViewDeclarationLanguage.getScriptComponentResource() 7–32				
		7.7.2.7 ViewDeclarationLanguage.renderView() 7–32				
		7.7.2.8 ViewDeclarationLanguage.restoreView() 7–33				
7.8	StateMa	anager 7–33				
	7.8.1	Overview 7–34				
		7.8.1.1 Stateless Views 7–34				
	7.8.2	State Saving Alternatives and Implications 7–34				
	7.8.3	State Saving Methods. 7–35				
	7.8.4	State Restoring Methods 7–35				
	7.8.5	Convenience Methods 7–36				
7.9	Resource	ceHandler 7–36				
7.10	Depreca	ated APIs 7–36				
	7.10.1	PropertyResolver Property 7–36				
	7.10.2	VariableResolver Property 7–37				
	7.10.3	Acquiring ValueBinding Instances 7–37				
	7.10.4	Acquiring MethodBinding Instances 7–37				
	7.10.5	Object Factories 7–38				
	7.10.6	StateManager 7–38				
	7.10.7	ResponseStateManager 7–38				
Danda	uina Ma	odel 8–1				
8.1	Ü					
		Kit 8–1				
8.2 8.3		er 8–3 BehaviorRenderer 8–4				
0.3						
	8.3.1	ClientBehaviorRenderer Registration 8–4				
Ī	<b>xv</b> J	lavaServer Faces Specification • March 2017				

```
8.5
      RenderKitFactory 8-5
      Standard HTML RenderKit Implementation 8–6
8.6
8.7
      The Concrete HTML Component Classes 8-6
Integration with JSP 9-1
      UIComponent Custom Actions 9–1
9.1
9.2
      Using UIComponent Custom Actions in JSP Pages 9–2
      9.2.1
              Declaring the Tag Libraries 9–2
      9.2.2
              Including Components in a Page 9–3
      9.2.3
              Creating Components and Overriding Attributes 9–3
      9.2.4
              Deleting Components on Redisplay 9–4
      9.2.5
              Representing Component Hierarchies 9–5
      9.2.6
              Registering Converters, Event Listeners, and Validators 9–5
      9.2.7
              Using Facets 9–6
      9.2.8
              Interoperability with JSP Template Text and Other Tag Libraries 9–6
      9.2.9
              Composing Pages from Multiple Sources 9–7
9.3
      UIComponent Custom Action Implementation Requirements 9–7
      9.3.1
              Considerations for Custom Actions written for JavaServer Faces 1.1 and 1.0 9–9
              9.3.1.1
                         Past and Present Tag constraints 9–10
              9.3.1.2
                         Faces 1.0 and 1.1 Taglib migration story 9–10
9.4
      JSF Core Tag Library 9–11
      9.4.1
              <f:actionListener> 9–12
              Syntax
                         9-12
              Body Content 9–12
              Attributes 9–12
              Constraints 9–12
              Description 9–12
      9.4.2
              <f:attribute> 9–13
                         9-13
              Syntax
              Body Content 9–13
              Attributes 9–13
              Constraints 9–13
              Description 9–13
      9.4.3
              <f:convertDateTime> 9-14
              Syntax
                         9-14
```

8.4

ResponseStateManager 8–5

Body Content 9–14

Attributes 9–15

Constraints 9–16

Description 9–16

9.4.4 <f:convertNumber> 9-18

Syntax 9–18

Body Content 9–18

Attributes 9–19

Constraints 9–19

Description 9–20

9.4.5 <f:converter> 9-21

Syntax 9–21

Body Content 9–21

Attributes 9–21

Constraints 9–21

Description 9-21

9.4.6 <f:facet> 9-22

Syntax 9–22

Body Content 9–22

Attributes 9–22

Constraints 9–22

Description 9–22

9.4.7 <f:loadBundle> 9-23

Syntax 9–23

Body Content 9–23

Attributes 9–23

Constraints 9–23

Description 9-23

9.4.8 <f:param> 9–24

Syntax 9–24

Body Content 9–24

Attributes 9–24

Constraints 9–24

Description 9–24

9.4.9 <f:phaseListener> 9-25

```
Syntax
                 9-25
       Body Content 9–25
       Attributes 9–25
       Constraints 9–25
       Description 9–25
9.4.10 <f:selectItem> 9-26
                 9-26
       Syntax
        Body Content 9-26
       Attributes 9–27
       Constraints 9–27
       Description 9-27
9.4.11 <f:selectItems> 9-28
       Syntax
                 9-28
        Body Content 9–28
       Attributes 9–28
       Constraints 9–28
       Description 9-28
9.4.12 <f:setPropertyActionListener> 9–29
                 9-29
       Syntax
       Body Content 9-29
       Attributes 9–29
       Constraints 9–29
       Description 9-29
9.4.13 <f:subview> 9-31
                 9-31
       Syntax
       Body Content 9-31
       Attributes 9–31
       Constraints 9–31
       Description 9-31
9.4.14 <f:validateDoubleRange> 9-34
                 9-34
       Syntax
       Body Content 9–34
```

Attributes 9–34
Constraints 9–34
Description 9–34

9.4.15 <f:validateLength> 9-36

Syntax 9–36

Body Content 9–36

Attributes 9–36

Constraints 9–36

Description 9-36

9.4.16 <f:validateRegex> 9-38

Syntax 9–38

Body Content 9–38

Attributes 9–38

Constraints 9–38

Description 9–38

9.4.17 <f:validateLongRange> 9-39

Syntax 9–39

Body Content 9–39

Attributes 9–39

Constraints 9–39

Description 9–39

9.4.18 <f:validator> 9-41

Syntax 9–41

Body Content 9–41

Attributes 9–41

Constraints 9–41

Description 9-41

9.4.19 <f:valueChangeListener> 9-42

Syntax 9–42

Body Content 9-42

Attributes 9–42

Constraints 9–42

Description 9-42

9.4.20 <f:verbatim> 9-44

Syntax 9–44

Body Content 9-44

Attributes 9–44

Constraints 9-44

```
9.4.21 <f:view> 9-45
              Syntax
                         9-45
              Body Content 9–45
              Attributes 9–45
              Constraints 9–45
              Description 9-46
9.5
      Standard HTML RenderKit Tag Library 9–47
Facelets and its use in Web Applications 10-1
10.1
      Non-normative Background 10–1
       10.1.1 Differences between JSP and Facelets 10-1
       10.1.2 Differences between Pre JSF 2.0 Facelets and Facelets in JSF 2.0 10–2
       10.1.3 Resource Library Contracts Background 10–3
              10.1.3.1
                         Non-normative Example 10–3
              10.1.3.2
                         Non-normative Feature Overview 10–5
       10.1.4 HTML5 Friendly Markup 10-6
              10.1.4.1
                         Non-normative Feature Overview 10–7
10.2
      Java Programming Language Specification for Facelets in JSF 2.0 10–8
              Specification of the ViewDeclarationLanguage Implementation for Facelets for JSF 2.0 10–9
10.3
      XHTML Specification for Facelets for JSF 2.0 10–10
      10.3.1 General Requirements 10–10
                         DOCTYPE and XML Declaration 10-10
              10.3.1.1
       10.3.2 Facelet Tag Library mechanism 10–10
       10.3.3 Requirements specific to composite components 10–12
              10.3.3.1
                         Declaring a composite component library for use in a Facelet page 10–12
              10.3.3.2
                         Creating an instance of a top level component 10–12
              10.3.3.3
                         Populating a top level component instance with children 10–13
10.4
      Standard Facelet Tag Libraries 10–14
       10.4.1 JSF Core Tag Library 10–14
              10.4.1.1
                         < f:ajax > 10-14
              10.4.1.2
                         <f:event> 10-18
              10.4.1.3
                         <f:metadata> 10–18
              10.4.1.4
                         <f:validateBean> 10-18
              10.4.1.5
                         <f:validateRequired> 10–20
              10.4.1.6
                         <f:validateWholeBean> 10–21
```

Description 9-44

```
10.4.2
                  Standard HTML RenderKit Tag Library 10–31
           10.4.3 Facelet Templating Tag Library 10–32
           10.4.4 Composite Component Tag Library 10–32
           10.4.5 JSTL Core and Function Tag Libraries 10–32
     10.5
           Assertions relating to the construction of the view hierarchy 10–32
    Using JSF in Web Applications 11–1
11.
           Web Application Deployment Descriptor 11–1
           11.1.1 Servlet Definition 11–1
           11.1.2 Servlet Mapping 11–2
           11.1.3 Application Configuration Parameters 11–2
     11.2
          Included Classes and Resources 11–5
           11.2.1
                 Application-Specific Classes and Resources 11–6
                  Servlet and JSP API Classes (javax.servlet.*) 11–6
           11.2.3 JSP Standard Tag Library (JSTL) API Classes (javax.servlet.jsp.jstl.*) 11–6
           11.2.4 JSP Standard Tag Library (JSTL) Implementation Classes 11–6
           11.2.5 JavaServer Faces API Classes (javax.faces.*) 11–6
           11.2.6 JavaServer Faces Implementation Classes 11–6
                   11.2.6.1
                             FactoryFinder 11-6
                   11.2.6.2 FacesServlet 11-7
                   11.2.6.3
                            UIComponentELTag 11–8
                   11.2.6.4
                            FacetTag 11-8
                   11.2.6.5
                            ValidatorTag 11–8
     11.3
           Deprecated APIs in the webapp package 11–9
           11.3.1 AttributeTag 11-9
           11.3.2 ConverterTag 11-9
           11.3.3 UIComponentBodyTag 11-9
           11.3.4 UIComponentTag 11-9
           11.3.5 ValidatorTag 11-9
     11.4
           Application Configuration Resources 11–9
           11.4.1 Overview 11-9
           11.4.2 Application Startup Behavior 11–10
                   11.4.2.1
                             Resource Library Contracts 11–11
           11.4.3 Faces Flows 11–12
                   11.4.3.1
                             Defining Flows 11–12
```

10.4.1.7

xxi

JavaServer Faces Specification • March 2017

<f:websocket> 10-22

		11.4.3.3 Packaging Flows in Directories 11–12		
	11.4.4	4 Application Shutdown Behavior 11–13		
	11.4.5	5 Application Configuration Resource Format 11–13		
	11.4.6	Configuration Impact on JSF Runtime 11–15		
	11.4.7	Delegating Implementation Support 11–17		
	11.4.8	Ordering of Artifacts 11–19		
	11.4.9	Example Application Configuration Resource 11–24		
11.5		Annotations that correspond to and may take the place of entries in the Application Configuration Resources 11–25		
	11.5.1	Requirements for scanning of classes for annotations 11–25		
Lifec	Lifecycle Management 12–1			
12.1	Lifecycle 12–1			
12.2	PhaseE	PhaseEvent 12–2		
12.3	PhaseL	istener 12–2		
12.4	Lifecyc	LifecycleFactory 12–5		
Ajax	Integrat	ion 13–1		
13.1	JavaSci	ript Resource 13–1		
	13.1.1	JavaScript Resource Loading 13–1		
		13.1.1.1 The Annotation Approach 13–1		
		13.1.1.2 The Resource API Approach 13–2		
		13.1.1.3 The Page D eclaration Language Approach 13–3		
13.2	JavaSci	avaScript Namespacing 13–3		
13.3	Ajax In	steraction 13–3		
	13.3.1	Sending an Ajax Request 13–4		
	13.3.2	Ajax Request Queueing 13–4		
	13.3.3	Request Callback Function 13–4		
	13.3.4	Receiving The Ajax Response 13–4		
	13.3.5	Monitoring Events On The Client 13–4		
		13.3.5.1 Monitoring Events For An Ajax Request 13–5		
		13.3.5.2 Monitoring Events For All Ajax Requests 13–5		
		13.3.5.3 Sending Events 13–5		
	13.3.6 Handling Errors On the Client 13–5			
		13.3.6.1 Handling Errors For An Ajax Request 13–5		
		13.3.6.2 Handling Errors For All Ajax Requests 13–6		

11.4.3.2 Packaging Faces Flows in JAR Files 11–12

12.

```
13.3.6.3
                             Signaling Errors 13–6
           13.3.7 Handling Errors On The Server 13-6
     13.4
          Partial View Traversal 13–6
           13.4.1 Partial Traversal Strategy 13–7
           13.4.2 Partial View Processing 13–7
           13.4.3 Partial View Rendering 13–8
           13.4.4 Sending The Response to The Client 13–8
                   13.4.4.1
                             Writing The Partial Response 13–8
14. JavaScript API 14-1
     14.1
           Collecting and Encoding View State 14–1
           14.1.1 Use Case 14–1
     14.2 Initiating an Ajax Request 14–2
           14.2.1 Usage 14–2
           14.2.2 Keywords 14–3
           14.2.3 Default Values 14-3
           14.2.4 Request Sending Specifics 14–3
           14.2.5 Use Case 14-4
     14.3 Processing The Ajax Response 14–4
     14.4 Registering Callback Functions 14–4
           14.4.1 Request/Response Event Handling 14–5
                   14.4.1.1
                             Use Case 14–5
           14.4.2 Error Handling 14-6
                   14.4.2.1 Use Case 14–6
     14.5
           Determining An Application's Project Stage 14–7
           14.5.1 Use Case 14–7
     14.6
           Script Chaining 14–7
15.
    Appendix A - JSF Metadata A-1
           Required Handling of *-extension elements in the application configuration resources files A-1
     1.1
           1.1.1
                   faces-config-extension handling A-1
                   1.1.1.1
                             The facelets-processing element A-2
     1.2
           XML Schema Definition For Facelet Taglib A-3
                   Deprecated DTD for Facelet Taglibraries Used by Versions of Facelets Prior to JSF 2.0 A-4
     1.3
           XML Schema Definition for Composite Components A-4
```

16. Appendix B - Change Log B-11

```
Changes between 2.1 and 2.2 11
      Big Ticket Features 11
      Other Features, by Functional Area 11
              Components/Renderers 11
              Lifecycle 13
              Platform Integration 14
              Facelets/VDL 14
              Spec Clarifications 15
              Resources 16
              Expression Language 17
              Configuration and Bootstrapping 17
              Miscellaneous 17
      Backward Compatibility with Previous Versions 19
      Breakages in Backward Compatibility 19
Changes between 2.1 and 2.2 20
      Big Ticket Features 20
      Other Features, by Functional Area 20
              Components/Renderers 20
              Lifecycle 21
              Platform Integration 23
              Facelets/VDL 23
              Spec Clarifications 24
              Resources 25
              Expression Language 26
              Configuration and Bootstrapping 26
              Miscellaneous 26
      Backward Compatibility with Previous Versions 28
      Breakages in Backward Compatibility 28
Changes between 2.0 Rev a and 2.1 29
      Section 10.3.2 "Facelet Tag Library mechanism"
      New feature: <facelets-processing> 29
      Update schema for 2.1 29
      Change Restore View Phase 29
      Section 7.6.2 "Default ViewHandler Implementation"
2.1
      Changes between 2.0 Final and 2.0 Rev a B-30
```

```
ExceptionQueuedEvent 30
        Usage of the term "page" in the JSF 2.0 spec 30
Front Matter 31
Chapter 2 31
        Section 2.2.1 "Restore View" 31
        Section 2.5.2.4 "Localized Application Messages" 31
        Section 2.5.7 "JSR 303 Bean Validation" 31
        Section 2.5.7 "JSR 303 Bean Validation" needs to reference "Bean Validation Integration" section
        Section 2.6.1.3 "Resource Identifiers" 31
Chapter 3 31
        Clarify meaning of "javax.faces.bean" in Section 3.5.6.1 "Bean Validator Activation" 31
        Need to be consistent between Section 3.4.3.4 "Declarative Listener Registration" of the JSF 2.0 Spec
                   and the VDLDoc for f:event 32
        Typo in Section 3.4.3.4 "Declarative Listener Registration" of the JSF 2.0 Spec regarding
                   "beforeRender" 32
        Section 3.5.3 "Validation Registration", Section 3.6.1.1 "What does it mean to be a JSF User
                   Interface component?" 32
        Section 3.6.2.1 "Composite Component Metadata" 32
Chapter 4 32
        Section 4.1.19.4 "Events" 32
        Chapter 7 33
        Section 7.4.1 "Overview" 33
        Section 7.4.2 "Default NavigationHandler Algorithm"
        Section 7.6.2 "Default ViewHandler Implementation"
Chapter 9 33
        Section 9.4.1 "<f:actionListener>" of Spec PDF -- Missing "for" attribute of f:actionListener in Spec
                   PDF 33
        Section 9.4.1 "<f:actionListener>" and Section 9.4.19 "<f:valueChangeListener>" 33
Chapter 10 33
        Section 10.3.1 "General Requirements" 34
        Section 10.3.2 "Facelet Tag Library mechanism" 34
        VDLDocs and PDL documentation 34
        Possible error in section Section 10.4.1.1 "<f:ajax>" of the JSF 2.0 Spec regarding f:ajax and
                   h:panelGrid 34
        Redundant mentioning of Facelets in Section 10.4.1.4 "<f:validateBean>" of the JSF 2.0 Spec 35
```

Global changes 30

	Availability of f:validateBean and f:validateRequired in JSP 35
	Chapter 13 35
	Redundancy in Section 13.4.2 "Partial View Processing" of the JSF 2.0 Spec 35
	"Execute portions" of the JSF request processing lifecycle in the JSF 2.0 Spec 35
	Chapter 14 35
	Section 14.2 "Initiating an Ajax Request" Typo in table 14.2.2 of the JSF 2.0 Spec 35
	Section 14.4.1 "Request/Response Event Handling" Table 14.4.1 36
	Appendix A Metadata 36
	Section 1.2.1 "Deprecated DTD for Facelet Taglibraries Used by Versions of Facelets Prior to JSF 2.0" 36
	VDLDoc changes 36
	Typo in f:selectItems VDLDocs 36
	Need clarification on execute attribute of f:ajax 36
	Spelling error in VDLDocs for f:ajax 36
	Need clarification on required attribute in VDLDocs for tags that got a new "for" attribute in JSF 2.0 37
	Uppercase typo in VDLDocs for f:event 37
	Need to change "JSP" to "Facelets" in "Body Content" of VDLDocs 37
	Need clarification in VDLDocs for f:metadata 37
	Missing description in VDLDocs for name attribute of f:viewParam 37
	VLDDocs on "for" attribute of f:viewParam claim it can be used in a CC 37
	Miscellaneous VDLDoc items 38
	Should TLDDocs now be VDLDocs? 38
	Typo in VDLDocs for f:event. 38
	Accepted Changes from JCP Change Log for JSF 2.0 Rev a 38
2.2	Changes between 1.2 Final and 2.0 Final B-45
	Section 2.1 "Request Processing Lifecycle Scenarios" 45
	Section 2.2 "Standard Request Processing Lifecycle Phases" 45
	Section 2.2.1 "Restore View" 46
	Section 2.2.2 "Apply Request Values" 46
	Section 2.2.2.1 "Apply Request Values Partial Processing" 46
	Section 2.2.3 "Process Validations" 46
	Section 2.2.3.1 "Partial Validations Partial Processing" 46
	Section 2.2.4 "Update Model Values" 46
	Section 2.2.4.1 "Update Model Values Partial Processing" 46
	Section 2.2.6 "Render Response" 46

```
Section 2.5.2.4 "Localized Application Messages" 47
Section 2.5.4 "Resource Handling" 47
Section 2.5.5 "View Parameters" 47
Section 2.5.6 "Bookmarkability" 47
Section 2.5.7 "JSR 303 Bean Validation" 47
Section 2.5.8 "Ajax" 47
Section 2.5.9 "Component Behaviors" 47
New Section 2.6 "Resource Handling" 47
New Section 2.6.2 "Rendering Resources" 47
New Section 2.6.2.1 "Relocatable Resources" 48
New Section 2.6.2.2 "Resource Rendering Using Annotations" 48
Section 3.1.8 "Component Tree Navigation" 48
Section 3.1.10 "Managing Component Behavior" 48
Section 3.1.11 "Generic Attributes" 48
Section 3.1.11.1 "Special Attributes" 48
Section 3.1.13 "Component Specialization Methods" 48
Section 3.1.14 "Lifecycle Management Methods" 48
Section 3.1.15 "Utility Methods" 48
Section 3.2.6.1 "Properties" 49
Section 3.2.7.2 "Methods" 49
Section 3.2.8 "SystemEventListenerHolder" 49
Section 3.3.2 "Converter" 49
Section 3.4.1 "Overview" 49
Section 3.4.2.6 "Event Broadcasting"
Section 3.4.3.1 "Event Classes" 49
Section 3.4.3.4 "Declarative Listener Registration" 49
Section 3.4.3.5 "Listener Registration By Annotation" 49
Section 3.5.2 "Validator Classes" 50
Section 3.5.2 "Validator Classes"
Section 3.5.2 "Validator Classes" 50
Section 3.5.3 "Validation Registration" 50
Section 3.5.5 "Standard Validator Implementations" 50
Section 3.5.6 "Bean Validation Integration" 50
Section 3.7 "Component Behavior Model" 50
```

Section 4.1.19.2 "Properties" 50

```
Section 4.1.19.3 "Methods" 50
Section 4.1.19.4 "Events" 50
Section 4.1.19.5 "Partial Processing"
Section 4.2.1.2 "Methods" 51
Section 3.6 "Composite User Interface Components" 51
Section 5.2.1 "MethodExpression Syntax and Semantics" 51
Section 5.4.2 "Managed Bean Lifecycle Annotations" 51
Section 5.6.1.1 "Faces Implicit Object ELResolver For JSP" and Section 5.6.2.1 "Implicit Object ELResolver
        for Facelets and Programmatic Access" 51
Section 5.6.1.2 "ManagedBean ELResolver" 51
Section 5.6.2.1 "Implicit Object ELResolver for Facelets and Programmatic Access" 51
Section 5.6.2.5 "Resource ELResolver" 52
This section specifies the behavior of the Resource EL Resolver 52
Section 5.6.2.2 "Composite Component Attributes ELResolver"
Section 5.6.2.9 "ScopedAttribute ELResolver" 52
Section 6.1.2 "Attributes" 52
Section 6.1.8 "ResponseStream and ResponseWriter" 52
Section 6.1.10 "Partial Processing Methods" 52
Section 6.1.11 "Partial View Context" 52
Section 6.1.12 "Access To The Current FacesContext Instance" 52
Section 6.1.13 "CurrentPhaseId" 52
Section 6.2 "ExceptionHandler" 52
Section 6.7 "ExceptionHandlerFactory" 53
Section 6.8 "ExternalContextFactory" 53
Section 7.1.9 "ProjectStage Property" 53
Section 7.1.14 "System Event Methods"
Section 7.4.2 "Default NavigationHandler Algorithm"
Section 7.6.1 "Overview" 53
Section 7.6.2 "Default ViewHandler Implementation"
Section 7.7 "ViewDeclarationLanguage" 53
Section 8.1 "RenderKit" 54
Section 8.2 "Renderer" 54
Section 8.3 "ClientBehaviorRenderer" 54
Section 9.4.3 "<f:convertDateTime>" 54
Section 9.4.4 "<f:convertNumber>" 54
```

Specify the viewMap property on UIViewRoot. 50

```
Section 9.4.14 "<f:validateDoubleRange>" 54
Section 9.4.16 "<f:validateRegex>" 54
Section 9.4.17 "<f:validateLongRange>" 54
Section 9.4.21 "<f:view>" 54
Section "Facelets and its use in Web Applications" 54
Section 10.4.1.1 "<f:ajax>" 55
Section "Override default Ajax action." button1" is associated with the Ajax "execute='cancel'" action:"
Section 10.4.1.5 "<f:validateRequired>" 55
Section 11.1.3 "Application Configuration Parameters"
Section 11.4.2 "Application Startup Behavior" 55
Section 11.4.6 "Configuration Impact on JSF Runtime"
Section 11.4.7 "Delegating Implementation Support" 56
Section 11.4.8 "Ordering of Artifacts" 56
Section 11.5 "Annotations that correspond to and may take the place of entries in the Application
        Configuration Resources" 56
Section 12.2 "PhaseEvent" 56
Chapter 13 "Ajax Integration 56
Section 13.1 "JavaScript Resource" 56
Section 13.1.1 "JavaScript Resource Loading" 56
Section 13.1.1.1 "The Annotation Approach" 56
Section 13.1.1.2 "The Resource API Approach" 56
Section 13.1.1.3 "The Page D eclaration Language Approach" 57
Section 13.2 "JavaScript Namespacing" 57
Section 13.3 "Ajax Interaction" 57
Section 13.3.1 "Sending an Ajax Request" 57
Section 13.3.2 "Ajax Request Queueing" 57
Section 13.3.3 "Request Callback Function" 57
Section 13.3.4 "Receiving The Ajax Response" 57
Section 13.3.5 "Monitoring Events On The Client" 57
Section 13.3.5.1 "Monitoring Events For An Ajax Request" 57
Section 13.3.5.2 "Monitoring Events For All Ajax Requests"
Section 13.3.5.3 "Sending Events" 58
Section 13.3.6 "Handling Errors On the Client" 58
Section 13.3.6.1 "Handling Errors For An Ajax Request"
Section 13.3.6.2 "Handling Errors For All Ajax Requests"
```

```
Section 13.3.7 "Handling Errors On The Server" 58
Section 13.4 "Partial View Traversal" 58
Section 13.4.1 "Partial Traversal Strategy" 58
Section 13.4.2 "Partial View Processing" 59
Section 13.4.3 "Partial View Rendering" 59
Section 13.4.4 "Sending The Response to The Client" 59
Section 13.4.4.1 "Writing The Partial Response" 59
Chapter 14 "JavaScript API 59
Section 14.1 "Collecting and Encoding View State" 59
Section 14.1.1 "Use Case" 59
Section 14.2 "Initiating an Ajax Request" 59
Section 14.2.1 "Usage" 59
Section 14.2.3 "Default Values" 59
Section 14.2.4 "Request Sending Specifics" 60
Section 14.2.5 "Use Case" 60
Section 14.5 "Determining An Application's Project Stage" 60
Section 14.4 "Registering Callback Functions" 60
Section 14.4.1 "Request/Response Event Handling" 60
Section 14.4.1.1 "Use Case" 60
Section 14.4.2 "Error Handling" 60
Section 14.4.2.1 "Use Case" 60
Section 14.5 "Determining An Application's Project Stage" 60
Section 14.5.1 "Use Case" 60
Section 14.6 "Script Chaining" 61
Javadoc XML Schema section 61
Section 1.3 "XML Schema Definition for Composite Components" 61
Standard HTML RenderKit specification 61
        component-family: javax.faces.Graphic renderer-type: javax.faces.Image 61
        component-family: javax.faces.Output renderer-type: javax.faces.Body 61
        component-family: javax.faces.Output renderer-type: javax.faces.Head 61
        component-family: javax.faces.Output renderer-type: javax.faces.resource.Script 61
        component-family: javax.faces.Output renderer-type: javax.faces.resource.Stylesheet 61
General Changes 61
Changes Between 1.1 and 1.2 \, B-62
```

Section 13.3.6.3 "Signaling Errors" 58

```
Unified Expression Language (EL) 62
                  Guide to Deprecated Methods Relating to the Unified EL and their Corresponding
                  Replacements B-62
        Guide to Deprecated Methods Relating to State Management and their Corresponding
                  Replacements 65
        JavaServer Faces 1.2 Backwards Compatibility 65
        Breakages in Backwards Compatability 66
General changes 66
        Preface
                  69
        Section 2.2.1 "Restore View" 69
Section 2.2.6 "Render Response" 69
        Section 2.4.2.1 "Create A New View" 69
        Section 2.5.2.4 "Localized Application Messages" 70
        Section 3.1.11 "Generic Attributes" 70
        Section 3.1.13 "Component Specialization Methods" 70
        Add new method, encodeAll(), which is now the preferred method for developers to call to render a
                  child or facet(). 70
        Section 4.1.4 "UIForm" 70
        UIData Section 4.1.3.2 "Properties" 70
        UIInput Section 4.1.6 "UIInput" 70
        UIInput Section 4.1.6.3 "Methods" 70
        Section 4.1.19 "UIViewRoot" 70
        Section 5.1.2 and 5.1.3 "ValueExpression Syntax" and "ValueExpression Semantics" 70
        Section 5.2.1 "MethodExpression Syntax and Semantics" 70
        Section 5.4 "Managed Bean Annotations" 71
        Section 5.5.3 "ExpressionFactory" 71
        Section 5.6.1.4 "ResourceBundle ELResolver for JSP Pages" 71
        Section 7.6.1 "Overview" ViewHandler 71
        Section 7.6.2 "Default ViewHandler Implementation" 71
        State Saving Section 7.8.1 "Overview" 71
        Section 7.8.2 "State Saving Alternatives and Implications" 71
        Section 8.4 "ResponseStateManager" 72
```

Section 9.2.8 "Interoperability with JSP Template Text and Other Tag Libraries" 72

Section "Integration with JSP" 72

Section 9.1 "UIComponent Custom Actions" 72

Section 9.3.1.2 "Faces 1.0 and 1.1 Taglib migration story" 72

Section 9.4 "JSF Core Tag Library" 72

Section 9.4.2 "<f:attribute>" 72

Section 9.4.12 "<f:setPropertyActionListener>" 73

Section 9.4.21 "<f:view>" 73

Section 9.5 "Standard HTML RenderKit Tag Library" 73

Section 11.2.6.2 "FacesServlet" 73

Section 11.3 "Deprecated APIs in the webapp package" 73

Section 11.4.2 "Application Startup Behavior" 73

## **Preface**

This is the JavaServer Faces 2.3 (JSF 2.3) specification, developed by the JSR-372 expert group under the Java Community Process (see <a href="http://www.jcp.org">http://www.jcp.org</a> for more information about the JCP).

# Changes between 2.2 and 2.3

See Section 5.9.1 "JSF Objects Valid for @Inject Injection"

This section gives the reader a survey of the changes between this version of the specification and the previous version, using the categories from the issue tracker at < http://jsf-spec.java.net/issues/>.

# Big Ticket Features

```
WebSocket Integration
Issue ID 1396
See the VDLDocs for <f:websocket /> and Section 10.4.1.7 "<f:websocket>".
Multi-field Validation
Issue ID 1
See the VDLDocs for <f:validateWholeBean />.
Java Time Support
Issue ID 1370
See the VDLDocs for <f:convertDateTime />.
Use CDI for evaluation of JSF specific EL implicit Objects
Issue ID 1311, 1322, 1325, 1327, 1328, 1334, 1332, 1331, 1328, 1384, 1385, 1383, 1386 - 1394
See Section 5.9.2 "EL Resolution"
Issue ID 1417
Deprecate javax.faces.bean.
Support @Inject on JSF specific artifacts
Issue ID 1316,527,1309,1323,1283,1353,1335,1333,1323,1349,1351,1350,1345
```

UIData and <ui:repeat> supports Map and Iterable

Issue ID 1102

ui:repeat condition check.

Issue ID 1418

CDI Replacement for @ManagedProperty. See javadocs for javax.faces.annotation.ManagedProperty.

Issue ID 1103, 1364

See the Javadoc for javax.faces.component.UIData, and javax.faces.model.IterableDataModel.

DataModel implementations can be registered

Issue ID 1078

See the javadoc for annotation javax.faces.model.FacesDataModel.

Issue ID 1412

See the javadoc for annotation javax.faces.partialViewContext.getEvalScripts().

Issue ID 613

Ajax Method Invocation. See vdldoc for <h:commandScript>.

Issue ID 1238

Enhanced component search facility. See the javadoc for package javax.faces.component.search.

# Other Features, by Functional Area

### Components/Renderers

### Larger Changes

Issue ID 217

styleClass attribute added to h:column

Issue ID 329

Add "group" attribute to <h:selectOneRadio>.

Issue ID 1423,1404

ResourceHandler.markResourceRendered(), and isResourceRendered(), UIViewRoot.getComponentResources() enable the discovery of dynamically added resources, even within Ajax requests.

Issue ID 1404

Add API to check if a resource has already been rendered. See Javadoc for javax.faces.application.ResourceHandler.markResourceRendered() and isResourceRendered().

Issue ID 1436

In Section 2.2.6 "Render Response", specify how Server Push is utilized.

### Smaller Changes

Issue ID 1422

UISelectMany detects converter based on first item.

Issue ID 1007

Explicit support for dynamic component manipulation

Issue ID 819

Add "disabled" attribute for h:button

Issue ID 1300

UIViewRoot.getViewMap() and publishEvent().

Issue ID 1229

Document UIData.setRowStatePreserved() in VDLDoc and RenderKit Doc.

Issue ID 1135

Add PostRenderViewEvent.

Issue ID 1258

Clarify text escaping for <h:outputText> or equivalent EL expressions.

Issue ID 807

Pass FacesContext to system event listeners.

Issue ID 1113

Remove onselect attribute from SELECT components.

Issue ID 1433

Add a context-param to enable forcing validation to happen even when there is no parameter corresponding to the current component.

### Lifecycle

### Larger Changes

Issue ID 790

javax.faces.ViewState and ajax with cross form submit.

### Smaller Changes

Issue ID 473

FacesEvent.getFacesContext().

Issue ID 1241

faces-config supports client-window-factory.

Issue ID 1346

Simplify decoration of FaceletCacheFactory.

Issue ID 1361

Correct oversight regarding re-entrancy of flow scoped beans.

Issue ID 821

Implement ExternalContext.getRealPath() on startup and shutdown.

Issue ID 1401

Explicitly prohibit using NavigationHandler from within ExceptionHandler invoked during RENDER RESPONSE.

Issue ID 1306

 ${\tt @FlowScoped} \ should \ be \ {\tt @NormalScope} \ ({\tt passivating=true}) \ .$ 

Issue ID 1382

Generify return from ExternalContext.getInitParameterMap().

Issue ID 1329

@NotNull and <f:viewParam>.

Issue ID 1403

Allow entry into flow via <f:viewAction>.

Issue ID 1216

Improve consistency in handling PhaseListener instances registered on UIViewRoot components.

Issue ID 1435

Add ResourceHandler.getViewResources() method.

### **Platform Integration**

Issue ID 1379

ExternalContext.getResponseCharacterEncoding() and Portlet 3.0.

### Facelets/VDL

### Larger Changes

Issue ID 1424

Add tag <f:importConstants>, see VDLDoc for that tag.

### Smaller Changes

Issue ID 1362

Revisit some cardinality rules regarding <tag> and <component> elements.

Issue ID 936

# Spec Clarifications

Issue ID 1254

Loosen language regarding the contracts attribute on <f:view>.

Issue ID 1338

Clarify pseudocode for resource libraries.

Issue ID 1279

Specify UIInput.isEmpty()

Issue ID 1242

Remove mentione of OpenAjax hub.

Issue ID 1215

Additional warning on DelegatingMetaTagHandler.getTagHandlerDelegate.

Issue ID 1131

"name" attribute not required.

Issue ID 1270

TagDecorator spec namespace modifications.

Issue ID 1401

Advisory text for ExceptionHandler.

Issue ID 1402

Explicitly declare that flow eagerness not supported.

Issue ID 677

Document automatic UIPanel behavior for f:facet.

Issue ID 1095

Description for "rendered" attribute for repeat and fragment.

Issue ID 1066

Application.getNavigationHandler() and application element.

Issue ID 803

VisitHint.EXECUTE LIFECYCLE clarifications.

Issue ID 1217

EnumConverter.getAsString() clarifications.

Issue ID 1356

UIInput.processValidators() clarifications.

Issue ID 1424

Public constants for source, behavior, and partial event. See the Javadocs for javax.faces.component.behavior.ClientBehaviorContext, and javax.faces.conetxt.PartialViewContext.

Issue ID 1428

API constants for jsf.js and javax.faces in JavaScript.

Issue ID 1260

Support for exact mapping of FacesServlet. See Section 7.6.2.1 "ViewHandler Methods that Derive Information From the Incoming Request" and Section 7.6.2.3 "ViewHandler Methods Relating to Navigation".

Issue ID 1250

Fix entries in table Section TABLE 5-3 "JSF Artifacts Eligible for Injection".

#### Resources

Larger Changes

Smaller Changes

Expression Language.

### Configuration and Bootstrapping

#### Miscellaneous

Issue ID 1225

Clarify requirements to support BCP-47 regarding localization. See Section 2.5.2.1 "Determining the active Locale"

Issue ID 1429

Add constructor to make wrapping easier.

Issue ID 1430

Leverage Java SE 8 repeatable annotations where appropriate.

# Backward Compatibility with Previous Versions

JSF 2.3 is fully backward compatible with previous releases of JSF, unless any of the following context-parameter values are specified. See Section 11.1.3 "Application Configuration Parameters" for details.

javax.faces.ALWAYS PERFORM VALIDATION WHEN REQUIRED IS TRUE

javax.faces.DISABLE FACESSERVLET TO XHTML

javax.faces.VIEWROOT\_PHASE\_LISTENER\_QUEUES\_EXCEPTIONS.

JSF 2.3 is fully backward compatible with previous releases of JSF unless a CDI managed bean is included in the application with the annotation @javax.faces.annotation.FacesConfig. See the javadocs for that annotation for details.

# Breakages in Backward Compatibility

# Related Technologies

### Other Java<sup>TM</sup> Platform Specifications

JSF is based on the following Java API specifications:

- JavaServer Pages<sup>TM</sup> Specification, version 2.2 (JSP<sup>TM</sup>), including Expression Language 2.2 <a href="http://jcp.org/aboutJava/communityprocess/mrel/jsr245/">http://jcp.org/aboutJava/communityprocess/mrel/jsr245/</a>>
- Expression Language 3.0 <a href="http://jcp.org/en/jsr/detail?id=341">http://jcp.org/en/jsr/detail?id=341</a> (optional)
- <sup>2</sup> Java<sup>™</sup> Servlet Specification, version 4.0 (Servlet) <a href="http://jcp.org/en/jsr/detail?id=369">http://jcp.org/en/jsr/detail?id=369</a>
- <sup>2</sup> Java<sup>TM</sup> Platform, Enterprise Edition, version 8.0 <a href="http://jcp.org/en/jsr/detail?id=366">http://jcp.org/en/jsr/detail?id=366</a>
- ? Contexts and Dependency Injection for Java 2.0 <a href="http://jcp.org/en/jsr/detail?id=365">http://jcp.org/en/jsr/detail?id=365</a>
- <sup>2</sup> Java<sup>TM</sup> Platform, Standard Edition, version 8.0 <a href="http://jcp.org/en/jsr/detail?id=337">http://jcp.org/en/jsr/detail?id=337</a>
- JavaBeans<sup>TM</sup> Specification, version 1.0.1 <a href="http://www.oracle.com/technetwork/java/javase/documentation/spec-136004.html">http://www.oracle.com/technetwork/java/javase/documentation/spec-136004.html</a>
- JavaServer Pages<sup>TM</sup> Standard Tag Library, version 1.2 (JSTL) <a href="http://jcp.org/en/jsr/detail?id=52">http://jcp.org/en/jsr/detail?id=52</a>
- <sup>?</sup> Java<sup>TM</sup> API for WebSocket, version 1.1 <a href="https://www.jcp.org/en/jsr/detail?id=356">https://www.jcp.org/en/jsr/detail?id=356</a>
- <sup>?</sup> Java<sup>TM</sup> API for JSON-Processing, version 1.1 <a href="https://www.jcp.org/en/jsr/detail?id=353">https://www.jcp.org/en/jsr/detail?id=353</a>

Therefore, a JSF container must support all of the above specifications. This requirement allows faces applications to be portable across a variety of JSF implementations.

In addition, JSF is designed to work synergistically with other web-related Java APIs, including:

- Portlet Specification, 1.0 JSR-168 <a href="http://jcp.org/en/jsr/detail?id=168">http://jcp.org/en/jsr/detail?id=168</a>
- Portlet Specification, 2.0 JSR-286 <a href="http://jcp.org/en/jsr/detail?id=286">http://jcp.org/en/jsr/detail?id=286</a>
- Portlet Specification, 3.0 JSR-286 <a href="http://jcp.org/en/jsr/detail?id=362">http://jcp.org/en/jsr/detail?id=362</a>
- JSF Portlet Bridge Specification, JSR-301 <a href="http://jcp.org/en/jsr/detail?id=301">http://jcp.org/en/jsr/detail?id=301</a>

## Related Documents and Specifications

The following documents and specifications of the World Wide Web Consortium will be of interest to JSF implementors, as well as developers of applications and components based on JavaServer Faces.

- ? Hypertext Markup Language (HTML), version 4.01 <a href="http://www.w3.org/TR/html4/">http://www.w3.org/TR/html4/</a>
- 2 Extensible HyperText Markup Language (XHTML), version 1.0 <a href="http://www.w3.org/TR/xhtml1">http://www.w3.org/TR/xhtml1</a>
- 2 Extensible Markup Language (XML), version 1.0 (Second Edition) <a href="http://www.w3.org/TR/REC-xml">http://www.w3.org/TR/REC-xml</a>

The class and method Javadoc documentation for the classes and interfaces in javax.faces (and its subpackages) are incorporated by reference as requirements of this Specification.

The JSP and Facelet tag library for the HTML\_BASIC standard RenderKit is specified in the VDLDocs and incorporated by reference in this Specification.

# Terminology

The key words MUST, MUST NOT, REQUIRED, SHALL, SHALL NOT, SHOULD, SHOULD NOT, RECOMMENDED, MAY, and OPTIONAL in this document are to be interpreted as described in

<sup>2</sup> Key words for use in RFCs to Indicate Requirement Levels (RFC 2119) <a href="http://www.rfc-editor.org/rfc/rfc2119.txt">http://www.rfc-editor.org/rfc/rfc2119.txt</a>

# Providing Feedback

We welcome any and all feedback about this specification. Please email your comments to <users@javaserverfaces-spec-public.java.net>.

Please note that, due to the volume of feedback that we receive, you will not normally receive a reply from an engineer. However, each and every comment is read, evaluated, and archived by the specification team.

# Acknowledgements

The JavaServer Faces Specification (version 2.3) is the result of the diligent efforts of the JSR-372 Expert Group, working under the auspices of the Java Community Process. The Expert Group is

- ? Frank Caputo
- ? Cagatay Civici
- ? Ken Fyten
- ? Neil Griffin
- ? Josh Juneau
- Prian Leatham
- Kito Mann
- ? Michael Müller
- ? Paul Nicolucci
- ? Bauke Scholtz
- ? Arjan Tijms
- 2 Leonardo Uribe

The editors would like to recognize the following individuals who have contributed to the success of JavaServer Faces over the years.

Dan Allen	Thomas Andraschko
Thomas Asel	Jennifer Ball
Lincoln Baxter III	Hans Bergsten
Shawn Bayern	Joseph Berkovitz
Dennis Byrne	Pete Carapetyan
Ryan DeLaplante	Keith Donald
Jim Driscoll	Hanspeter Duennenberger
Ken Finnigan	Amy Fowler
Mike Freedman	David Geary
Manfred Geiler	Ted Goddard
Juan Gonzalez	Jeremy Grelle
Rick Hightower	Jacob Hookom
Justyna Horwat	Alexander Jesse

Max Katz	Roger Keays
Gavin King	Roger Kitain
Eric Lazarus	Jason Lee
Felipe Leme	Cody Lerum
Alberto Lemos	Ryan Lubke
Barbara Louis	Martin Marinschek
Kumar Mettu	Craig McClanahan
Pete Muir	Bernd Müller
Michael Müller	Hans Muller
Brendan Murray	Michael Nash
Imre Osswald	Joe Ottinger
Ken Paulsen	Dhiru Pandey
Raj Premkumar	Werner Punz
Matt Raible	Hazem Saleh
Andy Schwartz	Yara Senger
Stan Silvert	Vernon Singleton
Bernhard Slominski	Alexander Smirnov
Thomas Spiegel	Kyle Stiemann
James Strachan	Jayashri Visvanathan
Ana von Klopp	Matthias Wessendorf
Adam Winer	Mike Youngstrom
John Zukowski	

# Overview

JavaServer Faces (JSF) is a *user interface* (UI) framework for Java web applications. It is designed to significantly ease the burden of writing and maintaining applications that run on a Java application server and render their UIs back to a target client. JSF provides ease-of-use in the following ways:

- ? Makes it easy to construct a UI from a set of reusable UI components
- ? Simplifies migration of application data to and from the UI
- ? Helps manage UI state across server requests
- Provides a simple model for wiring client-generated events to server-side application code
- 2 Allows custom UI components to be easily built and re-used

Most importantly, JSF establishes standards which are designed to be leveraged by tools to provide a developer experience which is accessible to a wide variety of developer types, ranging from corporate developers to systems programmers. A "corporate developer" is characterized as an individual who is proficient in writing procedural code and business logic, but is not necessarily skilled in object-oriented programming. A "systems programmer" understands object-oriented fundamentals, including abstraction and designing for re-use. A corporate developer typically relies on tools for development, while a system programmer may define his or her tool as a text editor for writing code.

Therefore, JSF is designed to be tooled, but also exposes the framework and programming model as APIs so that it can be used outside of tools, as is sometimes required by systems programmers.

# 1.1 Solving Practical Problems of the Web

JSF's core architecture is designed to be independent of specific protocols and markup. However it is also aimed directly at solving many of the common problems encountered when writing applications for HTML clients that communicate via HTTP to a Java application server that supports servlets and JavaServer Pages (JSP) based applications. These applications are typically form-based, and are comprised of one or more HTML pages with which the user interacts to complete a task or set of tasks. JSF tackles the following challenges associated with these applications:

- ? Managing UI component state across requests
- Supporting encapsulation of the differences in markup across different browsers and clients
- 2 Supporting form processing (multi-page, more than one per page, and so on)
- Providing a strongly typed event model that allows the application to write server-side handlers (independent of HTTP) for client generated events
- <sup>2</sup> Validating request data and providing appropriate error reporting
- Enabling type conversion when migrating markup values (Strings) to and from application data objects (which are often not Strings)
- ? Handling error and exceptions, and reporting errors in human-readable form back to the application user
- <sup>7</sup> Handling page-to-page navigation in response to UI events and model interactions.

# 1.2 Specification Audience

The JavaServer Faces Specification, and the technology that it defines, is addressed to several audiences that will use this information in different ways. The following sections describe these audiences, the roles that they play with respect to JSF, and how they will use the information contained in this document. As is the case with many technologies, the same person may play more than one of these roles in a particular development scenario; however, it is still useful to understand the individual viewpoints separately.

# 1.2.1 Page Authors

A page author is primarily responsible for creating the user interface of a web application. He or she must be familiar with the markup and scripting languages (such as HTML and JavaScript) that are understood by the target client devices, as well as the rendering technology (such as JavaServer Pages) used to create dynamic content. Page authors are often focused on graphical design and human factors engineering, and are generally not familiar with programming languages such as Java or Visual Basic (although many page authors will have a basic understanding of client side scripting languages such as JavaScript).

Page authors will generally assemble the content of the pages being created from libraries of prebuilt user interface components that are provided by component writers, tool providers, and JSF implementors. The components themselves will be represented as configurable objects that utilize the dynamic markup capabilities of the underlying rendering technology. When JavaServer Pages are in use, for example, components will be represented as JSP custom actions, which will support configuring the attributes of those components as custom action attributes in the JSP page. In addition, the pages produced by a page author will be used by the JSF framework to create component tree hierarchies, called "views", that represent the components on those pages.

Page authors will generally utilize development tools, such as HTML editors, that allow them to deal directly with the visual representation of the page being created. However, it is still feasible for a page author that is familiar with the underlying rendering technology to construct pages "by hand" using a text editor.

# 1.2.2 Component Writers

Component writers are responsible for creating libraries of reusable user interface objects. Such components support the following functionality:

- ? Convert the internal representation of the component's properties and attributes into the appropriate markup language for pages being rendered (encoding).
- <sup>?</sup> Convert the properties of an incoming request—parameters, headers, and cookies—into the corresponding properties and attributes of the component (decoding)
- <sup>7</sup> Utilize request-time events to initiate visual changes in one or more components, followed by redisplay of the current page.
- Support validation checks on the syntax and semantics of the representation of this component on an incoming request, as well as conversion into the internal form that is appropriate for this component.
- ? Saving and restoring component state across requests

As will be discussed in Chapter 8 "Rendering Model," the encoding and decoding functionality may optionally be delegated to one or more *Render Kits*, which are responsible for customizing these operations to the precise requirements of the client that is initiating a particular request (for example, adapting to the differences between JavaScript handling in different browsers, or variations in the WML markup supported by different wireless clients).

The component writer role is sometimes separate from other JSF roles, but is often combined. For example, reusable components, component libraries, and render kits might be created by:

? A page author creating a custom "widget" for use on a particular page

- An application developer providing components that correspond to specific data objects in the application's business domain
- A specialized team within a larger development group responsible for creating standardized components for reuse across applications
- Third party library and framework providers creating component libraries that are portable across JSF implementations
- Tool providers whose tools can leverage the specific capabilities of those libraries in development of JSF-based applications
- JSF implementors who provide implementation-specific component libraries as part of their JSF product suite

Within JSF, user interface components are represented as Java classes that follow the design patterns outlined in the JavaBeans Specification. Therefore, new and existing tools that facilitate JavaBean development can be leveraged to create new JSF components. In addition, the fundamental component APIs are simple enough for developers with basic Java programming skills to program by hand.

# 1.2.3 Application Developers

Application Developers are responsible for providing the server-side functionality of a web application that is not directly related to the user interface. This encompasses the following general areas of responsibility:

- Define mechanisms for persistent storage of the information required by JSF-based web applications (such as creating schemas in a relational database management system)
- <sup>7</sup> Create a Java object representation of the persistent information, such as Entity Enterprise JavaBeans (Entity EJBs), and call the corresponding beans as necessary to perform persistence of the application's data.
- <sup>7</sup> Encapsulate the application's functionality, or business logic, in Java objects that are reusable in web and non-web applications, such as Session EJBs.
- 2 Expose the data representation and functional logic objects for use via JSF, as would be done for any servlet- or JSP-based application.

Only the latter responsibility is directly related to JavaServer Faces APIs. In particular, the following steps are required to fulfill this responsibility:

- Expose the underlying data required by the user interface layer as objects that are accessible from the web tier (such as via request or session attributes in the Servlet API), via *value reference expressions*, as described in Chapter 4 "Standard User Interface Components."
- Provide application-level event handlers for the events that are enqueued by JSF components during the request processing lifecycle, as described in Section 2.2.5 "Invoke Application".

Application modules interact with JSF through standard APIs, and can therefore be created using new and existing tools that facilitate general Java development. In addition, application modules can be written (either by hand, or by being generated) in conformance to an application framework created by a tool provider.

### 1.2.4 Tool Providers

Tool providers, as their name implies, are responsible for creating tools that assist in the development of JSF-based applications, rather than creating such applications directly. JSF APIs support the creation of a rich variety of development tools, which can create applications that are portable across multiple JSF implementations. Examples of possible tools include:

- 7 GUI-oriented page development tools that assist page authors in creating the user interface for a web application
- 7 IDEs that facilitate the creation of components (either for a particular page, or for a reusable component library)
- Page generators that work from a high level description of the desired user interface to create the corresponding page and component objects
- <sup>2</sup> IDEs that support the development of general web applications, adapted to provide specialized support (such as configuration management) for JSF
- Web application frameworks (such as MVC-based and workflow management systems) that facilitate the use of JSF components for user interface design, in conjunction with higher level navigation management and other services

<sup>7</sup> Application generators that convert high level descriptions of an entire application into the set of pages, UI components, and application modules needed to provide the required application functionality

Tool providers will generally leverage the JSF APIs for introspection of the features of component libraries and render kit frameworks, as well as the application portability implied by the use of standard APIs in the code generated for an application.

### 1.2.5 JSF Implementors

Finally, *JSF implementors* will provide runtime environments that implement all of the requirements described in this specification. Typically, a JSF implementor will be the provider of a Java 2 Platform, Enterprise Edition (J2EE) application server, although it is also possible to provide a JSF implementation that is portable across J2EE servers.

Advanced features of the JSF APIs allow JSF implementors, as well as application developers, to customize and extend the basic functionality of JSF in a portable way. These features provide a rich environment for server vendors to compete on features and quality of service aspects of their implementations, while maximizing the portability of JSF-based applications across different JSF implementations.

# 1.3 Introduction to JSF APIs

This section briefly describes major functional subdivisions of the APIs defined by JavaServer Faces. Each subdivision is described in its own chapter, later in this specification.

# 1.3.1 package javax.faces

This package contains top level classes for the JavaServer(tm) Faces API. The most important class in the package is FactoryFinder, which is the mechanism by which users can override many of the key pieces of the implementation with their own.

Please see Section 11.2.6.1 "FactoryFinder".

### 1.3.2 package javax.faces.application

This package contains APIs that are used to link an application's business logic objects to JavaServer Faces, as well as convenient pluggable mechanisms to manage the execution of an application that is based on JavaServer Faces. The main class in this package is Application.

Please see Section 7.1 "Application".

# 1.3.3 package javax.faces.component

This package contains fundamental APIs for user interface components.

Please see Chapter 3 "User Interface Component Model.

### 1.3.4 package javax.faces.component.html

This package contains concrete base classes for each valid combination of component + renderer.

### 1.3.5 package javax.faces.context

This package contains classes and interfaces defining per-request state information. The main class in this package is FacesContext, which is the access point for all per-request information, as well as the gateway to several other helper classes.

Please see Section 6.1 "FacesContext".

# 1.3.6 package javax.faces.convert

This package contains classes and interfaces defining converters. The main class in this package is Converter.

Please see Section 3.3 "Conversion Model".

## 1.3.7 package javax.faces.el

As of version 1.2 of this specification, all classes and interfaces in this package have been deprecated in favor of the Unified Expression Language (EL) from JSP 2.1.

Please see Chapter 5 "Expression Language and Managed Bean Facility.

# 1.3.8 package javax.faces.flow and javax.faces.flow.builder

The runtime API for Faces Flows.

Please see Section 7.5 "FlowHandler".

# 1.3.9 package javax.faces.lifecycle

This package contains classes and interfaces defining lifecycle management for the JavaServer Faces implementation. The main class in this package is Lifecycle. Lifecycle is the gateway to executing the request processing lifecycle.

Please see Chapter 2 "Request Processing Lifecycle.

# 1.3.10 package javax.faces.event

This package contains interfaces describing events and event listeners, and concrete event implementation classes. All component-level events extend from FacesEvent and all component-level listeners extend from FacesListener.

Please see Section 3.4 "Event and Listener Model".

# 1.3.11 package javax.faces.render

This package contains classes and interfaces defining the rendering model. The main class in this package is RenderKit. RenderKit maintains references to a collection of Renderer instances which provide rendering capability for a specific client device type.

Please see Chapter 8 "Rendering Model.

# 1.3.12 package javax.faces.validator

Interface defining the validator model, and concrete validator implementation classes.

Please see Section 3.5 "Validation Model"

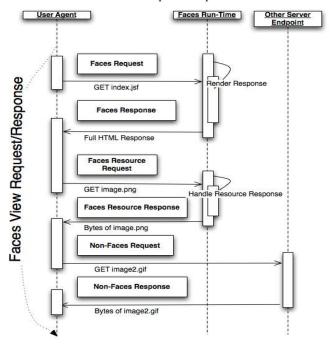
# 1.3.13 package javax.faces.webapp

Classes required for integration of JavaServer Faces into web applications, including a standard servlet, base classes for JSP custom component tags, and concrete tag implementations for core tags.

Please see Chapter 11 "Using JSF in Web Applications.

# Request Processing Lifecycle

Web user interfaces generally follow a pattern where the user-agent sends one or more requests to the server with the end goal of displaying a user-interface. In the case of Web browsers, an initial HTTP GET or POST request is made to the server, which responds with a document which the browser interprets and automatically makes subsequent requests on the user's behalf. The responses to each of these subsequent requests are usually images, JavaScript files, CSS Style Sheets, and other artifacts that fit "into" the original document. If the JSF lifecycle is involved in rendering the initial response, the entire process of initial request, the response to that request, and any subsequent requests made automatically by the user-agent, and their responses, is called a *Faces View Request/Response* for discussion. The following graphic illustrates a Faces View Request/Response.



Each Faces View Request/Response goes through a well-defined *request processing lifecycle* made up of *phases*. There are three different scenarios that must be considered, each with its own combination of phases and activities:

- ? Non-Faces Request generates Faces Response
- ? Faces Request generates Faces Response
- <sup>?</sup> Faces Request generates Non-Faces Response

Where the terms being used are defined as follows:

- ? Faces Response—A response that was created by the execution of the Render Response phase of the request processing lifecycle.
- Non-Faces Response—A response that was not created by the execution of the render response phase of the request processing lifecycle. Examples would be a servlet-generated or JSP-rendered response that does not incorporate JSF components, a response that sets an HTTP status code other than the usual 200 (such as a redirect), or a response

whose HTTP body consists entirely of the bytes of an in page resource, such as a JavaScript file, a CSS file, an image, or an applet. This last scenario is considered a special case of a Non-Faces Response and will be referred to as a *Faces Resource Response* for the remainder of this specification.

- Faces Request—A request that was sent from a previously generated Faces response. Examples would be a hyperlink or form submit from a rendered user interface component, where the request URI was crafted (by the component or renderer that created it) to identify the view to use for processing the request. Another example is a request for a resource that the user-agent was instructed to fetch an artifact such as an image, a JavaScript file, a CSS stylesheet, or an applet. This last scenario is considered a special case of a Faces Request and will be referred to as a Faces Resource Request for the remainder of this specification.
- Non-Faces Request—A request that was sent to an application component (e.g. a servlet or JSP page), rather than directed to a Faces view.

In addition, of course, your web application may receive non-Faces requests that generate non-Faces responses. Because such requests do not involve JavaServer Faces at all, their processing is outside the scope of this specification, and will not be considered further.

READER NOTE: The dynamic behavior descriptions in this Chapter make forward references to the sections that describe the individual classes and interfaces. You will probably find it useful to follow the reference and skim the definition of each new class or interface as you encounter them, then come back and finish the behavior description. Later, you can study the characteristics of each JSF API in the subsequent chapters.

# 2.1 Request Processing Lifecycle Scenarios

Each of the scenarios described above has a lifecycle that is composed of a particular set of phases, executed in a particular order. The scenarios are described individually in the following subsections.

## 2.1.1 Non-Faces Request Generates Faces Response

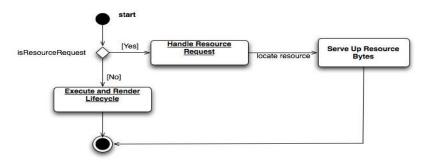
An application that is processing a non-Faces request may use JSF to render a Faces response to that request. In order to accomplish this, the application must perform the common activities that are described in the following sections:

- Acquire Faces object references, as described in Section 2.4.1 "Acquire Faces Object References", below.
- ? Create a new view, as described in Section 2.4.2 "Create And Configure A New View", below.
- ? Store the view into the FacesContext by calling the setViewRoot() method on the FacesContext.

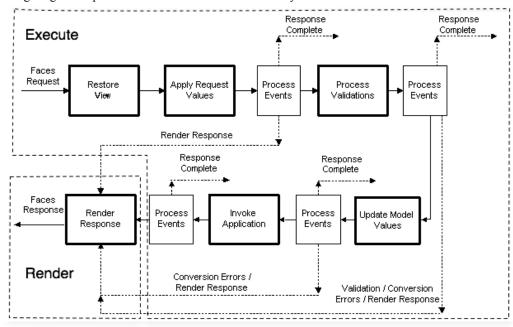
### 2.1.2 Faces Request Generates Faces Response

The most common lifecycle will be the case where a previous Faces response includes user interface controls that will submit a subsequent request to this web application, utilizing a request URI that is mapped to the JSF implementation's controller, as described in Section 11.1.2 "Servlet Mapping". Because such a request will be initially handled by the JSF

implementation, the application need not take any special steps—its event listeners, validators, and application actions will be invoked at appropriate times as the standard request processing lifecycle, described in the following diagrams, is invoked.



The "Handle Resource Request" box, and its subsequent boxes, are explained in Section 2.6 "Resource Handling". The following diagram explains the "Execute and Render Lifecycle" box.



The behavior of the individual phases of the request processing lifecycle are described in individual subsections of Section 2.2 "Standard Request Processing Lifecycle Phases". Note that, at the conclusion of several phases of the request processing lifecycle, common event processing logic (as described in Section 2.3 "Common Event Processing") is performed to broadcast any FacesEvents generated by components in the component tree to interested event listeners.

# 2.1.3 Faces Request Generates Non-Faces Response

Normally, a JSF-based application will utilize the *Render Response* phase of the request processing lifecycle to actually create the response that is sent back to the client. In some circumstances, however, this behavior might not be desirable. For example:

- ? A Faces Request needs to be redirected to a different web application resource (via a call to HttpServletResponse.sendRedirect).
- A Faces Request causes the generation of a response using some other technology (such as a servlet, or a JSP page not containing JSF components).
- A Faces Request causes the generation of a response simply by serving up the bytes of a resource, such as an image, a JavaScript file, a CSS file, or an applet

In any of these scenarios, the application will have used the standard mechanisms of the servlet or portlet API to create the response headers and content. It is then necessary to tell the JSF implementation that the response has already been created, so that the *Render Response* phase of the request processing lifecycle should be skipped. This is accomplished by calling the responseComplete() method on the FacesContext instance for the current request, prior to returning from event handlers or application actions.

# 2.2 Standard Request Processing Lifecycle Phases

The standard phases of the request processing lifecycle are described in the following subsections.

[P1-start-currentPhaseId] The default request lifecycle processing implementation must ensure that the currentPhaseId property of the FacesContext instance for this request is set with the proper PhaseId constant for the current phase as early as possible at the beginning of each phase.[P1-end]

### 2.2.1 Restore View

[P1-start-restoreView] The JSF implementation must perform the following tasks during the *Restore View* phase of the request processing lifecycle:

- ? Call initView() on the ViewHandler. This will set the character encoding properly for this request.
- ? Examine the FacesContext instance for the current request. If it already contains a UIViewRoot:
  - Set the locale on this UIViewRoot to the value returned by the getRequestLocale() method on the ExternalContext for this request.
  - Take no further action during this phase, and return. The presence of a UIViewRoot already installed in the FacesContext before the Restore View Phase implementation indicates that the phase should assume the view has already been restored by other means.
- Perive the viewId according to the following algorithm, or one semantically equivalent to it.
  - Look in the request map for a value under the key javax.servlet.include.path\_info. If found, let it be the viewId.
  - Call getRequestPathInfo() on the current ExternalContext. If this value is non-null, let this be the viewId.
  - Look in the request map for a value under the key javax.servlet.include.servlet\_path. If found, let it be the viewId.
  - If none of these steps yields a non-null viewId, throw a FacesException with an appropriate localized message.
- Determine if this request is a postback or initial request by executing the following algorithm. Find the render-kit-id for the current request by calling calculateRenderKitId() on the Application's ViewHandler. Get that RenderKit's ResponseStateManager and call its isPostback() method, passing the current FacesContext. If the current request is an attempt by the servlet container to display a servlet error page, do not interpret the request as a postback, even if it is indeed a postback.
- If the request is a postback, call <code>setProcessingEvents(false)</code> on the current <code>FacesContext</code>. Then call <code>ViewHandler.restoreView()</code>, passing the <code>FacesContext</code> instance for the current request and the view identifier, and returning a <code>UIViewRoot</code> for the restored view. If the return from <code>ViewHandler.restoreView()</code> is null, throw a <code>ViewExpiredException</code> with an appropriate error message. <code>javax.faces.application.ViewExpiredException</code> is a <code>FacesException</code> that must be thrown to signal to the application that the expected view was not returned for the view identifier. An application may choose to perform some action based on this exception.

Store the restored UIViewRoot in the FacesContext.

Call setProcessingEvents(true) on the current FacesContext.

If the request is not a postback, try to obtain the <code>ViewDeclarationLanguage</code> from the <code>ViewHandler</code>, for the current <code>viewId</code> by calling <code>ViewHandler.deriveLogicalViewId()</code> and passing the result to <code>ViewHandler.getViewDeclarationLanguage()</code>. If no such instance can be obtained, call <code>facesContext.renderResponse()</code>. Otherwise, call <code>getViewMetadata()</code> on the <code>ViewDeclarationLanguage</code> instance. If the result is non-null, call <code>createMetadataView()</code> on the <code>ViewMetadata</code> instance. Call <code>ViewMetadata.hasMetadata()</code>, passing the newly created <code>viewRoot</code>. If this method returns false, call <code>facesContext.renderResponse()</code>. If it turns out that the previous call to <code>createViewMetadata()</code> did not create a <code>UIViewRoot</code> instance, call <code>createView()</code> on the <code>ViewHandler</code>.

#### View Protection

Call ViewHandler.getProtectedViewsUnmodifiable() to determine if the view for this viewId is protected. If not, assume the requested view is not protected and take no additional view protection steps. Obtain the value of the value of the request parameter whose name is given by the value of

ResponseStateManager.NON\_POSTBACK\_VIEW\_TOKEN\_PARAM. If there is no value, throw

ProtectedViewException. If the value is present, compare it to the return from

ResponseStateManager.getCryptographicallyStrongTokenFromSession(). If the values do not match, throw ProtectedViewException. If the values do match, look for a Referer [sic] request header. If the header is present, use the protected view API to determine if any of the declared protected views match the value of the Referer header. If so, conclude that the previously visited page is also a protected view and it is therefore safe to continue. Otherwise, try to determine if the value of the Referer header corresponds to any of the views in the current web application. If not, throw a ProtectedViewException. If the Origin header is present, additionally perform the same steps as with the Referer header.

Call renderResponse() on the FacesContext.

Obtain a reference to the FlowHandler from the Application. Call its clientWindowTransition() method. This ensures that navigation that happened as a result of the renderer for the javax.faces.OutcomeTarget component-family is correctly handled with respect to flows. For example, this enables <h:button> to work correctly with flows.

Using Application.publishEvent(), publish a PostAddToViewEvent with the created UIViewRoot as the event source.

In all cases, the implementation must ensure that the restored tree is traversed and the PostRestoreStateEvent is published for every node in the tree.[P1-end]

At the end of this phase, the <code>viewRoot</code> property of the <code>FacesContext</code> instance for the current request will reflect the saved configuration of the view generated by the previous <code>Faces</code> Response, or a new view returned by <code>ViewHandler.createView()</code> for the view identifier.

# 2.2.2 Apply Request Values

The purpose of the *Apply Request Values* phase of the request processing lifecycle is to give each component the opportunity to update its current state from the information included in the current request (parameters, headers, cookies, and so on). When the information from the current request has been examined to update the component's current state, the component is said to have a "local value".

[P1-start-applyRequestDecode]During the Apply Request Values phase, the JSF implementation must call the processDecodes() method of the UIViewRoot of the component tree.[P1-end] This will normally cause the processDecodes() method of each component in the tree to be called recursively, as described in the Javadocs for the UIComponent.processDecodes() method. [P1-start-partialDecode] The processDecodes() method must determine if the current request is a "partial request" by calling

FacesContext.getCurrentInstance().getPartialViewContext().isPartialRequest().If

FacesContext.getCurrentInstance().getPartialViewContext().isPartialRequest() returns true, perform the sequence of steps as outlined in Section 2.2.2.1 "Apply Request Values Partial Processing".[P1-end] Details of the decoding process follow.

During the decoding of request values, some components perform special processing, including:

- <sup>?</sup> Components that implement ActionSource (such as UICommand), which recognize that they were activated, will queue an ActionEvent. The event will be delivered at the end of *Apply Request Values* phase if the immediate property of the component is true, or at the end of *Invoke Application* phase if it is false.
- Components that implement EditableValueHolder (such as UIInput), and whose immediate property is set to true, will cause the conversion and validation processing (including the potential to fire ValueChangeEvent events) that normally happens during *Process Validations* phase to occur during *Apply Request Values* phase instead.

As described in Section 2.3 "Common Event Processing", the processDecodes () method on the UIViewRoot component at the root of the component tree will have caused any queued events to be broadcast to interested listeners.

At the end of this phase, all EditableValueHolder components in the component tree will have been updated with new submitted values included in this request (or enough data to reproduce incorrect input will have been stored, if there were conversion errors). [P1-start-applyRequestConversion]In addition, conversion and validation will have been performed on EditableValueHolder components whose immediate property is set to true, as described in the UIInput Javadocs. Conversions and validations that failed will have caused messages to be enqueued via calls to the addMessage() method of the FacesContext instance for the current request, and the valid property on the corresponding component(s) will be set to false. [P1-end]

If any of the decode () methods that were invoked, or an event listener that processed a queued event, called responseComplete() on the FacesContext instance for the current request, clear the remaining events from the event queue and terminate lifecycle processing of the current request. [P1-start-applyRequestComplete]If any of the decode() methods that were invoked, or an event listener that processed a queued event, called renderResponse() on the FacesContext instance for the current request, clear the remaining events from the event queue and transfer control to the Render Response phase of the request processing lifecycle. Otherwise, control must proceed to the Process Validations phase.[P1-end]

### 2.2.2.1 Apply Request Values Partial Processing

[P1-start-apply-partial-processing]Call FacesContext.getPartialViewContext(). Call PartialViewContext.processPartial() passing the FacesContext, PhaseID.APPLY\_REQUEST\_VALUES as arguments. [P1-end]

### 2.2.3 Process Validations

As part of the creation of the view for this request, zero or more Validator instances may have been registered for each component. In addition, component classes themselves may implement validation logic in their validate() methods.

[P1-start-validation] During the *Process Validations* phase of the request processing lifecycle, the JSF implementation must call the processValidators() method of the UIViewRoot of the tree.[P1-end] This will normally cause the processValidators() method of each component in the tree to be called recursively, as described in the API reference for the UIComponent.processValidators() method. [P1-start-partialValidate] The processValidators() method must determine if the current request is a "partial request" by calling FacesContext.getCurrentInstance().getPartialViewContext().isPartialRequest().If FacesContext.getCurrentInstance().getPartialViewContext().isPartialRequest() returns true, perform the sequence of steps as outlined in Section 2.2.3.1 "Partial Validations Partial Processing".[P1-end] Note that EditableValueHolder components whose immediate property is set to true will have had their conversion and validation processing performed during *Apply Request Values* phase.

During the processing of validations, events may have been queued by the components and/or Validators whose validate() method was invoked. As described in Section 2.3 "Common Event Processing", the processValidators() method on the UIViewRoot component at the root of the component tree will have caused any queued events to be broadcast to interested listeners.

At the end of this phase, all conversions and configured validations will have been completed. Conversions and Validations that failed will have caused messages to be enqueued via calls to the addMessage() method of the FacesContext instance for the current request, and the valid property on the corresponding components will have been set to false.

If any of the <code>validate()</code> methods that were invoked, or an event listener that processed a queued event, called <code>responseComplete()</code> on the <code>FacesContext</code> instance for the current request, clear the remaining events from the event queue and terminate lifecycle processing of the current request. <code>[P1-start-validationValidate]</code> If any of the <code>validate()</code> methods that were invoked, or an event listener that processed a queued event, called <code>renderResponse()</code> on the <code>FacesContext</code> instance for the current request, clear the remaining events from the event queue and transfer control to the <code>Render Response()</code> phase of the request processing lifecycle. Otherwise, control must proceed to the <code>Update Model Values()</code> phase. <code>[P1-end]</code>

### 2.2.3.1 Partial Validations Partial Processing

[P1-start-val-partial-processing]Call FacesContext.getPartialViewContext(). Call PartialViewContext.processPartial() passing the FacesContext, PhaseID.PROCESS\_VALIDATIONS as arguments. [P1-end]

## 2.2.4 Update Model Values

If this phase of the request processing lifecycle is reached, it is assumed that the incoming request is syntactically and semantically valid (according to the validations that were performed), that the local value of every component in the component tree has been updated, and that it is now appropriate to update the application's model data in preparation for performing any application events that have been enqueued.

[P1-start-updateModel]During the *Update Model Values* phase, the JSF implementation must call the processUpdates() method of the UIViewRoot component of the tree.[P1-end] This will normally cause the processUpdates() method of each component in the tree to be called recursively, as described in the API reference for the UIComponent.processUpdates() method. [P1-start-partialUpdate] The processUpdates() method must determine if the current request is a "partial request" by calling FacesContext.getCurrentInstance().getPartialViewContext().isPartialRequest().If

FacesContext.getCurrentInstance().getPartialViewContext().isPartialRequest() returns true, perform the sequence of steps as outlined in Section 2.2.4.1 "Update Model Values Partial Processing". [P1-end]The actual model update for a particular component is done in the updateModel() method for that component.

During the processing of model updates, events may have been queued by the components whose updateModel() method was invoked. As described in Section 2.3 "Common Event Processing", the processUpdates() method on the UIViewRoot component at the root of the component tree will have caused any queued events to be broadcast to interested listeners.

At the end of this phase, all appropriate model data objects will have had their values updated to match the local value of the corresponding component, and the component local values will have been cleared.

If any of the updateModel () methods that were invoked, or an event listener that processed a queued event, called responseComplete() on the FacesContext instance for the current request, clear the remaining events from the event queue and terminate lifecycle processing of the current request. [P1-start-updateModelComplete]If any of the updateModel() methods that was invoked, or an event listener that processed a queued event, called renderResponse() on the FacesContext instance for the current request, clear the remaining events from the event queue and transfer control to the *Render Response* phase of the request processing lifecycle. Otherwise, control must proceed to the *Invoke Application* phase.[P1-end]

### 2.2.4.1 Update Model Values Partial Processing

[P1-start-upd-partial-processing]Call FacesContext.getPartialViewContext(). Call PartialViewContext.processPartial() passing the FacesContext, PhaseID.UPDATE MODEL VALUES as arguments. [P1-end]

# 2.2.5 Invoke Application

If this phase of the request processing lifecycle is reached, it is assumed that all model updates have been completed, and any remaining event broadcast to the application needs to be performed. [P1-start-invokeApplication] The implementation must ensure that the processApplication() method of the UIViewRoot instance is called. [P1-end] The default behavior of this method will be to broadcast any queued events that specify a phase identifier of PhaseId.INVOKE\_APPLICATION. If responseComplete() was called on the FacesContext instance for the current request, clear the remaining events from the event queue and terminate lifecycle processing of the current request. If renderResponse() was called on the FacesContext instance for the current request, clear the remaining events from the event queue.

Advanced applications (or application frameworks) may replace the default ActionListener instance by calling the setActionListener() method on the Application instance for this application. [P1-start-invokeApplicationListener]However, the JSF implementation must provide a default ActionListener instance that behaves as described in Section 7.1.1 "ActionListener Property".[P1-end]

# 2.2.6 Render Response

This phase accomplishes two things:

- 1. Causes the response to be rendered to the client
- 2. Causes the state of the response to be saved for processing on subsequent requests.

JSF supports a range of approaches that JSF implementations may utilize in creating the response text that corresponds to the contents of the response view, including:

- Deriving all of the response content directly from the results of the encoding methods (on either the components or the corresponding renderers) that are called.
- <sup>?</sup> Interleaving the results of component encoding with content that is dynamically generated by application programming logic.
- Interleaving the results of component encoding with content that is copied from a static "template" resource.
- Interleaving the results of component encoding by embedding calls to the encoding methods into a dynamic resource (such as representing the components as custom tags in a JSP page).

Because of the number of possible options, the mechanism for implementing the *Render Response* phase cannot be specified precisely. [P1-start-renderResponse]However, all JSF implementations of this phase must conform to the following requirements:

- If it is possible to obtain a ViewDeclarationLanguage instance for the current viewId, from the ViewHandler, its buildView() method must be called.
- ? Publish the javax.faces.event.PreRenderViewEvent.
- JSF implementations must provide a default ViewHandler implementation that is capable of handling views written in JSP as well as views written in the Faces View Declaration Language (VDL). In the case of JSP, the ViewHandler must perform a RequestDispatcher.forward() call to a web application resource whose context-relative path is equal to the view identifier of the component tree.

- Renderers, the component tree should be walked in the same depth-first manner as was used in earlier phases to process the component tree, but subject to the additional constraints listed here. Generally this is handled by a call to ViewHandler.renderView().
- <sup>7</sup> If the response content is being interleaved from additional sources and the encoding methods, the components may be selected for rendering in any desired order<sup>1</sup>.
- During the rendering process, additional components may be added to the component tree based on information available to the ViewHandler implementation<sup>2</sup>. However, before adding a new component, the ViewHandler implementation must first check for the existence of the corresponding component in the component tree. If the component already exists (perhaps because a previous phase has pre-created one or more components), the existing component's properties and attributes must be utilized.
- Under no circumstances should a component be selected for rendering when its parent component, or any of its ancestors in the component tree, has its rendersChildren property set to true. In such cases, the parent or ancestor component must render the content of this child component when the parent or ancestor was selected.
- 7 If the isRendered() method of a component returns false, the renderer for that component must not generate any markup, and none of its facets or children (if any) should be rendered.
- It must be possible for the application to programmatically modify the component tree at any time during the request processing lifecycle (except during the rendering of the view) and have the system behave as expected. For example, the following must be permitted. Modification of the view during rendering may lead to undefined results. It must be possible to allow components added by the templating system (such as JSP) to be removed from the tree before rendering. It must be possible to programmatically add components to the tree and have them render in the proper place in the hierarchy. It must be possible to re-order components in the tree before rendering. These manipulations do require that any components added to the tree have ids that are unique within the scope of the closest parent NamingContainer component. The value of the rendersChildren property is handled as expected, and may be either true or false.
- If running on a container that supports Servlet 4.0 or later, after any dynamic component manipulations have been completed, any resources that have been added to the UIViewRoot, such as scripts, images, or stylesheets, and any inline images, must be pushed to the client using the Servlet Server Push API. All of the pushes must be started before any of the HTML of the response is rendered to the client.
- For partial requests, where partial view rendering is required, there must be no content written outside of the view (outside f:view). Response writing must be disabled. Response writing must be enabled again at the start of encodeBegin.

When each particular component in the component tree is selected for rendering, calls to its <code>encodeXxx()</code> methods must be performed in the manner described in Section 3.1.13 "Component Specialization Methods". For components that implement <code>ValueHolder</code> (such as <code>UIInput</code> and <code>UIOutput</code>), data conversion must occur as described in the <code>UIOutput</code> Javadocs.

Upon completion of rendering, but before state saving the JSF runtime must publish a <code>javax.faces.event.PostRenderViewEvent</code>. After doing so the JSF runtime must save the completed state using the methods of the class <code>StateManager</code>. This state information must be made accessible on a subsequent request, so that the <code>Restore View</code> can access it. <code>[P1-end]</code> For more on <code>StateManager</code>, see Section 7.8.3 "State Saving Methods."

### 2.2.6.1 Render Response Partial Processing

[P1-start-render-partial-processing] According to UIViewRoot.encodeChildren(), FacesContext.processPartial(PhaseId.RENDER\_RESPONSE), will be called if and only if the current request is an Ajax request. Take these actions in this case.

On the ExternalContext for the request, call setResponseContentType("text/xml") and addResponseHeader("Cache-control", "no-cache"). Call startDocument() on the PartialResponseWriter.

<sup>1.</sup> Typically, component selection will be driven by the occurrence of special markup (such as the existence of a JSP custom tag) in the template text associated with the component tree.

<sup>2.</sup> For example, this technique is used when custom tags in JSP pages are utilized as the rendering technology, as described in Chapter 9 "Integration with JSP.

Call writePreamble ("<?xml version='1.0' encoding='currentEncoding'?>\n") on the PartialResponseWriter, where *encoding* is the return from the getCharacterEncoding() on the PartialResponseWriter, or UTF-8 if that method returns null.

If isResetValues() returns true, call getRenderIds() and pass the result to UIViewRoot.resetValues().

If isRenderAll() returns true and the view root is not an instance of NamingContainer, call startUpdate(PartialResponseWriter.RENDER\_ALL\_MARKER) on the PartialResponseWriter. For each child of the UIViewRoot, call encodeAll(). Call endUpdate() on the PartialResponseWriter. Render the state using the algorithm described below in Section "Partial State Rendering", call endDocument() on the PartialResponseWriter and return. If isRenderAll() returns true and this UIViewRoot is a NamingContainer, treat this as a case where isRenderAll() returned false, but use the UIViewRoot itself as the one and only component from which the tree visit must start.

If isRenderAll() returns false, if there are ids to render, visit the subset of components in the tree to be rendered in similar fashion as for other phases, but for each UIComponent in the traversal, call startUpdate(id) on the PartialResponseWriter, where id is the client id of the component. Call encodeAll() on the component, and then endUpdate() on the PartialResponseWriter. If there are no ids to render, this step is un-necessary. After the subset of components (if any) have been rendered, Render the state using the algorithm described below in Section "Partial State Rendering", call endDocument() on the PartialResponseWriter and return.

#### Partial State Rendering

This section describes the requirements for rendering the <update> elements pertaining to view state and window id in the case of partial response rendering.

If the view root is marked transient, take no action and return.

Obtain a unique id for the view state, as described in the JavaDocs for the constant field ResponseStateManager.VIEW\_STATE\_PARAM. Pass this id to a call to startUpdate() on the PartialResponseWriter. Obtain the view state to render by calling getViewState() on the application's StateManager. Write the state by calling write() on the PartialResponseWriter, passing the state as the argument. Call endUpdate() on the PartialResponseWriter.

If getClientWindow() on the ExternalContext, returns non-null, obtain an id for the <update> element for the window id as described in the JavaDocs for the constant ResponseStateManager.WINDOW\_ID\_PARAM. Pass this id to a call to startUpdate() on the PartialResponseWriter. Call write() on that same writer, passing the result of calling getId() on the ClientWindow. Call endUpdate() on the PartialResponseWriter.

[P1-end]

# 2.3 Common Event Processing

For a complete description of the event processing model for JavaServer Faces components, see Section 3.4 "Event and Listener Model".

During several phases of the request processing lifecycle, as described in Section 2.2 "Standard Request Processing Lifecycle Phases", the possibility exists for events to be queued (via a call to the queueEvent() method on the source UIComponent instance, or a call to the queue() method on the FacesEvent instance), which must now be broadcast to interested event listeners. The broadcast is performed as a side effect of calling the appropriate lifecycle management method (processDecodes(), processValidators(), processUpdates(), or processApplication()) on the UIViewRoot instance at the root of the current component tree.

[P1-start-eventBroadcast]For each queued event, the broadcast() method of the source UIComponent must be called to broadcast the event to all event listeners who have registered an interest, on this source component for events of the specified type, after which the event is removed from the event queue.[P1-end] See the API reference for the UIComponent.broadcast() method for the detailed functional requirements.

It is also possible for event listeners to cause additional events to be enqueued for processing during the current phase of the request processing lifecycle. [P1-start-eventOrder]Such events must be broadcast in the order they were enqueued, after all originally queued events have been broadcast, before the lifecycle management method returns.[P1-end]

# 2.4 Common Application Activities

The following subsections describe common activities that may be undertaken by an application that is using JSF to process an incoming request and/or create an outgoing response. Their use is described in Section 2.1 "Request Processing Lifecycle Scenarios", for each request processing lifecycle scenario in which the activity is relevant.

# 2.4.1 Acquire Faces Object References

This phase is only required when the request being processed was not submitted from a previous response, and therefore did not initiate the *Faces Request Generates Faces Response* lifecycle. In order to generate a Faces Response, the application must first acquire references to several objects provided by the JSF implementation, as described below.

### 2.4.1.1 Acquire and Configure Lifecycle Reference

[P1-start-lifeReference] As described in Section 12.1 "Lifecycle", the JSF implementation must provide an instance of javax.faces.lifecycle.Lifecycle that may be utilized to manage the remainder of the request processing lifecycle.[P1-end] An application may acquire a reference to this instance in a portable manner, as follows:

```
LifecycleFactory lFactory = (LifecycleFactory)
  FactoryFinder.getFactory(FactoryFinder.LIFECYCLE_FACTORY);
Lifecycle lifecycle =
  lFactory.getLifecycle(LifecycleFactory.DEFAULT_LIFECYCLE);
```

It is also legal to specify a different lifecycle identifier as a parameter to the <code>getLifecycle()</code> method, as long as this identifier is recognized and supported by the JSF implementation you are using. However, using a non-default lifecycle identifier will generally not be portable to any other JSF implementation.

### 2.4.1.2 Acquire and Configure FacesContext Reference

[P1-start-contextReference] As described in Section 6.1 "FacesContext", the JSF implementation must provide an instance of javax.faces.context.FacesContext to contain all of the per-request state information for a Faces Request or a Faces Response. An application that is processing a Non-Faces Request, but wants to create a Faces Response, must acquire a reference to a FacesContext instance as follows

where the context, request, and response objects represent the corresponding instances for the application environment.[P1-end] For example, in a servlet-based application, these would be the ServletContext, HttpServletRequest, and HttpServletResponse instances for the current request.

### 2.4.2 Create And Configure A New View

When a Faces response is being intially created, or when the application decides it wants to create and configure a new view that will ultimately be rendered, it may follow the steps described below in order to set up the view that will be used. You must start with a reference to a FacesContext instance for the current request.

### 2.4.2.1 Create A New View

Views are represented by a data structure rooted in an instance of javax.faces.component.UIViewRoot, and identified by a view identifier whose meaning depends on the ViewHandler implementation to be used during the *Render Response* phase of the request processing lifecycle<sup>3</sup>. The ViewHandler provides a factory method that may be utilized to construct new component trees, as follows:

```
String viewId = ...identifier of the desired Tree...;
ViewHandler viewHandler = application.getViewHandler();
UIViewRoot view = viewHandler.createView(facesContext, viewId);
```

[P1-start-createViewRoot] The UIViewRoot instance returned by the createView() method must minimally contain a single UIViewRoot provided by the JSF implementation, which must encapsulate any implementation-specific component management that is required. [P1-end] Optionally, a JSF implementation's ViewHandler may support the automatic population of the returned UIViewRoot with additional components, perhaps based on some external metadata description.

[P1-start-createView] The caller of ViewHandler.createView() must cause the FacesContext to be populated with the new UIViewRoot. Applications must make sure that it is safe to discard any state saved in the view rooted at the UIViewRoot currently stored in the FacesContext.[P1-end] If Facelets is the page definition language, FacesContext.setViewRoot() must be called before returning from ViewHandler.createView(). Refer to Section 7.6.2 "Default ViewHandler Implementation" for more ViewHandler details.

<sup>3.</sup> The default ViewHandler implementation performs a RequestDispatcher.forward call to the web application resource that will actually perform the rendering, so it expects the tree identifier to be the context-relative path (starting with a / character) of the web application resource

### 2.4.2.2 Configure the Desired RenderKit

[P1-start-defaultRenderkit] The UIViewRoot instance provided by the ViewHandler, as described in the previous subsection, must automatically be configured to utilize the default javax.faces.render.RenderKit implementation provided by the JSF implementation, as described in Section 8.1 "RenderKit". This RenderKit must support the standard components and Renderers described later in this specification, to maximize the portability of your application.[P1-end]

However, a different RenderKit instance provided by your JSF implementation (or as an add-on library) may be utilized instead, if desired. A reference to this RenderKit instance can be obtained from the standard RenderKitFactory, and then assigned to the UIViewRoot instance created previously, as follows:

```
String renderKitId = ... identifier of desired RenderKit ...;
RenderKitFactory rkFactory = (RenderKitFactory)
  FactoryFinder.getFactory(FactoryFinder.RENDER_KIT_FACTORY);
RenderKit renderKit = rkFactory.getRenderKit(renderKitId,
  facesContext);
view.setRenderKitId(renderKitId);
```

As described in Chapter 8, changing the RenderKit being used changes the set of Renderers that will actually perform decoding and encoding activities. Because the components themselves store only a rendererType property (a logical identifier of a particular Renderer), it is thus very easy to switch between RenderKits, as long as they support renderers with the same renderer types.

[P1-start-calcRenderkitId] The default ViewHandler must call calculateRenderKitId() on itself and set the result into the UIViewRoot's renderKitId property.[P1-end] This allows applications that use alternative RenderKits to dynamically switch on a per-view basis.

### 2.4.2.3 Configure The View's Components

At any time, the application can add new components to the view, remove them, or modify the attributes and properties of existing components. For example, a new FooComponent (an implementation of UIComponent) can be added as a child to the root UIViewRoot in the component tree as follows:

```
FooComponent component = ...create a FooComponent instance...;
facesContext.getViewRoot().getChildren().add(component);
```

#### 2.4.2.4 Store the new View in the FacesContext

[P1-start-setViewRoot]Once the view has been created and configured, the FacesContext instance for this request must be made aware of it by calling setViewRoot().[P1-end]

# 2.5 Concepts that impact several lifecycle phases

This section is intended to give the reader a "big picture" perspective on several complex concepts that impact several request processing lifecycle phases.

### 2.5.1 Value Handling

At a fundamental level, JavaServer Faces is a way to get values from the user, into your model tier for processing. The process by which values flow from the user to the model has been documented elsewhere in this spec, but a brief holistic survey comes in handy. The following description assumes the JSP/HTTP case, and that all components have Renderers.

### 2.5.1.1 Apply Request Values Phase

The user presses a button that causes a form submit to occur. This causes the state of the form to be sent as name= value pairs in the POST data of the HTTP request. The JSF request processing lifecycle is entered, and eventually we come to the *Apply Request Values Phase*. In this phase, the decode() method for each Renderer for each UIComponent in the view is called. The Renderer takes the value from the request and passes it to the setSubmittedValue() method of the component, which is, of course, an instance of EditableValueHolder. If the component has the "immediate" property set to true, we execute validation immediately after decoding. See below for what happens when we execute validation.

#### 2.5.1.2 Process Validators Phase

processValidators () is called on the root of the view. For each EditableValueHolder in the view, If the "immediate" property is not set, we execute validation for each UIInput in the view. Otherwise, validation has already occurred and this phase is a no-op.

### 2.5.1.3 Executing Validation

Please see the javadocs for UIInput.validate() for more details, but basically, this method gets the submitted value from the component (set during Apply Request Values), gets the Renderer for the component and calls its getConvertedValue(), passing the submitted value. If a conversion error occurs, it is dealt with as described in the javadocs for that method. Otherwise, all validators attached to the component are asked to validate the converted value. If any validation errors occur, they are dealt with as described in the javadocs for Validator.validate(). The converted value is pushed into the component's setValue() method, and a ValueChangeEvent is fired if the value has changed.

### 2.5.1.4 Update Model Values Phase

For each UIInput component in the view, its updateModel() method is called. This method only takes action if a local value was set when validation executed and if the page author configured this component to push its value to the model tier. This phase simply causes the converted local value of the UIInput component to be pushed to the model in the way specified by the page author. Any errors that occur as a result of the attempt to push the value to the model tier are dealt with as described in the javadocs for UIInput.updateModel().

## 2.5.2 Localization and Internationalization (L10N/I18N)

JavaServer Faces is fully internationalized. The I18N capability in JavaServer Faces builds on the I18N concepts offered in the Servlet, JSP and JSTL specifications. I18N happens at several points in the request processing lifecycle, but it is easiest to explain what goes on by breaking the task down by function.

#### 2.5.2.1 Determining the active Locale

JSF has the concept of an active Locale which is used to look up all localized resources. Converters must use this Locale when performing their conversion. This Locale is stored as the value of the locale JavaBeans property on the UIViewRoot of the current FacesContext. The application developer can tell JSF what locales the application supports in the applications' WEB-INF/faces-config.xml file. For example:

```
<faces-config>
  <application>
    <locale-config>
      <default-locale>en</default-locale>
      <supported-locale>de</supported-locale>
      <supported-locale>fr</supported-locale>
      <supported-locale>es</supported-locale>
    </locale-config>
  </application>
```

This application's default locale is en, but it also supports de, fr, and es locales. These elements cause the Application instance to be populated with Locale data. Please see the javadocs for details.

The UIViewRoot's Locale is determined and set by the ViewHandler during the execution of the ViewHandler's createView() method. [P1-start-locale] This method must cause the active Locale to be determined by looking at the user's preferences combined with the application's stated supported locales. [P1-end] Please see the javadocs for details.

The application can call UIViewRoot.setLocale() directly, but it is also possible for the page author to override the UIViewRoot's locale by using the locale attribute on the <f:view> tag. [P1-start-localeValue] The value of this attribute must be specified as language [{-| }country[{-| }variant]] without the colons, for example "ja JP SJIS". The separators between the segments must be '-' or ' '.[P1-end]

In all cases where JSP is utilized, the active Locale is set under "request scope" into the JSTL class javax.servlet.jsp.jstl.core.Config.under the key Config.FMT LOCALE.

To facilitate BCP 47 support, the Locale parsing mentioned above is done only if the JDK Locale.languageForTag method does not return a Locale with a language in it. The additional format of the Locale string is as specified by that method.

#### 2.5.2.2 Determining the Character Encoding

The request and response character encoding are set and interpreted as follows.

On an initial request to a Faces webapp, the request character encoding is left unmodified, relying on the underlying request object (e.g., the servlet or portlet request) to parse request parameter correctly.

[P1-start-setLocale] At the beginning of the render-response phase, the ViewHandler must ensure that the response Locale is set to be that of the UIViewRoot, for example by calling ServletResponse.setLocale() when running in the servlet environment.[P1-end] Setting the response Locale may affect the response character encoding, see the Servlet and Portlet specifications for details.

[P1-start-encoding] At the end of the render-response phase, the ViewHandler must store the response character encoding used by the underlying response object (e.g., the servlet or portlet response) in the session (if and only if a session already exists) under a well known, implementation-dependent key.

On a subsequent postback, before any of the ExternalContext methods for accessing request parameters are invoked, the ViewHandler must examine the Content-Type header to read the charset attribute and use its value to set it as the request encoding for the underlying request object. If the Content-Type header doesn't contain a charset attribute, the encoding previously stored in the session (if and only if a session already exists), must be used to set the encoding for the underlying request object. If no character encoding is found, the request encoding must be left unmodified.[P1-end]

The above algorithm allows an application to use the mechanisms of the underlying technologies to adjust both the request and response encoding in an application-specific manner, for instance using the page directive with a fixed character encoding defined in the contentType attribute in a JSP page, see the Servlet, Portlet and JSP specifications for details. Note, though, that the character encoding rules prior to Servlet 2.4 and JSP 2.0 are imprecise and special care must be taken for portability between containers.

#### 2.5.2.3 Localized Text

There is no direct support for this in the API, but the JSP layer provides a convenience tag that converts a ResourceBundle into a java.util.Map and stores it in the scoped namespace so all may get to it. This section describes how resources displayed to the end user may be localized. This includes images, labels, button text, tooltips, alt text, etc.

Since most JSF components allow pulling their display value from the model tier, it is easy to do the localization at the model tier level. As a convenience, JSF provides the <f:loadBundle> tag, which takes a ResourceBundle and loads it into a Map, which is then stored in the scoped namespace in request scope, thus making its messages available using the same mechanism for accessing data in the model tier. For example:

This must cause the ResourceBundle named com.foo.industryMessages.chemical to be loaded as a Map into the request scope under the key messages. Localized content can then be pulled out of it using the normal value expression syntax.

### 2.5.2.4 Localized Application Messages

This section describes how JSF handles localized error and informational messages that occur as a result of conversion, validation, or other application actions during the request processing lifecycle. The JSF class <code>javax.faces.application.FacesMessage</code> is provided to encapsulate summary, detail, and severity information for a message. [P1-start-bundle]A JSF implementation must provide a <code>javax.faces.Messages</code> ResourceBundle containing all of the necessary keys for the standard messages. The required keys (and a non-normative indication of the intended message text) are as follows:

- <sup>2</sup> javax.faces.component.UIInput.CONVERSION -- {0}: Conversion error occurred
- ? javax.faces.component.UIInput.REQUIRED -- {0}: Validation Error: Value is required
- 7 javax.faces.component.UIInput.UPDATE -- {0}: An error occurred when processing your submitted information
- <sup>2</sup> javax.faces.component.UISelectOne.INVALID -- {0}: Validation Error: Value is not valid
- javax.faces.component.UISelectMany.INVALID -- {0}: Validation Error: Value is not valid
- 7 javax.faces.converter.BigDecimalConverter.DECIMAL={2}: "{0}" must be a signed decimal number.
- <sup>2</sup> javax.faces.converter.BigDecimalConverter.DECIMAL\_detail={2}: "{0}" must be a signed decimal number consisting of zero or more digits, that may be followed by a decimal point and fraction. Example: {1}
- <sup>7</sup> javax.faces.converter.BigIntegerConverter.BIGINTEGER={2}: "{0}" must be a number consisting of one or more digits.
- javax.faces.converter.BigIntegerConverter.BIGINTEGER\_detail={2}: "{0}" must be a number consisting of one or more digits. Example: {1}
- <sup>7</sup> javax.faces.converter.BooleanConverter.BOOLEAN={1}: "{0}" must be 'true' or 'false'.
- <sup>2</sup> javax.faces.converter.BooleanConverter.BOOLEAN\_detail={1}: "{0}" must be 'true' or 'false'. Any value other than 'true' will evaluate to 'false'.

- javax.faces.converter.ByteConverter.BYTE={2}: "{0}" must be a number between -128 and 127.
- javax.faces.converter.ByteConverter.BYTE detail={2}: "{0}" must be a number between -128 and 127. Example:
- javax.faces.converter.CharacterConverter.CHARACTER={1}: "{0}" must be a valid character.
- javax.faces.converter.CharacterConverter.CHARACTER detail={1}: "{0}" must be a valid ASCII character.
- javax.faces.converter.DateTimeConverter.DATE={2}: "{0}" could not be understood as a date.
- javax.faces.converter.DateTimeConverter.DATE detail={2}: "{0}" could not be understood as a date. Example: {1}
- javax.faces.converter.DateTimeConverter.TIME={2}: "{0}" could not be understood as a time.
- javax.faces.converter.DateTimeConverter.TIME detail={2}: "{0}" could not be understood as a time. Example: {1}
- javax.faces.converter.DateTimeConverter.DATETIME={2}: "{0}" could not be understood as a date and time.
- javax.faces.converter.DateTimeConverter.DATETIME detail={2}: "{0}" could not be understood as a date and time. Example: {1}
- <sup>2</sup> javax.faces.converter.DateTimeConverter.PATTERN TYPE={1}: A 'pattern' or 'type' attribute must be specified to convert the value "{0}".
- javax.faces.converter.DoubleConverter.DOUBLE={2}: "{0}" must be a number consisting of one or more digits.
- igavax.faces.converter.DoubleConverter.DOUBLE detail={2}: "{0}" must be a number between 4.9E-324 and 1.7976931348623157E308 Example: {1}
- ? javax.faces.converter.EnumConverter.ENUM={2}: "{0}" must be convertible to an enum.
- <sup>7</sup> javax.faces.converter.EnumConverter.ENUM detail={2}: "{0}" must be convertible to an enum from the enum that contains the constant "{1}".
- 7 javax.faces.converter.EnumConverter.ENUM NO CLASS={1}: "{0}" must be convertible to an enum from the enum, but no enum class provided.
- igavax.faces.converter.EnumConverter.ENUM NO CLASS detail={1}: "{0}" must be convertible to an enum from the enum, but no enum class provided.
- ? javax.faces.converter.FloatConverter.FLOAT={2}: "{0}" must be a number consisting of one or more digits.
- <sup>7</sup> javax.faces.converter.FloatConverter.FLOAT detail={2}: "{0}" must be a number between 1.4E-45 and 3.4028235E38 Example: {1}
- <sup>7</sup> javax.faces.converter.IntegerConverter.INTEGER={2}: "{0}" must be a number consisting of one or more digits.
- 2 javax.faces.converter.IntegerConverter.INTEGER detail={2}: "{0}" must be a number between -2147483648 and 2147483647 Example: {1}
- 7 javax.faces.converter.LongConverter.LONG={2}: "{0}" must be a number consisting of one or more digits.
- <sup>2</sup> javax.faces.converter.LongConverter.LONG detail={2}: "{0}" must be a number between -9223372036854775808 to 9223372036854775807 Example: {1}
- 7 javax.faces.converter.NumberConverter.CURRENCY={2}: "{0}" could not be understood as a currency value.
- javax.faces.converter.NumberConverter.CURRENCY detail={2}: "{0}" could not be understood as a currency value. Example: {1}
- javax.faces.converter.NumberConverter.PERCENT={2}: "{0}" could not be understood as a percentage.
- javax.faces.converter.NumberConverter.PERCENT\_detail={2}: "{0}" could not be understood as a percentage. Example: {1}
- ? javax.faces.converter.NumberConverter.NUMBER={2}: "{0}" is not a number.
- javax.faces.converter.NumberConverter.NUMBER\_detail={2}: "{0}" is not a number. Example: {1}
- javax.faces.converter.NumberConverter.PATTERN={2}: "{0}" is not a number pattern.
- javax.faces.converter.NumberConverter.PATTERN\_detail={2}: "{0}" is not a number pattern. Example: {1}
- javax.faces.converter.ShortConverter.SHORT={2}: "{0}" must be a number consisting of one or more digits.
- javax.faces.converter.ShortConverter.SHORT\_detail={2}: "{0}" must be a number between -32768 and 32767 Example: {1}

- <sup>?</sup> javax.faces.converter.STRING={1}: Could not convert "{0}" to a string.
- javax.faces.validator.BeanValidator.MESSAGE -- {0}
- javax.faces.validator.DoubleRangeValidator.MAXIMUM -- {1}: Validation Error: Value is greater than allowable maximum of ''{0}'
- <sup>?</sup> javax.faces.validator.DoubleRangeValidator.MINIMUM -- {1}: Validation Error: Value is less than allowable minimum of ''{0}'"
- <sup>7</sup> javax.faces.validator.DoubleRangeValidator.NOT\_IN\_RANGE -- {2}: Validation Error: Specified attribute is not between the expected values of {0} and {1}.
- 7 javax.faces.validator.DoubleRangeValidator.TYPE -- {0}: Validation Error: Value is not of the correct type
- javax.faces.validator.LengthValidator.MAXIMUM -- {1}: Validation Error: Length is greater than allowable maximum of ''{0}"
- javax.faces.validator.LengthValidator.MINIMUM -- {1}: Validation Error: Length is less than allowable minimum of ''{0}"
- javax.faces.validator.LongRangeValidator.MAXIMUM -- {1}: Validation Error: Value is greater than allowable maximum of ''{0}"
- javax.faces.validator.LongRangeValidator.MINIMUM -- {1}: Validation Error Value is less than allowable minimum of ''{0}'
- <sup>2</sup> javax.faces.validator.LongRangeValidator.NOT\_IN\_RANGE={2}: Validation Error: Specified attribute is not between the expected values of {0} and {1}.
- i javax.faces.validator.LongRangeValidator.TYPE -- {0}: Validation Error: Value is not of the correct type

The following message keys are deprecated:

javax.faces.validator.NOT\_IN\_RANGE -- Specified attribute is not between the expected values of {0} and {1}[P1-end]

A JSF application may provide its own messages, or overrides to the standard messages by supplying a <message-bundle> element to in the application configuration resources. Since the ResourceBundle provided in the Java platform has no notion of summary or detail, JSF adopts the policy that ResourceBundle key for the message looks up the message summary. The detail is stored under the same key as the summary, with \_detail appended. [P1-start-bundleKey]These ResourceBundle keys must be used to look up the necessary values to create a localized FacesMessage instance. Note that the value of the summary and detail keys in the ResourceBundle may contain parameter substitution tokens, which must be substituted with the appropriate values using java.text.MessageFormat.[P1-end] Replace the last parameter substitution token shown in the messages above with the input component's label attribute. For example, {1} for "DoubleRangeValidator.MAXIMUM", {2} for "ShortConverter.SHORT". The label attribute is a generic attribute. Please see Section 3.1.11 "Generic Attributes" and Section 8.6 "Standard HTML RenderKit Implementation" for more information on these attributes. If the input component's label attribute is not specified, use the component's client identifier.

These messages can be displayed in the page using the UIMessage and UIMessages components and their corresponding tags, <h:message> and <h:messages>.

[P1-start-facesMessage] The following algorithm must be used to create a FacesMessage instance given a message key.

- ? Call getMessageBundle() on the Application instance for this web application, to determine if the application has defined a resource bundle name. If so, load that ResourceBundle and look for the message there.
- ? If not there, look in the javax.faces.Messages resource bundle.
- In either case, if a message is found, use the above conventions to create a FacesMessage instance.[P1-end]

### 2.5.3 State Management

JavaServer Faces introduces a powerful and flexible system for saving and restoring the state of the view between requests to the server. It is useful to describe state management from several viewpoints. For the page author, state management happens transparently. For the app assembler, state management can be configured to save the state in the client or on the server by setting the ServletContext InitParameter named <code>javax.faces.STATE\_SAVING\_METHOD</code> to either client or <code>server</code>. The value of this parameter directs the state management decisions made by the implementation.

### 2.5.3.1 State Management Considerations for the Custom Component Author

Since the component developer cannot know what the state saving method will be at runtime, they must be aware of state management. As shown in *Section FIGURE 4-1 "The* javax.faces.component package", all JSF components implement the StateHolder interface. As a consequence the standard components provide implementations of PartialStateHolder to suit their needs. [P1-start-componentStateHolder]A custom component that extends UIComponent directly, and does not extend any of the standard components, must implement PartialStateHolder (or its older super-interface, StateHolder), manually. The helper class StateHelper exists to simplify this process for the custom component author. [P1-end]Please see *Section 3.2.5 "PartialStateHolder"* or *Section 3.2.4 "StateHolder"* for details.

A custom component that **does** extend from one of the standard components and maintains its own state, in addition to the state maintained by the superclass must take special care to implement StateHolder or PartialStateHolder correctly. [P1-start-saveState] Notably, calls to saveState() must not alter the state in any way. [P1-end] The subclass is responsible for saving and restoring the state of the superclass. Consider this example. My custom component represents a "slider" ui widget. As such, it needs to keep track of the maximum value, minimum value, and current values as part of its state.

```
public class Slider extends UISelectOne {
  protected Integer min = null;
  protected Integer max = null;
  protected Integer cur = null;
// ... details omitted
public Object saveState(FacesContext context) {
  Object values[] = new Object[4];
  values[0] = super.saveState(context);
  values[1] = min;
  values[2] = max;
  values[3] = cur;
public void restoreState(FacesContext context, Object state) {
  Object values[] = (Object {}) state; // quaranteed to succeed
  super.restoreState(context, values[0]);
  min = (Integer) values[1];
  max = (Integer) values[2];
  cur = (Integer) values[3];
}
```

Note that we call super.saveState() and super.restoreState() as appropriate. This is absolutely vital! Failing to do this will prevent the component from working.

### 2.5.3.2 State Management Considerations for the JSF Implementor

The intent of the state management facility is to make life easier for the page author, app assembler, and component author. However, the complexity has to live somewhere, and the JSF implementor is the lucky role. Here is an overview of the key players. Please see the javadocs for each individual class for more information.

#### Key Players in State Management

- ? StateHelper the helper class that defines a Map-like contract that makes it easier for components to implement PartialStateHolder.
- viewHandler the entry point to the state management system. Uses a helper class, StateManager, to do the actual work. In the JSP case, delegates to the tag handler for the <f:view> tag for some functionality.
- ? StateManager abstraction for the hard work of state saving. Uses a helper class, ResponseStateManager, for the rendering technology specific decisions.
- $? \quad {\tt ResponseStateManager} \ abstraction \ for \ rendering \ technology \ specific \ state \ management \ decisions.$
- <sup>?</sup> UIComponent directs process of saving and restoring individual component state.

### 2.5.4 Resource Handling

This section only applies to pages written using Facelets for JSF 2 and later. Section 2.6 "Resource Handling" is the starting point for the normative specification for Resource Handling. This section gives a non-normative overview of the feature. The following steps walk through the points in the lifecycle where this feature is encountered. Consider a Faces web application that contains resources that have been packaged into the application as specified in Section 2.6.1 "Packaging Resources". Assume each page in the application includes references to resources, specifically scripts and stylesheets. The first diagram in this chapter is helpful in understanding this example.

Consider an initial request to the application.

The ViewHandler calls ViewDeclarationLanguage.buildView(). This ultimately causes the processEvent() method for the javax.faces.resource.Script and javax.faces.resource.Stylesheet renderers (which implement ComponentSystemEventListener) to be called after each component that declares them as their renderer is added to the view. This method is specified to take actions that cause the resource to be rendered at the correct part in the page based on user-specified or application invariant rules. Here's how it works.

Every UIComponent instance in a view is created with a call to some variant of Application.createComponent(). The specification for this method now includes some annotation processing requirements. If the component or its renderer has an @ListenerFor or @ListenersFor annotation, and the Script and Stylesheet renderers must, the component or its renderer are added as a component scoped listener for the appropriate event. In the case of Script and Stylesheet renderers, they must listen for the PostAddToViewEvent.

When the processEvent () method is called on a Script or Stylesheet renderer, the renderer takes the specified action to move the component to the proper point in the tree based on what kind of resource it is, and on what hints the page author has declared on the component in the view.

The ViewHandler calls ViewDeclarationLanguage.renderView(). The view is traversed as normal and because the components with Script and Stylesheet renderers have already been reparented to the proper place in the view, the normal renderering causes the resource to be encoded as described in Section 2.6.2 "Rendering Resources"

The browser then parses the completely rendered page and proceeds to issue subsequent requests for the resources included in the page.

Now consider a request from the browser for one of those resources included in the page.

The request comes back to the Faces server. The FacesServlet is specified to call ResourceHandler.isResourceRequest() as shown in the diagram in Section 2.1.2 "Faces Request Generates Faces Response". In this case, the method returns true. The FacesServlet is specified to call ResourceHandler.handleResourceRequest() to serve up the bytes of the resource.

### 2.5.5 View Parameters

This section only applies to pages written using Facelets for JSF 2 and later. The normative specification for this feature is spread out across several places, including the View Declaration Language Documentation for the <f:metadata> element, the javadocs for the UIViewParameter, ViewHandler, and ViewDeclarationLanguage classes, and the spec language requirements for the default NavigationHandler and the Request Processing Lifecycle. This leads to a very diffuse field of specification requirements. To aid in understanding the feature, this section provides a non-normative overview of the feature. The following steps walk through the points in the lifecycle where this feature is encountered. Consider a web application that uses this feature exclusively on every page. Therefore every page has the following features in common.

- Every page has an <f:metadata> tag, with at least one <f:viewParameter> element within it.
- Every page has at least one <h:link> or <h:button> with the appropriate parameters nested within it.
- No other kind of navigation components are used in the application.

Consider an initial request to the application.

- As specified in section Section 2.2.1 "Restore View", the restore view phase of the request processing lifecycle detects that this is an initial request and tries to obtain the ViewDeclarationLanguage instance from the ViewHandler for this viewId. Because every page in the app is written in Facelets for JSF 2.0, there is a ViewDeclarationLanguage instance. Restore view phase calls ViewDeclarationLanguage.getViewMetadata(). Because every view in this particular app does have <f:metadata> on every page, this method returns a ViewMetadata instance. Restore view phase calls MetaData.createMetadataView(). This method creates a UIViewRoot containing only children declared in the <f:metadata> element. Restore view phase calls ViewMetadata.getViewParameters(). Because every <f:metadata> in the app has at least one <f:viewParameter> element within it, this method returns a non empty Collection<UIViewParameter>. Restore view phase uses this fact to decide that the lifecycle must not skip straight to render response, as is the normal action taken on initial requests.
- The remaining phases of the request processing lifecycle execute: apply request values, process validations, update model values, invoke application, and finally render response. Because the view only contains UIViewParameter children, only these children are traversed during the lifecycle, but because this is an initial request, with no query parameters, none of these compnents take any action during the lifecycle.
- Pecause the pages exclusively use <h:link> and <h:button> for their navigation, the renderers for these components are called during the rendering of the page. As specified in the renderkit docs for the renderers for those components, markup is rendered that causes the browser to issue a GET request with query parameters.

Consider when the user clicks on a link in the application. The browser issues a GET request with query parameters

- Restore view phase takes the same action as in the previously explained request. Because this is a GET request, no state is restored from the previous request.
- Because this is a request with query parameters, the UIViewParameter children **do** take action when they are traversed during the normal lifecycle, reading values during the apply request values phase, doing conversion and processing validators attached to the <f:viewParam> elements, if any, and updating models during the update model values phase. Because there are only <h:link> and <h:button> navigation elements in the page, no action action will happen during the invoke application phase. The response is re-rendered as normal. In such an application, the only navigation to a new page happens by virtue of the browser issuing a GET request to a different viewId.

# 2.5.6 Bookmarkability

Prior to JSF 2, every client server interaction was an HTTP POST. While this works fine in many situations, it does not work well when it comes to bookmarking pages in a web application. Version 2 of the specification introduces bookmarking capability with the use of two new Standard HTML RenderKit additions.

Provided is a new component (UIOutcomeTarget) that provides properties that are used to produce a hyperlink at render time. The component can appear in the form of a button or a link. This feature introduces a concept known as "preemptive navigation", which means the target URL is determined at Render Response time - before the user has activated the component. This feature allows the user to leverage the navigation model while also providing the ability to generate bookmarkable non-faces requests.

### 2.5.7 JSR 303 Bean Validation

Version 2 of the specification introduces support for JSR 303 Bean Validation. [p1-beanValidationRequired] A JSF implentation must support JSR 303 Bean Validation if the environment in which the JSF runtime is included requires JSR 303 Bean Validation. Currently the only such environment is when JSF is included in a Java EE 6 runtime.[p1-end]

A detailed description of the usage of Bean Validation with JSF is beyond the scope of this section, but this section will provide a brief overview of the feature, touching on the points of interest to a spec implementor. Consider a simple web application that has one page, written in Facelets for JSF 2, that has a several text fields inside of a form. This

application is running in a JSF runtime in an environment that does require JSR 303 Bean Validation, and therefore this feature is available. Assume that every text field is bound to a managed bean property that has at least one Bean Validation constraint annotation attached to it.

During the render response phase that always precedes a postback, due to the specification requirements in Section 3.5.3 "Validation Registration", every UIInput in this application has an instance of Validator with id javax.faces.Bean attached to it.

During the process validations phase, due to the specification for the validate () method of this Validator, Bean Validation is invoked automatically, for the user specified validation constraints, whenever such components are normally validated. The javax.faces.Bean standard validator also ensures that every ConstraintViolation that resulted in attempting to validate the model data is wrapped in a FacesMessage and added to the FacesContext as normal with every other kind of validator.

See also Section 3.5.6 "Bean Validation Integration".

### 2.5.8 Ajax

JSF and Ajax have been working well together for a number of years. this has led to the sprouting of many JSF Ajax frameworks. Although many of these frameworks may appear different, they all contribute to a dynamic request response experience. The variations in the way these frameworks provide that experience causes component compatibility problems when using components from different libraries together in the same web application.

JSF 2 introduces Ajax into the specification, and it builds upon important concepts from a variety of existing JSF Ajax frameworks. The specification introduces a JavaScript library for performing basic Ajax operations. The library helps define a standard way of sending an Ajax request, and processing an Ajax response, since these are problem areas for component compatability. The specification provides two ways of adding Ajax to JSF web applications. Page authors may use the JavaScript library directly in their pages by attaching the Ajax request call to a JSF component via a JavaScript event (such as onclick). They may also take a more declarative approach and use a core Facelets tag (<f:ajax/>) that they can nest within JSF components to "Ajaxify" them. It is also possible to "Ajaxify" regions of a page by "wrapping" the tag around component groups.

The server side aspects of JSF Ajax frameworks work with the standard JSF lifecycle. In addition to providing a standard page authoring experience, the specification also standardizes the server side processing of Ajax requests. Selected components in a JSF view can be priocessed (known as partial processing) and selected components can be rendered to the client (known as partial rendering).

### 2.5.9 Component Behaviors

The JSF 2 specification introduces a new type of attached object known as component behaviors. Component behaviors play a similar role to converters and validators in that they are attached to a component instance in order to enhance the component with additional functionality not defined by the component itself. While converters and validators are currently limited to the server-side request processing lifecycle, component behaviors have impact that extends to the client, within the scope of a particular instance component in a view. In particular, the ClientBehavior interface defines a contract for behaviors that can enhance a component's rendered content with behavior-defined "scripts". These scripts are executed on the client in response to end user interaction, but can also trigger postbacks back into the JSF request processing lifecycle.

The usage pattern for client behaviors is as follows:

- The page author attaches a client behavior to a component, typically by specifying a behavior tag as a child of a component tag.
- When attaching a client behavior to a component, the page author identifies the name of a client "event" to attach to. The set of valid events are defined by the component.
- At render time, the component (or renderer) retrieves the client behavior and asks it for its script.

- The component (or renderer) renders this script at the appropriate location in its generated content (eg. typically in a DOM event handler).
- When the end user interacts with the component's content in the browser, the behavior-defined script is executed in response to the page author-specified event.
- The script provides some client-side interaction, for example, hiding or showing content or validating input on the client, and possibly posts back to the server.

The first client behavior provided by the JSF specification is the AjaxBehavior. This behavior is exposed to a page author as a Facelets <f:ajax> tag, which can be embedded within any of the standard HTML components as follows:

```
<h:commandButton>
  <f:ajax event="mouseover"/>
</h:commandButton>
```

When activated in response to end user activity, the <f:ajax> client behavior generates an Ajax request back into the JSF request processing lifecycle.

The component behavior framework is extensible and allows developers to define custom behaviors and also allows component authors to enhance custom components to work with behaviors.

## 2.5.10 System Events

System Events are normatively specified in Section 3.4.3 "System Events". This section provides an overview of this feature as it relates to the lifecycle.

System events expand on the idea of lifecycle PhaseEvents. With PhaseEvents, it is possible to have application scoped PhaseListeners that are given the opportunity to act on the system before and after each phase in the lifecycle. System events provide a much more fine grained insight into the system, allowing application or component scoped listeners to be notified of a variety of kinds of events. The set of events supported in the core specification is given in Section 3.4.3.1 "Event Classes". To accommodate extensibility, users may define their own kinds of events.

The system event feature is a simple publish/subscribe event model. There is no event queue, events are published immediately, and always with a call to Application.publishEvent(). There are several ways to declare interest in a particular kind of event.

- ? Call Application.subscribeToEvent() to add an application scoped listener.
- ? Call UIComponent.subscribeToEvent() to add a component scoped listener.
- ? Use the <f:event> tag to declare a component scoped listener.
- Use the @ListenerFor or @ListenersFor annotation. The scope of the listener is determined by the code that processes the annotation.
- 2 Use the <system-event-listener> element in an application configuration resource to add an application scoped listener.

This feature is conceptually related to the lifecycle because there are calls to Application.publishEvent() sprinkled throughout the code that gets executed when the lifecycle runs.

# 2.6 Resource Handling

As shown in the diagram in Section 2.1.2 "Faces Request Generates Faces Response", [P1-start isResourceRequest rules] the JSF run-time must determine if the current Faces Request is a Faces Resource Request or a View Request. This must be accomplished by calling Application.getResourceHandler().isResourceRequest(). [P1-end] Most of the normative specification for resource handling is contained in the Javadocs for ResourceHandler and its related classes. This section contains the specification for resource handling that fits best in prose, rather than in Javadocs.

## 2.6.1 Packaging Resources

ResourceHandler defines a path based packaging convention for resources. The default implementation of ResourceHandler must support packaging resources in the web application root or in the classpath, according to the following specification. Other implementations of ResourceHandler are free to package resources however they like.

## 2.6.1.1 Packaging Resources into the Web Application Root

[P1-start web app packaging] The default implementation must support packaging resources in the web application root under the path

resources/<resourceIdentifier>

relative to the web app root. Resources packaged into the web app root must be accessed using the getResource\*() methods on ExternalContext.[P1-end]

### 2.6.1.2 Packaging Resources into the Classpath

[P1-start classpath packaging ]For the default implementation, resources packaged in the classpath must reside under the JAR entry name:

META-INF/resources/<resourceIdentifier>

Resources packaged into the classpath must be accessed using the getResource\*() methods of the ClassLoader obtained by calling the getContextClassLoader() method of the curreth Thread.[P1-end]

### 2.6.1.3 Resource Identifiers

<resourceIdentifier> consists of several segments, specified as follows.

[P1-start requirements for something to be considered a valid resourceIdentifier]

[localePrefix/][libraryName/][libraryVersion/]resourceName[/resourceVersion]

The run-time must enforce the following rules to consider a <resourceIdentifier> valid. A <resourceIdentifier> that does not follow these rules must not be considered valid and must be ignored silently.

The set of characters that are valid for use in the localePrefix, libraryName, libraryVerison, resourceName and resourceVersion segments of the resource identifier is specified as XML NameChar excluding the path separator and ':' characters. The specification for XML NameChar may be seen at http://www.w3.org/TR/REC-xml/#NT-NameChar.

- A further restriction applies to libraryName. A libraryName must not be an underscore separated sequence of non-negative integers or a locale string. More rigorously, a libraryName must not match either of the following regular expressions:
  - ? [0-9]+(\_[0-9]+)\*
    ? [A-Za-z]{2}(\_[A-Za-z]+)\*)?
- ? Segments in square brackets [] are optional.
- ? The segments must appear in the order shown above.
- ? If libraryVersion is present, it must be preceded by libraryName.
- <sup>2</sup> If *libraryVersion* is present, any leaf files under *libraryName* must be ignored.
- ? If resource Version is present, it must be preceded by resource Name.
- ? There must be a '/' between adjacent segments in a <resourceIdentifier>
- If *libraryVersion* or *resourceVersion* are present, both must be a '\_' separated list of integers, neither starting nor ending with '\_'
- If resourceVersion is present, it must be a version number in the same format as *libraryVersion*. An optional "file extension" may be used with the resourceVersion. If "file extension" is used, a "." character, followed by a "file extension" must be appended to the version number. See the following table for an example.

### [P1-end]

The following examples illustrate the nine valid combinations of the above resource identifier segments.

localePrefx [optional]	libraryName [optional]	library Version [optional	resourceName [required]	resource Version [optional]	Description	actual resourceIdentifier
			duke.gif		A non-localized, non- versioned image esource called 'duke.gif", not in a ibrary	duke.gif
	corporate		duke.gif		A non-localized, non- versioned image esource called 'duke.gif" in a ibrary called 'corporate"	corporate/duke.gif
	corporate	2_3	duke.gif		A non-localized, non- versioned image esource called 'duke.gif", in version 2_3 of the 'corporate" library	corporate/2_3/duke.gif
	pasic	2_3	script.js	1_3_4.js	A non-localized, version 1.3.4 script resource called "script.js", in versioned 2_3 ibrary called "basic".	pasic/2_3/script.js/1_3_4.js
de			neader.css		A non-versioned style resource called "header.css" ocalized for locale "de"	de/header.css
de_AT			footer.css	1_4_2.css	Version 1_4_2 of style resource 'footer.css", ocalized for locale 'de AT"	de_AT/footer.css/1_4_2.css

zh	extraFancy		menu- bar.css	2_4.css	Version 2_4 of style resource called, "menu- par.css" in non- versioned library, 'extraFancy", ocalized for locale "zh"	zh/extraFancy/menu-bar.css/2_4.css
ja	mild	0_1	ajaxTransa ction.js		Non-versioned script resource called, 'ajaxTransaction. js", in version 0_1 of ibrary called "mild", ocalized for locale "ja"	ja/mild/0_1/ajaxTransaction.js
de_ch	grassy	1_0	pg.png	1_0.png	Version 1_0 of image resource called 'bg.png", in version 1_0 of library called 'grassy" localized for locale 'de ch'	de_ch/grassy/1_0/bg.png/1_0.png

### 2.6.1.4 Libraries of Localized and Versioned Resources

An important feature of the resource handler is the ability for resources to be localized, versioned, and collected into libraries. The localization and versioning scheme is completely hidden behind the API of ResourceHandler and Resource and is not exposed in any way to the JSF run-time.

[P1-start resource versioning] The default implementation of ResourceHandler.createResource(), for all variants of that method, must implement the following to discover which actual resource will be encapsulated within the returned Resource instance. An implementation may perform caching of the resource metadata to improve performance if the ProjectStage is ProjectStage.Production.

Using the *resourceName* and *libraryName* arguments to createResource(), and the resource packaging scheme specified in Section 2.6.1.1 "Packaging Resources into the Web Application Root", Section 2.6.1.2 "Packaging Resources into the Classpath", and Section 2.6.1.3 "Resource Identifiers", discover the file or entry that contains the bytes of the resource. If there are multiple versions of the same library, and *libraryVersion* is not specified, the library with the highest version is chosen. If there are multiple versions of the same resource, and *resourceVersion* is not specified, the resource with the highest version is chosen. The algorithm is specified in pseudocode.

```
function createResource(resourceName, libraryName) {
   var resource = null;
   var resourceId = null;
   for (var contract : getLibraryContracts()) {
       resourceId = deriveResourceIdConsideringResourceLoaders(contract, resourceName,
libraryName)
       if (null != resourceId) {
           resource = create the resource using the resourceId;
           return resource;
       }
    }
   // try without a contract
   resourceId = deriveResourceIdConsideringResourceLoaders(null, resourceName,
libraryName)
   if (null != resourceId) {
       resource = create the resource using the resourceId;
   return resource;
function deriveResourceIdConsideringResourceLoaders(contract, resourceName, libraryName)
   var prefix = web app root resource prefix;
```

```
var resourceLoader = web app resource loader;
    // these are shorthand for the prefix and resource loading
    // facility specified in Section 2.6.1.1. They are
    // not actual API per se.
    var resourceId = deriveResourceIdConsideringLocalePrefix(contract, prefix,
resourceLoader, resourceName, libraryName);
   if (null == resourceId) {
       prefix = classpath resource prefix;
       resourceLoader = classpath resource loader;
       // these are shorthand for the prefix and resource
        // loading facility specified in Section 2.6.1.2. They are
        // not actual API per se.
        resourceId = deriveResourceIdConsideringLocalePrefix(contract, prefix,
resourceLoader, resourceName, libraryName);
   return resourceId;
}
function deriveResourceIdConsideringLocalePrefix(contract, prefix, resourceLoader,
resourceName, libraryName) {
   var localePrefix = getLocalePrefix();
   var result = deriveResourceId(contract, prefix, resourceLoader, resourceName,
libraryName, localePrefix);
    // If the application has been configured to have a localePrefix, and the resource
    // is not found, try to find it again, without the localePrefix.
   if (null == result && null != localePrefix) {
       result = deriveResourceId(contract, prefix, resourceLoader, resourceName,
libraryName, null);
   return result;
}
function deriveResourceId(contract, prefix, resourceLoader,
                         resourceName, libraryName, localePrefix) {
   var resourceVersion = null;
   var libraryVersion = null;
   var resourceId;
    if (null != localePrefix) {
        prefix = localePrefix + '/' + prefix;
   if (null != contract) {
       prefix = contract + '/' + prefix;
    }
   if (null != libraryName) {
       // actual argument is resourcesInContractInJar/resources/resourcesInContractInJar
       var libraryPaths = resourceLoader.getResourcePaths(
           prefix + '/' + libraryName);
        if (null != libraryPaths && !libraryPaths.isEmpty()) {
           libraryVersion = // execute the comment
            // Look in the libraryPaths for versioned libraries.
            // If one or more versioned libraries are found, take
           // the one with the highest version number as the value
           // of libraryVersion. If no versioned libraries
           // are found, let libraryVersion remain null.
        }
```

```
if (null != libraryVersion) {
            libraryName = libraryName + '/' + libraryVersion;
        var resourcePaths = resourceLoader.getResourcePaths(
           prefix + '/' + libraryName + '/' + resourceName);
        if (null != resourcePaths && !resourcePaths.isEmpty()) {
           resourceVersion = // execute the comment
            // Look in the resourcePaths for versioned resources.
            // If one or more versioned resources are found, take
           // the one with the "highest� version number as the value
            // of resourceVersion. If no versioned libraries
            // are found, let resourceVersion remain null.
        if (null != resourceVersion) {
           resourceId = prefix + '/' + libraryName + '/' +
               resourceName + '/' + resourceVersion;
        else {
           resourceId = prefix + '/' + libraryName + '/' + resourceName;
    } // end of if (null != libraryName)
   else {
        // libraryName == null
        var resourcePaths = resourceLoader.getResourcePaths(
            prefix + '/' + resourceName);
        if (null != resourcePaths && !resourcePaths.isEmpty()) {
           resourceVersion = // execute the comment
            // Look in the resourcePaths for versioned resources.
            // If one or more versioned resources are found, take
            // the one with the "highest� version number as the value
            // of resourceVersion. If no versioned libraries
           // are found, let resourceVersion remain null.
        if (null != resourceVersion) {
           resourceId = prefix + '/' + resourceName + '/' +
                resourceVersion;
        } else {
            resourceId = prefix + '/' + resourceName;
    } // end of else, when libraryName == null
   return resourceId;
}
function getLocalePrefix() {
   var localePrefix;
   var appBundleName = facesContext.application.messageBundle;
   if (null != appBundleName) {
        var locale =
            // If there is a viewRoot on the current facesContext, use its locale.
            // Otherwise, use the locale of the application's ViewHandler
            ResourceBundle appBundle = ResourceBundle.getBundle(
                appBundleName, locale);
        localePrefix = appBundle.getString(ResourceHandler. LOCALE PREFIX);
    // Any MissingResourceException instances that are encountered
    // in the above code must be swallowed by this method, and null
   // returned:
   return localePrefix;
}
```

[P1-end]

## 2.6.2 Rendering Resources

Resources such as images, stylesheets and scripts use the resource handling mechanism as outlined in Section 2.6.1 "Packaging Resources". So, for example:

```
<h:graphicImage name="Planets.gif" library="images"/>
<h:graphicImage value="#{resource['images:Planets.gif']}"/>
```

These entries render exactly the same markup. In addition to using the name and library attributes, stylesheet and script resources can be "relocated" to other parts of the view. For example, we could specify that a script resource be rendered within an HTML "head", "body" or "form" element in the page.

### 2.6.2.1 Relocatable Resources

Relocatable resources are resources that can be told where to render themselves, and this rendered location may be different than the resource tag placement in the view. For example, a portion of the view may be described in the view declaration language as follows:

The <h:outputScript> tag refers to the renderer, ScriptRenderer, that listens for PostAddToViewEvent event types:

```
@ListenerFor(facesEventClass=PostAddToViewEvent.class,
sourceClass=UIOutput.class)
public class ScriptRenderer extends Renderer implements
ComponentSystemEventListener {...
```

Refer to Section 3.4 "Event and Listener Model". When the component for this resource is added to the view, the ScriptRenderer processEvent method adds the component to a facet (named by the target attribute) under the view root. using the UIViewRoot component resource methods as described in Section 4.1.19.3 "Methods".

The <h:head> and <h:body> tags refer to the renderers HeadRenderer and BodyRenderer respectively. They are described in the Standard HTML Renderkit documentation referred to in Section 8.6 "Standard HTML RenderKit Implementation". During the rendering phase, the encode methods for these renderers render the HTML "head" and "body" elements respectively. Then they render all component resources under the facet child (named by target) under the UIViewRoot using the UIViewRoot component resource methods as described in Section 4.1.19.3 "Methods".

Existing component libraries (with existing head and body components), that want to use this resource loading feature must follow the rendering requirements described in Section 8.6 "Standard HTML RenderKit Implementation".

## 2.6.2.2 Resource Rendering Using Annotations

Components and renderers may be declared as requiring a resource using the @ResourceDependency annotation. The implementation must scan for the presence of this annotation on the component that was added to the List of child components. Check for the presence of the annotation on the renderer for this component (if there is a renderer for the component). The annotation check must be done immediately after the component is added to the List. Refer to Section 3.1.7 "Component Tree Manipulation" for detailed information.

# 2.7 Resource Library Contracts

[P1-start\_contract\_packaging] A resource library contract is a resource library, as specified in the preceding section, except that instead of residing in the resources directory of the web-app root, or in the META-INF/resources JAR entry name in a JAR file, it resides in the contracts directory of the web-app root, or in the META-INF/contracts JAR entry name in a JAR file. When packaged in a JAR file, there is one additional packaging requirement: each resource library contract in the JAR must have a marker file. The name of the file is given by the value of the symbolic constant javax.faces.application.ResourceHandler.RESOURCE\_CONTRACT\_XML. This may be a zero length file, though future versions of the specification may use the file to declare the usage contract. [P1-end] The requirement to have a marker file enables implementations to optimize for faster deployment while still enabling automatic discovery of the available contracts.

Following is a listing of the entries in a JAR file containing two resource library contracts.

```
META-INF/contracts/
siteLayout/
javax.faces.contract.xml
topNav_template.xhtml
leftNav_foo.xhtml
styles.css
script.js
background.png
subSiteLayout/
javax.faces.contract.xml
sub_template.xhtml
```

All of the other packaging, encoding and decoding requirements are the same as for resource libraries.

See Section 10.1.3 "Resource Library Contracts Background" for a non-normative overview of the feature, including a brief usage example.

# User Interface Component Model

A JSF user interface component is the basic building block for creating a JSF user interface. A particular component represents a configurable and reusable element in the user interface, which may range in complexity from simple (such as a button or text field) to compound (such as a tree control or table). Components can optionally be associated with corresponding objects in the data model of an application, via *value expressions*.

JSF also supports user interface components with several additional helper APIs:

- Converters—Pluggable support class to convert the markup value of a component to and from the corresponding type in the model tier.
- Events and Listeners—An event broadcast and listener registration model based on the design patterns of the JavaBeans Specification, version 1.0.1.
- Validators—Pluggable support classes that can examine the local value of a component (as received in an incoming request) and ensure that it conforms to the business rules enforced by each Validator. Error messages for validation failures can be generated and sent back to the user during rendering.

The user interface for a particular page of a JSF-based web application is created by assembling the user interface components for a particular request or response into a view. The view is a tree of classes that implement UIComponent. The components in the tree have parent-child relationships with other components, starting at the root element of the tree, which must be an instance of UIViewRoot. Components in the tree can be anonymous or they can be given a component identifier by the framework user. Components in the tree can be located based on component identifiers, which must be unique within the scope of the nearest ancestor to the component that is a naming container. For complex rendering scenarios, components can also be attached to other components as facets.

This chapter describes the basic architecture and APIs for user interface components and the supporting APIs.

# 3.1 UIComponent and UIComponentBase

The base abstract class for all user interface components is <code>javax.faces.component.UIComponent</code>. This class defines the state information and behavioral contracts for all components through a Java programming language API, which means that components are independent of a rendering technology such as JavaServer Pages (JSP). A standard set of components (described in Chapter 4 "Standard User Interface Components") that add specialized properties, attributes, and behavior, is also provided as a set of concrete subclasses.

Component writers, tool providers, application developers, and JSF implementors can also create additional UIComponent implementations for use within a particular application. To assist such developers, a convenience subclass, javax.faces.component.UIComponentBase, is provided as part of JSF. This class provides useful default implementations of nearly every UIComponent method, allowing the component writer to focus on the unique characteristics of a particular UIComponent implementation.

The following subsections define the key functional capabilities of JSF user interface components.

## 3.1.1 Component Identifiers

```
public String getId();
public void setId(String componentId);
```

[N/T-start may-component-identifier] Every component may be named by a *component identifier* that must conform to the following rules:

- 7 They must start with a letter (as defined by the Character.isLetter() method).
- Subsequent characters must be letters (as defined by the Character.isLetter() method), digits as defined by the Character.isDigit() method, dashes ('-'), or underscores ('\_').

[P1-end] To minimize the size of responses generated by JavaServer Faces, it is recommended that component identifiers be as short as possible.

If a component has been given an identifier, it must be unique in the namespace of the closest ancestor to that component that is a NamingContainer (if any).

# 3.1.2 Component Type

While not a property of UIComponent, the component-type is an important piece of data related to each UIComponent subclass that allows the Application instance to create new instances of UIComponent subclasses with that type. Please see Section 7.1.12 "Object Factories" for more on component-type.

Component types starting with "javax.faces." are reserved for use by the JSF specification.

## 3.1.3 Component Family

```
public String getFamily();
```

Each standard user interface component class has a standard value for the component family, which is used to look up renderers associated with this component. Subclasses of a generic UIComponent class will generally inherit this property from its superclass, so that renderers who only expect the superclass will still be able to process specialized subclasses.

Component families starting with "javax.faces." are reserved for use by the JSF specification.

## 3.1.4 ValueExpression properties

Properties and attributes of standard concrete component classes may be *value expression enabled*. This means that, rather than specifying a literal value as the parameter to a property or attribute setter, the caller instead associates a ValueExpression (see Section 5.8.3 "ValueBinding") whose getValue() method must be called (by the property getter) to return the actual property value to be returned if no value has been set via the corresponding property setter. If a property or attribute value has been set, that value must be returned by the property getter (shadowing any associated value binding expression for this property).

Value binding expressions are managed with the following method calls:

```
public ValueExpression getValueExpression(String name);
public void setValueExpression(String name, ValueExpression expression);
```

where name is the name of the attribute or property for which to establish the value expression. [P1-start setValueExpression rules] The implementation of setValueExpression must detemine if the expression is a literal by calling ValueExpression.isLiteralText() on the expression argument. If the expression argument is literal text, then ValueExpression.getValue() must be called on the expression argument. The result must be used as the value argument, along with the name argument to this component's getAttributes().put(name, value) method call. [P1-end] [P1-start which properties are value expression enabled] For the standard component classes defined by this specification, all attributes, and all properties other than id, parent, action, listener, actionListener, valueChangeListener, and validator are value expression enabled. The action, listener, actionListener, valueChangeListener, and validator attributes are method expression enabled.[P1-end]

In previous versions of this specification, this concept was called "value binding". Methods and classes referring to this concept are deprecated, but remain implemented to preserve backwards compatibility.

```
public ValueBinding getValueBinding(String name);
public void setValueBinding(String name, ValueBinding binding);
```

Please consult the javadoc for these methods to learn how they are implemented in terms of the new "value expression" concept.

## 3.1.5 Component Bindings

A component binding is a special value expression that can be used to facilitate "wiring up" a component instance to a corresponding property of a JavaBean that is associated with the page, and wants to manipulate component instances programatically. It is established by calling setValueExpression() (see Section 3.1.4 "ValueExpression properties") with the special property name binding.

The specified ValueExpression must point to a read-write JavaBeans property of type UIComponent (or appropriate subclass). Such a component binding is used at two different times during the processing of a Faces Request:

- P3-start how a component binding is used from a JSP page] When a component instance is first created (typically by virtue of being referenced by a UIComponentELTag in a JSP page), the JSF implementation will retrieve the ValueExpression for the name binding, and call getValue() on it. If this call returns a non-null UIComponent value (because the JavaBean programmatically instantiated and configured a component already), that instance will be added to the component tree that is being created. If the call returns null, a new component instance will be created, added to the component tree, and setValue() will be called on the ValueExpression (which will cause the property on the JavaBean to be set to the newly created component instance). [P3-end]
- P1-start how a component binding is used when restoring the tree]When a component tree is recreated during the Restore View phase of the request processing lifecycle, for each component that has a ValueExpression associated with the name "binding", setValue() will be called on it, passing the recreated component instance.

  [P1-end]

Component bindings are often used in conjunction with JavaBeans that are dynamically instantiated via the Managed Bean Creation facility (see *Section 5.8.1 "VariableResolver and the Default VariableResolver"*). If application developers place managed beans that are pointed at by component binding expressions in any scope other than request

scope, the system cannot behave correctly. This is because placing it in a scope wider than request scope would require thread safety, since UIComponent instances depend on running inside of a single thread. There are also potentially negative impacts on memory management when placing a component binding in "session" or "view" scopes.

### 3.1.6 Client Identifiers

Client identifiers are used by JSF implementations, as they decode and encode components, for any occasion when the component must have a client side name. Some examples of such an occasion are:

- ? to name request parameters for a subsequent request from the JSF-generated page.
- ? to serve as anchors for client side scripting code.
- to serve as anchors for client side accessibility labels.

```
public String getClientId(FacesContext context);
protected String getContainerClientId(FacesContext context);
```

The client identifier is derived from the component identifier (or the result of calling UIViewRoot.createUniqueId() if there is not one), and the client identifier of the closest parent component that is a NamingContainer according to the algorithm specified in the javadoc for UIComponent.getClientId(). The Renderer associated with this component, if any, will then be asked to convert this client identifier to a form appropriate for sending to the client. The value returned from this method must be the same throughout the lifetime of the component instance unless setId() is called, in which case it will be recalculated by the next call to getClientId().

## 3.1.7 Component Tree Manipulation

```
public UIComponent getParent();
public void setParent(UIComponent parent);
```

Components that have been added as children of another component can identify the parent by calling the getParent method. For the root node component of a component tree, or any component that is not part of a component tree, getParent will return null. In some special cases, such as transient components, it is possible that a component in the tree will return null from getParent(). The setParent() method should only be called by the List instance returned by calling the getChildren() method, or the Map instance returned by calling the getFacets() method, when child components or facets are being added, removed, or replaced.

```
public List<UIComponent> getChildren();
```

Return a mutable List that contains all of the child UIComponents for this component instance. [P1-start requirements of UIComponent.getChildren()] The returned List implementation must support all of the required and optional methods of the List interface, as well as update the parent property of children that are added and removed, as described in the Javadocs for this method. [P1-end] Note that the add() methods have a special requirement to cause the PostAddToViewEvent method to be fired, as well as the processing of the ResourceDependency annotation. See the javadocs for getChildren() for details.

```
public int getChildCount();
```

A convenience method to return the number of child components for this component. [P2-start UIComponent.getChildCount requirements.] If there are no children, this method must return 0. The method must not cause the creation of a child component list, so it is preferred over calling getChildren().size() when there are no children. [P2-end]

## 3.1.8 Component Tree Navigation

```
public UIComponent findComponent(String expr);
```

Search for and return the UIComponent with an id that matches the specified search expression (if any), according to the algorithm described in the Javadocs for this method.

```
public Iterator<UIComponent> getFacetsAndChildren();
```

Return an immutable Iterator over all of the facets associated with this component (in an undetermined order), followed by all the child components associated with this component (in the order they would be returned by getChildren())..

```
public boolean invokeOnComponent(FacesContext context, String
clientId, ContextCallback callback) throws FacesException;
```

Starting at this component in the view, search for the UIComponent whose <code>getClientId()</code> method returns a String that exactly matches the argument <code>clientId</code> using the algorithm specified in the Javadocs for this method. If such a UIComponent is found, call the <code>invokeContextCallback()</code> method on the argument <code>callback</code> passing the current <code>FacesContext</code> and the found UIComponent. Upon normal return from the callback, return <code>true</code> to the caller. If the callback throws an exception, it must be wrapped inside of a <code>FacesException</code> and re-thrown. If no such UIComponent is found, return <code>false</code> to the caller.

Special consideration should be given to the implementation of invokeOnComponent() for UIComponent classes that handle iteration, such as UIData. Iterating components manipulate their own internal state to handle iteration, and doing so alters the clientIds of components nested within the iterating component. Implementations of invokeOnComponent() must guarantee that any state present in the component or children is restored before returning. Please see the Javadocs for UIData.invokeOnComponent() for details.

The ContextCallback interface is specified as follows...

Please consult the Javadocs for more details on this interface.

```
public static UIComponent getCurrentComponent(FacesContext
context);
```

Returns the UIComponent instance that is currently being processed.

```
public static UIComponent
getCurrentCompositeComponent(FacesContext context);
```

Returns the closest ancestor component relative to getCurrentComponent that is a composite component, or null if no such component is exists.

Uses the visit API introduced in version 2 of the specification to perform a flexible and customizable visit of the tree from this instance and its children. Please see the package description for the package javax.faces.component.visit for the normative specification.

## 3.1.9 Facet Management

JavaServer Faces supports the traditional model of composing complex components out of simple components via parent-child relationships that organize the entire set of components into a tree, as described in Section 3.1.7 "Component Tree Manipulation". However, an additional useful facility is the ability to define particular subordinate components that have a specific *role* with respect to the owning component, which is typically independent of the parent-child relationship. An example might be a "data grid" control, where the children represent the columns to be rendered in the grid. It is useful to be able to identify a component that represents the column header and/or footer, separate from the usual child collection that represents the column data.

To meet this requirement, JavaServer Faces components offer support for *facets*, which represent a named collection of subordinate (but non-child) components that are related to the current component by virtue of a unique *facet name* that represents the role that particular component plays. Although facets are not part of the parent-child tree, they participate in request processing lifecycle methods, as described in Section 3.1.14 "Lifecycle Management Methods".

```
public Map<String, UIComponent> getFacets();
```

Return a mutable Map representing the facets of this UIComponent, keyed by the facet name.

```
public UIComponent getFacet(String name);
```

A convenience method to return a facet value, if it exists, or null otherwise. If the requested facet does not exist, no facets Map must not be created, so it is preferred over calling getFacets().get() when there are no Facets.

For easy use of components that use facets, component authors may include type-safe getter and setter methods that correspond to each named facet that is supported by that component class. For example, a component that supports a header facet of type UIHeader should have methods with signatures and functionality as follows:

```
public UIHeader getHeader() {
   return ((UIHeader) getFacet("header");
}

public void setHeader(UIHeader header) {
   getFacets().put("header", header);
}
```

## 3.1.10 Managing Component Behavior

UIComponentBase provides default implementations for the methods from the javax.faces.component.behavior.BehaviorHolder interface.UIComponentBase does not implement the javax.faces.component.behavior.BehaviorHolder interface, but it provides the default implementations to simplify subclass implementations. Refer to Section 3.7 "Component Behavior Model" for more information.

```
public void addBehavior(String eventName, Behavior behavior)
```

This method attaches a Behavior to the component for the specified eventName. The eventName must be one of the values in the Collection returned from getEventNames(). For example, it may be desired to have some behavior defined when a "click" event occurs. The behavior could be some client side behavior in the form of a script executing, or a server side listener executing.

```
public Collection<String> getEventNames()
```

Returns the logical event names that can be associated with behavior for the component.

```
public Map<String, List<Behavior>> getBehaviors()
```

Returns a Map defining the association of events and behaviors. They keys in the Map are event names.

```
public String getDefaultEventName()
```

Returns the default event name (if any) for the component.

## 3.1.11 Generic Attributes

```
public Map<String, Object> getAttributes();
```

The render-independent characteristics of components are generally represented as JavaBean component properties with getter and setter methods (see Section 3.1.12 "Render-Independent Properties"). In addition, components may also be associated with generic attributes that are defined outside the component implementation class. Typical uses of generic attributes include:

- ? Specification of render-dependent characteristics, for use by specific Renderers.
- ? General purpose association of application-specific objects with components.

The attributes for a component may be of any Java programming language object type, and are keyed by attribute name (a String). However, see Section 7.8.2 "State Saving Alternatives and Implications" for implications of your application's choice of state saving method on the classes used to implement attribute values.

Attribute names that begin with javax.faces are reserved for use by the JSF specification. Names that begin with javax are reserved for definition through the Java Community Process. Implementations are not allowed to define names that begin with javax.

[P1-start attribute property transparency rules] The Map returned by getAttributes () must also support attribute-property transparency, which operates as follows:

- When the <code>get()</code> method is called, if the specified attribute name matches the name of a readable JavaBeans property on the component implementation class, the value returned will be acquired by calling the appropriate property getter method, and wrapping Java primitive values (such as int) in their corresponding wrapper classes (such as <code>java.lang.Integer</code>) if necessary. If the specified attribute name does not match the name of a readable JavaBeans property on the component implementation class, consult the internal data-structure to in which generic attributes are stored. If no entry exists in the internal data-structure, see if there is a <code>ValueExpression</code> for this attribute name by calling <code>getValueExpression()</code>, passing the attribute name as the key. If a <code>ValueExpression</code> exists, call <code>getValue()</code> on it, returning the result. If an <code>ElException</code> is thrown wrap it in a <code>FacesException</code> and re-throw it.
- When the put () method is called, if the specified attribute name matches the name of a writable JavaBeans property on the component implementation class, the appropriate property setter method will be called. If the specified attribute name does not match the name of a writable JavaBeans property, simply put the value in the data-structure for generic attributes.
- When the remove () method is called, if the specified attribute name matches the name of a JavaBeans property on the component, an IllegalArgumentException must be thrown.
- When the containsKey() method is called, if the specified attribute name matches the name of a JavaBeans property, return false. Otherwise, return true if and only if the specified attribute name exists in the internal data-structure for the generic attributes.

The Map returned by getAttributes () must also conform to the entire contract for the Map interface. [P1-end]

### 3.1.11.1 Special Attributes

### **UIComponent Constants**

```
public static final String CURRENT_COMPONENT =
  "javax.faces.component.CURRENT_COMPONENT";
```

This is used as a key in the FacesContext attributes Map to indicate the component that is currently being processed.

```
public static final String CURRENT_COMPOSITE_COMPONENT =
"javax.faces.component.CURRENT_COMPOSITE_COMPONENT";
```

This is used as a key in the FacesContext attributes Map to indicate the composite component that is currently being processed.

```
public static final String BEANINFO_KEY =
  "javax.faces.component.BEANINFO_KEY";
```

This is a key in the component attributes Map whose value is a java.beans.BeanInfo describing the composite component.

```
public static final String FACETS_KEY =
"javax.faces.component.FACETS_KEY";
```

This is a key in the composite component BeanDescriptor whose value is a Map<PropertyDescriptor> that contains meta-information for the declared facets for the composite component.

```
public static final String COMPOSITE_COMPONENT_TYPE_KEY =
"javax.faces.component.COMPOSITE_COMPONENT_TYPE";
```

This is a key in the composite component BeanDescriptor whose value is a ValueExpression that evaluates to the component-type of the composite component root.

```
public static final String COMPOSITE_FACET_NAME =
"javax.faces.component.COMPOSITE_FACET_NAME";
```

This is a key in the Map<PropertyDescriptor> that is returned by using the key FACETS\_KEY. The value of this constant is also used as the key in the Map returned from getFacets(). In this case, the value of this key is the facet (the UIPanel) that is the parent of all the components in the composite implementation section of the composite component VDL file.

Refer to the javax.faces.component.UIComponent Javadocs for more detailed information.

## 3.1.12 Render-Independent Properties

The render-independent characteristics of a user interface component are represented as JavaBean component properties, following JavaBeans naming conventions. Specifically, the method names of the getter and/or setter methods are determined using standard JavaBeans component introspection rules, as defined by java.beans.Introspector. The render-independent properties supported by all UIComponents are described in the following table:

Name	Access	Туре	Description
id	RW	String	The component identifier, as described in Section 3.1.1 "Component Identifiers".
parent	RW	UIComponent	The parent component for which this component is a child or a facet.
rendered	RW	boolean	A flag that, if set to true, indicates that this component should be processed during all phases of the request processing lifecycle. The default value is "true".
rendererType	RW	String	Identifier of the Renderer instance (from the set of Renderer instances supported by the RenderKit associated with the component tree we are processing. If this property is set, several operations during the request processing lifecycle (such as decode and the encodeXxx family of methods) will be delegated to a Renderer instance of this type. If this property is not set, the component must implement these methods directly.
rendersChildr en	RO	boolean	A flag that, if set to true, indicates that this component manages the rendering of all of its children components (so the JSF implementation should not attempt to render them). The default implementation in UIComponentBase delegates this setting to the associated Renderer, if any, and returns false otherwise.
transient	RW	boolean	A flag that, if set to true, indicates that this component must not be included in the state of the component tree. The default implementation in UIComponentBase returns false for this property.

The method names for the render-independent property getters and setters must conform to the design patterns in the JavaBeans specification. See Section 7.8.2 "State Saving Alternatives and Implications" for implications of your application's choice of state saving method on the classes used to implement property values.

### 3.1.13 Component Specialization Methods

The methods described in this section are called by the JSF implementation during the various phases of the request processing lifecycle, and may be overridden in a concrete subclass to implement specialized behavior for this component.

```
public boolean broadcast(FacesEvent event) throws
AbortProcessingException;
```

The broadcast () method is called during the common event processing (see Section 2.3 "Common Event Processing") at the end of several request processing lifecycle phases. For more information about the event and listener model, see Section 3.4 "Event and Listener Model". Note that it is not necessary to override this method to support additional event types.

```
public void decode (FacesContext context);
```

This method is called during the Apply Request Values phase of the request processing lifecycle, and has the responsibility of extracting a new local value for this component from an incoming request. The default implementation in UIComponentBase delegates to a corresponding Renderer, if the rendererType property is set, and does nothing otherwise.

Generally, component writers will choose to delegate decoding and encoding to a corresponding Renderer by setting the rendererType property (which means the default behavior described above is adequate).

```
public void encodeAll(FacesContext context) throws IOException
public void encodeBegin (FacesContext context) throws IOException;
public void encodeChildren(FacesContext context) throws
IOException;
public void encodeEnd(FacesContext context) throws IOException;
```

These methods are called during the *Render Response* phase of the request processing lifecycle. encodeAll() will cause this component and all its children and facets that return true from isRendered () to be rendered, regardless of the value of the getRendersChildren() return value, encodeBegin(), encodeChildren(), and encodeEnd () have the responsibility of creating the response data for the beginning of this component, this component's children (only called if the rendersChildren property of this component is true), and the ending of this component, respectively. Typically, this will involve generating markup for the output technology being supported, such as creating an HTML <input> element for a UIInput component. For clients that support it, the encode methods might also generate client-side scripting code (such as JavaScript), and/or stylesheets (such as CSS). The default implementations in UIComponentBase encodeBegin() and encodeEnd() delegate to a corresponding Renderer, if the rendererType property is true, and do nothing otherwise. [P1-start-comp-special] The default implementation in UIComponentBase encodeChildren() must iterate over its children and call encodeAll() for each child component. encodeBegin() must publish a PreRenderComponentEvent. [P1-end]

Generally, component writers will choose to delegate encoding to a corresponding Renderer, by setting the rendererType property (which means the default behavior described above is adequate).

```
public void queueEvent(FacesEvent event);
```

Enqueue the specified event for broadcast at the end of the current request processing lifecycle phase. Default behavior is to delegate this to the queueEvent() of the parent component, normally resulting in broadcast via the default behavior in the UIViewRoot lifecycle methods.

The component author can override any of the above methods to customize the behavior of their component.

## 3.1.14 Lifecycle Management Methods

The following methods are called by the various phases of the request processing lifecycle, and implement a recursive tree walk of the components in a component tree, calling the component specialization methods described above for each component. These methods are not generally overridden by component writers, but doing so may be useful for some advanced component implementations. See the javadocs for detailed information on these methods

In order to support the "component" implicit object (See Section 5.6.2.1 "Implicit Object ELResolver for Facelets and Programmatic Access"), the following methods have been added to UIComponent

```
protected void pushComponentToEL(FacesContext context);
protected void popComponentFromEL(FacesContext context)
```

pushComponentToEL() and popComponentFromEL() must be called inside each of the lifecycle management methods in this section as specified in the javadoc for that method.

```
public void processRestoreState(FacesContext context, Object
state);
```

Perform the component tree processing required by the *Restore View* phase of the request processing lifecycle for all facets of this component, all children of this component, and this component itself.

```
public void processDecodes(FacesContext context);
```

Perform the component tree processing required by the *Apply Request Values* phase of the request processing lifecycle for all facets of this component, all children of this component, and this component itself

```
public void processValidators(FacesContext context);
```

Perform the component tree processing required by the *Process Validations* phase of the request processing lifecycle for all facets of this component, all children of this component, and this component itself.

```
public void processUpdates(FacesContext context);
```

Perform the component tree processing required by the *Update Model Values* phase of the request processing lifecycle for all facets of this component, all children of this component, and this component itself.

```
public void processSaveState(FacesContext context);
```

Perform the component tree processing required by the state saving portion of the *Render Response* phase of the request processing lifecycle for all facets of this component, all children of this component, and this component itself.

#### **Utility Methods** 3.1.15

```
protected FacesContext getFacesContext();
```

Return the FacesContext instance for the current request.

```
protected Renderer getRenderer (FacesContext context);
```

Return the Renderer that is associated this UIComponent, if any, based on the values of the family and rendererType properties currently stored as instance data on the UIComponent.

```
protected void addFacesListener(FacesListener listener);
protected void removeFacesListener(FacesListener listener);
```

These methods are used to register and deregister an event listener. They should be called only by a public addXxxListener() method on the component implementation class, which provides typesafe listener registration.

```
public Map<String, String> getResourceBundleMap();
```

Return a Map of the ResourceBundle for this component. Please consult the Javadocs for more information.

### 3.2 Component Behavioral Interfaces

In addition to extending UIComponent, component classes may also implement one or more of the behavioral interfaces described below. Components that implement these interfaces must provide the corresponding method signatures and implement the described functionality.

### ActionSource 3.2.1

The ActionSource interface defines a way for a component to indicate that wishes to be a source of ActionEvent events, including the ability invoke application actions (see Section 7.3 "Application Actions") via the default ActionListener facility (see Section 7.1.1 "ActionListener Property").

### 3.2.1.1 **Properties**

The following render-independent properties are added by the ActionSource interface:

Name	Access	Туре	Description
action	RW	MethodBindi ng	DEPRECATED A MethodBinding (see Section 5.8.4 "MethodBinding") that must (if non-null) point at an action method (see Section 7.3 "Application Actions"). The specified method will be called during the Apply Request Values or Invoke Application phase of the request processing lifecycle, as described in Section 2.2.5 "Invoke Application". This method is replaced by the actionExpression property on ActionSource2. See the javadocs for the backwards compatibility implementation strategy.
actionListener	RW	MethodBinding	DEPRECATED A MethodBinding (see Section 5.8.4 "MethodBinding") that (if non-null) must point at a method accepting an ActionEvent, with a return type of void. Any ActionEvent that is sent by this ActionSource will be passed to this method along with the processAction() method of any registered ActionListeners, in either Apply Request Values or Invoke Application phase, depending upon the state of the immediate property. See the javadocs for the backwards compatibility implementation strategy.
immediate	RW	boolean	A flag indicating that the default ActionListener should execute immediately (that is, during the <i>Apply Request Values</i> phase of the request processing lifecycle, instead of waiting for <i>Invoke Application</i> phase). The default value of this property must be false.

#### 3.2.1.2 Methods

 ${\tt ActionSource} \ adds \ no \ new \ processing \ methods.$ 

#### 3.2.1.3 **Events**

A component implementing ActionSource is a source of ActionEvent events. There are three important moments in the lifetime of an ActionEvent:

- when an the event is created
- when the event is queued for later processing
- when the listeners for the event are notified

ActionEvent creation occurs when the system detects that the component implementing ActionSource has been activated. For example, a button has been pressed. This happens when the decode () processing of the *Apply Request Values* phase of the request processing lifecycle detects that the corresponding user interface control was activated.

ActionEvent queueing occurs immediately after the event is created.

Event listeners that have registered an interest in ActionEvents fired by this component (see below) are notified at the end of the *Apply Request Values* or *Invoke Application* phase, depending upon the immediate property of the originating UICommand.

ActionSource includes the following methods to register and deregister ActionListener instances interested in these events. See Section 3.4 "Event and Listener Model" for more details on the event and listener model provided by JSF.

```
public void addActionListener(ActionListener listener);
public void removeActionListener(ActionListener listener);
```

In addition to manually registered listeners, the JSF implementation provides a default ActionListener that will process ActionEvent events during the *Apply Request Values* or *Invoke Application* phases of the request processing lifecycle. See Section 2.2.5 "Invoke Application" for more information.

## 3.2.2 ActionSource2

The ActionSource2 interface extends ActionSource and provides a JavaBeans property analogous to the action property on ActionSource. This allows the ActionSource concept to leverage the new Unified EL API.

## 3.2.2.1 Properties

The following render-independent properties are added by the ActionSource interface:

Name	Access	Туре	Description
actionExpres sion	RW	<pre>javax.el.Me thodExpress ion</pre>	A MethodExpression (see Section 5.8.4 "MethodBinding") that must (if non-null) point at an action method (see Section 7.3 "Application Actions"). The specified method will be called during the <i>Apply Request Values</i> or <i>Invoke Application</i> phase of the request processing lifecycle, as described in Section 2.2.5 "Invoke Application".

### 3.2.2.2 Methods

ActionSource2 adds no new processing methods.

### 3.2.2.3 Events

ActionSource2 adds no new events.

#### NamingContainer 3.2.3

NamingContainer is a marker interface. Components that implement NamingContainer have the property that, for all of their children that have non-null component identifiers, all of those identifiers are unique. This property is enforced by the renderView() method on ViewHandler. In JSP based applications, it is also enforced by the UIComponentELTag. Since this is just a marker interface, there are no properties, methods, or events. Among the standard components, UIForm and UIData implement NamingContainer. See Section 4.1.4 "UIForm" and Section 4.1.3.3 "UIData" for details of how the NamingContainer concept is used in these two cases.

NamingContainer defines a public static final character constant, SEPARATOR CHAR, that is used to separate components of client identifiers, as well as the components of search expressions used by the findComponent() method see (Section 3.1.8 "Component Tree Navigation"). The value of this constant must be a colon character (":").

Use of this separator character in client identifiers rendered by Renderers can cause problems with CSS stylesheets that attach styles to a particular client identifier. For the Standard HTML RenderKit, this issue can be worked around by using the style attribute to specify CSS style values directly, or the styleClass attribute to select CSS styles by class rather than by identifier.

#### 3.2.4 StateHolder

The StateHolder interface is implemented by UIComponent, Converter, FacesListener, and Validator classes that need to save their state between requests. UIComponent implements this interface to denote that components have state that must be saved and restored between requests.

#### 3.2.4.1 **Properties**

The following render-independent properties are added by the StateHolder interface:

Name	Access	Туре	Description
transient	RW	boolean	A flag indicating whether this instance has decided to opt out of having its state information saved and restored. The default value for all standard component, converter, and validator classes that implement StateHolder must be false.

#### 3.2.4.2 Methods

Any class implementing StateHolder must implement both the saveState() and restoreState() methods, since these two methods have a tightly coupled contract between themselves. In other words, if there is an inheritance hierarchy, it is not permissible to have the saveState() and restoreState() methods reside at different levels of the hierarchy.

```
public Object saveState(FacesContext context);
public void restoreState(FacesContext context, Object state)
throws IOException;
```

Gets or restores the state of the instance as a Serializable Object.

If the class that implements this interface has references to Objects which also implement StateHolder (such as a UIComponent with a converter, event listeners, and/or validators) these methods must call the saveState() or restoreState() method on all those instances as well.

Any class implementing StateHolder must have a public no-args constructor.

If the state saving method is server, these methods may not be called.

If the class that implements this interface has references to Objects which do not implement StateHolder, these methods must ensure that the references are preserved. For example, consider class MySpecialComponent, which implements StateHolder, and keeps a reference to a helper class, MySpecialComponentHelper, which does not implement StateHolder. MySpecialComponent.saveState() must save enough information about MySpecialComponentHelper, so that when MySpecialComponent.restoreState() is called, the reference to MySpecialComponentHelper can be restored. The return from saveState() must be Serializable.

Since all of the standard user interface components listed in Chapter 4 "Standard User Interface Components" extend from UIComponent, they all implement the StateHolder interface. In addition, the standard Converter and Validator classes that require state to be saved and restored also implement StateHolder.

### 3.2.4.3 Events

StateHolder does not originate any standard events.

### 3.2.5 PartialStateHolder

PartialStateHolder extends StateHolder and adds a usage contract for components that wish to take part in the partial state saving mechanism introduced in version 2.0. Implementations of this interface should use the javax.faces.component.StateHelper instance returned from UIComponent.getStateHelper() to store stateful component information that otherwise would have been stored as instance variables on the class implementing PartialStateHolder.

### 3.2.5.1 Properties

PartialStateHolder adds no properties to the StateHolder contract

### 3.2.5.2 Methods

The following methods support the partial state saving feature:

```
void clearInitialState();
boolean initialStateMarked();
void markInitialState();
```

These methods allow the state saving feature to determine if the component is in its initial state or not, and to set the flag indicating this condition of existence. The Javadocs for these methods specify the conditions under which these methods are invoked.

#### 3.2.5.3 **Events**

PartialStateHolder does not originate any standard events.

#### ValueHolder 3.2.6

ValueHolder is an interface that may be implemented by any concrete UIComponent that wishes to support a local value, as well as access data in the model tier via a value expression, and support conversion between String and the model tier data's native data type.

#### 3.2.6.1 **Properties**

The following render-independent properties are added by the ValueHolder interface:

Name	Access	Туре	Description
converter	RW	Converter	The Converter (if any) that is registered for this UIComponent.
value	RW	Object	First consult the local value property of this component. If non-null return it. If the local value property is null, see if we have a ValueExpression for the value property. If so, return the result of evaluating the property, otherwise return null.
localValue	RO	Object	allows any value set by calling setValue() to be returned, without potentially evaluating a ValueExpression the way that getValue() will do

Like nearly all component properties, the value property may have a value binding expression (see Section 3.1.4 "ValueExpression properties") associated with it. If present (and if there is no value set directly on this component), such an expression is utilized to retrieve a value dynamically from a model tier object during Render Response Phase of the request processing lifecycle. In addition, for input components, the value expression is used during *Update Model* Values phase (on the subsequent request) to push the possibly updated component value back to the model tier object.

The Converter property is used to allow the component to know how to convert the model type from the String format provided by the Servlet API to the proper type in the model tier.

The Converter property must be inspected for the presence of ResourceDependency and ResourceDependencies annotations as described in the Javadocs for the setConverter method.

#### 3.2.6.2 Methods

ValueHolder adds no methods.

#### 3.2.6.3 **Events**

ValueHolder does not originate any standard events.

### 3.2.7 EditableValueHolder

The EditableValueHolder interface (extends ValueHolder, see Section 3.2.6 "ValueHolder") describes additional features supported by editable components, including ValueChangeEvents and Validators.

#### **Properties** 3.2.7.1

The following render-independent properties are added by the EditableValueHolder interface:

Name	Access	Туре	Description
immediate	RW	boolean	Flag indicating that conversion and validation of this component's value should occur during <i>Apply Request Values</i> phase instead of <i>Process Validations</i> phase.
localValueS et	RW	boolean	Flag indicating whether the value property has been set.
required	RW	boolean	Is the user required to provide a non-empty value for this component? Default value must be false.
submittedVa lue	RW	Object	The submitted, unconverted, value of this component. This property should only be set by the decode() method of this component, or its corresponding Renderer, or by the validate method of this component. This property should only be read by the validate() method of this component.
valid	RW	boolean	A flag indicating whether the local value of this component is valid (that is, no conversion error or validation error has occurred).
validator	RW	MethodBinding	<b>DEPRECATED</b> A MethodBinding that (if not null) must point at a method accepting a FacesContext and a UIInput, with a return type of void. This method will be called during <i>Process Validations</i> phase, after any validators that are externally registered. See the javadocs for the backwards compatibility strategy.
valueChang eListener	RW	MethodBinding	<b>DEPRECATED</b> A MethodBinding that (if not null) must point at a method that accepts a ValueChangeEvent, with a return type of void. The specified method will be called during the <i>Process Validations</i> phase of the request processing lifecycle, after any externally registered ValueChangeListeners. See the javadocs for the backwards compatibility strategy.

#### 3.2.7.2 Methods

The following methods support the validation functionality performed during the *Process Validations* phase of the request processing lifecycle:

public void addValidator(Validator validator); public void removeValidator(Validator validator); The addValidator() and removeValidator() methods are used to register and deregister additional external Validator instances that will be used to perform correctness checks on the local value of this component.

If the validator property is not null, the method it points at must be called by the processValidations() method, after the validate () method of all registered Validators is called.

The addValidator's Validator argument must be inspected for the presense of the ResourceDependency and ResourceDependencies annotations as described in the Javadocs for the addValidator method.

#### 3.2.7.3 **Events**

EditableValueHolder is a source of ValueChangeEvent, PreValidateEvent and PostValidate events. These are emitted during calls to validate(), which happens during the Process Validations phase of the request processing lifecycle. The PreValidateEvent is published immediately before the component gets validated. PostValidate is published after validation has occurred, regardless if the validation was successful or not. If the validation for the component did pass successfully, and the previous value of this component differs from the current value, the ValueChangeEvent is published. The following methods allow listeners to register and deregister for ValueChangeEvents. See Section 3.4 "Event and Listener Model" for more details on the event and listener model provided by JSF.

```
public void addValueChangeListener(ValueChangeListener listener);
public void removeValueChangeListener (ValueChangeListener
listener):
```

In addition to the above listener registration methods, If the valueChangeListener property is not null, the method it points at must be called by the broadcast () method, after the processValueChange () method of all registered ValueChangeListeners is called.

### 3.2.8 SystemEventListenerHolder

Classes that implement this interface agree to maintain a list of SystemEventListener instances for each kind of SystemEvent they can generate. This interface enables arbitrary Objects to act as the source for SystemEvent instances

#### 3.2.8.1 **Properties**

This interface contains no JavaBeans properties

#### 3.2.8.2 Methods

The following method gives the JSF runtime access to the list of listeners stored by this instance.:

```
public List<FacesLifecycleListener>
getListenersForEventClass(Class<? extends SystemEvent>
facesEventClass);
```

During the processing for Application.publishEvent(), if the source argument to that method implements SystemEventListenerHolder, the getListenersForEventClass() method is invoked on it, and each listener in the list is given an opportunity to process the event, as specified in the javadocs for Application.publishEvent().

### 3.2.8.3 Events

While the class that implements SystemEventListenerHolder is indeed a source of events, it is a call to Application.publishEvent() that causes the event to actually be emitted. In the interest of maximum flexibility, this interface does not define how listeners are added, removed, or stored. See Section 3.4 "Event and Listener Model" for more details on the event and listener model provided by JSF.

### 3.2.9 ClientBehaviorHolder

[P1-start-addBehavior] Components must implement the ClientBehaviorHolder interface to add the ability for attaching ClientBehavior instances (see Section 3.7 "Component Behavior Model"). Components that extend UIComponentBase only need to implement the getEventNames() method and specify "implements ClientBehaviorHolder". UIComponentBase provides base implementations for all other methods. [P1-end] The concrete HTML component classes that come with JSF implement the ClientBehaviorHolder interface.

```
public void addClientBehavior(String eventName, ClientBehavior
behavior);
```

Attach a ClientBehavior to a component implementing this ClientBehaviorHolder interface for the specified event. A default implementation of this method is provided in UIComponentBase to make it easier for subclass implementations to add behaviors.

```
public Collection<String> getEventNames();
```

Return a Collection of logical event names that are supported by the component implementing this ClientBehaviorHolder interface. [P1-start-getEventNames]The Collection must be non null and unmodifiable.[P1-end]

```
public Map<String, List<ClientBehavior>> getClientBehaviors();
```

Return a Map containing the event-client behavior association. Each event in the Map may contain one or more ClientBehavior instances that were added via the addClientBehavior() method.

[P1-start-getBehaviors] Each key value in this Map must be one of the event names in the Collection returned from getEventNames().[P1-end]

```
public String getDefaultEventName();
```

Return the default event name for this component behavior if the component defines a default event.

### 3.3 **Conversion Model**

This section describes the facilities provided by JavaServer Faces to support type conversion between server-side Java objects and their (typically String-based) representation in presentation markup.

#### 3.3.1 Overview

A typical web application must constantly deal with two fundamentally different viewpoints of the underlying data being manipulated through the user interface:

- The model view—Data is typically represented as Java programming language objects (often JavaBeans components), with data represented in some native Java programming language datatype. For example, date and time values might be represented in the model view as instances of java.util.Date.
- The presentation view—Data is typically represented in some form that can be perceived or modified by the user of the application. For example, a date or type value might be represented as a text string, as three text strings (one each for month/date/year or one each for hour/minute/second), as a calendar control, associated with a spin control that lets you increment or decrement individual elements of the date or time with a single mouse click, or in a variety of other ways. Some presentation views may depend on the preferred language or locale of the user (such as the commonly used mm/dd/yy and dd/mm/yy date formats, or the variety of punctuation characters in monetary amount presentations for various currencies).

To transform data formats between these views, JavaServer Faces provides an ability to plug-in an optional Converter for each ValueHolder, which has the responsibility of converting the internal data representation between the two views. The application developer attaches a particular Converter to a particular ValueHolder by calling setConverter, passing an instance of the particular converter. A Converter implementation may be acquired from the Application instance (see Section 7.1.12 "Object Factories") for your application.

#### 3.3.2 Converter

JSF provides the javax.faces.convert.Converter interface to define the behavioral characteristics of a Converter. Instances of implementations of this interface are either identified by a converter identifier, or by a class for which the Converter class asserts that it can perform successful conversions, which can be registered with, and later retrieved from, an Application, as described in Section 7.1.12 "Object Factories".

Often, a Converter will be an object that requires no extra configuration information to perform its responsibilities. However, in some cases, it is useful to provide configuration parameters to the Converter (such as a java.text.DateFormat pattern for a Converter that supports java.util.Date model objects). Such configuration information will generally be provided via JavaBeans properties on the Converter instance.

Converter implementations should be programmed so that the conversions they perform are symmetric. In other words, if a model data object is converted to a String (via a call to the getAsString method), it should be possible to call getAsObject and pass it the converted String as the value parameter, and return a model data object that is semantically equal to the original one. In some cases, this is not possible. For example, a converter that uses the formatting facilities provided by the java.text.Format class might create two adjacent integer numbers with no separator in between, and in this case the Converter could not tell which digits belong to which number.

For UIInput and UIOutput components that wish to explicitly select a Converter to be used, a new Converter instance of the appropriate type must be created, optionally configured, and registered on the component by calling setConverter () 1. Otherwise, the JSF implementation will automatically create new instances based on the data type being converted, if such Converter classes have been registered. In either case, Converter implementations need not be threadsafe, because they will be used only in the context of a single request processing thread.

<sup>1.</sup> In a JSP environment, these steps are performed by a custom tag extending ConverterTag.

The following two method signatures are defined by the Converter interface:

```
public Object getAsObject(FacesContext context, UIComponent
component, String value) throws ConverterException;
```

This method is used to convert the presentation view of a component's value (typically a String that was received as a request parameter) into the corresponding model view. It is called during the *Apply Request Values* phase of the request processing lifecycle.

```
public String getAsString(FacesContext context, UIComponent
component, Object value) throws ConverterException;
```

This method is used to convert the model view of a component's value (typically some native Java programming language class) into the presentation view (typically a String that will be rendered in some markup language. It is called during the *Render Response* phase of the request processing lifecycle.

[P1-start-converter-resource] If the class implementing Converter has a ResourceDependency annotation or a ResourceDependencies annotation, the action described in the Javadocs for the Converter interface must be followed when ValueHolder.setConverter is called.[P1-end]

## 3.3.3 Standard Converter Implementations

JSF provides a set of standard Converter implementations. A JSF implementation must register the DateTime and Number converters by name with the Application instance for this web application, as described in the table below. This ensures that the converters are available for subsequent calls to Application.createConverter(). Each concrete implementation class must define a static final String constant CONVERTER\_ID whose value is the standard converter id under which this Converter is registered.

[P1-start standard converters] The following converter id values must be registered to create instances of the specified Converter implementation classes:

- javax.faces.BigDecimal -- An instance of javax.faces.convert.BigDecimalConverter (or a subclass of this class).
- javax.faces.BigInteger -- An instance of javax.faces.convert.BigIntegerConverter (or a subclass of this class).
- parax.faces.Boolean -- An instance of javax.faces.convert.BooleanConverter (or a subclass of this class).
- ? javax.faces.Byte -- An instance of javax.faces.convert.ByteConverter (or a subclass of this class).
- p javax.faces.Character -- An instance of javax.faces.convert.CharacterConverter (or a subclass of this class).
- javax.faces.DateTime -- An instance of javax.faces.convert.DateTimeConverter (or a subclass of this class).
- 1 javax.faces.Double -- An instance of javax.faces.convert.DoubleConverter (or a subclass of this class)
- ? javax.faces.Float -- An instance of javax.faces.convert.FloatConverter (or a subclass of this class).
- ? javax.faces.Integer -- An instance of javax.faces.convert.IntegerConverter (or a subclass of this class).
- igurant faces. Long -- An instance of javax.faces.convert.LongConverter (or a subclass of this class).
- javax.faces.Number -- An instance of javax.faces.convert.NumberConverter (or a subclass of this class).

a javax.faces.Short -- An instance of javax.faces.convert.ShortConverter (or a subclass of this class).

[P1-end] See the Javadocs for these classes for a detailed description of the conversion operations they perform, and the configuration properties that they support.

[P1-start by-Class converters] A JSF implementation must register converters for all of the following classes using the by-type registration mechanism:

- ? java.math.BigDecimal, and java.math.BigDecimal.TYPE -- An instance of javax.faces.convert.BigDecimalConverter (or a subclass of this class).
- p java.math.BigInteger, and java.math.BigInteger.TYPE -- An instance of javax.faces.convert.BigIntegerConverter (or a subclass of this class).
- 7 java.lang.Boolean, and java.lang.Boolean.TYPE -- An instance of javax.faces.convert.BooleanConverter (or a subclass of this class).
- ? java.lang.Byte, and java.lang.Byte.TYPE -- An instance of javax.faces.convert.ByteConverter (or a subclass of this class).
- ? java.lang.Character, and java.lang.Character.TYPE -- An instance of javax.faces.convert.CharacterConverter (or a subclass of this class).
- ? java.lang.Double, and java.lang.Double.TYPE -- An instance of javax.faces.convert.DoubleConverter (or a subclass of this class).
- ? java.lang.Float, and java.lang.Float.TYPE -- An instance of javax.faces.convert.FloatConverter (or a subclass of this class).
- java.lang.Integer, and java.lang.Integer.TYPE -- An instance of javax.faces.convert.IntegerConverter (or a subclass of this class).
- java.lang.Long, and java.lang.Long.TYPE -- An instance of javax.faces.convert.LongConverter (or a subclass of this class).
- ? java.lang.Short, and java.lang.Short.TYPE -- An instance of javax.faces.convert.ShortConverter (or a subclass of this class).
- ? java.lang.Enum, and java.lang.Enum.TYPE -- An instance of javax.faces.convert.EnumConverter (or a subclass of this class).

[P1-end] See the Javadocs for these classes for a detailed description of the conversion operations they perform, and the configuration properties that they support.

[P1-start allowing string converters] A compliant implementation must allow the registration of a converter for class java.lang.String and java.lang.String.TYPE that will be used to convert values for these types. [P1-end]

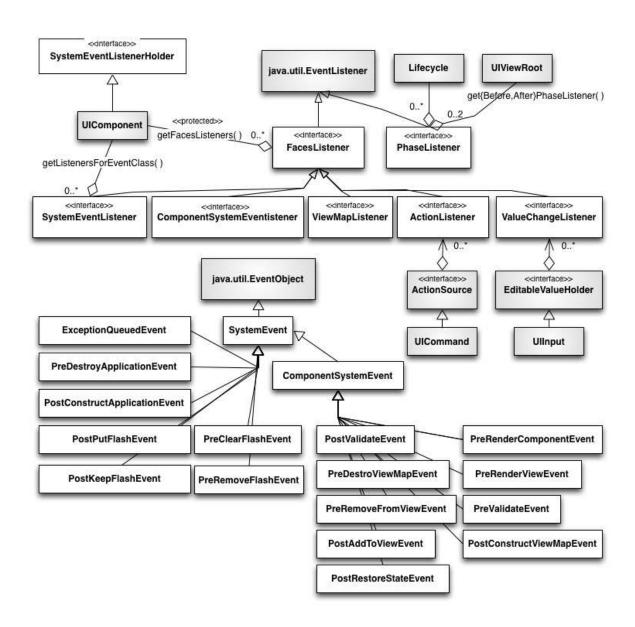
## 3.4 Event and Listener Model

This section describes how JavaServer Faces provides support for generating and handling user interface events and system events.

## 3.4.1 Overview

JSF implements a model for event notification and listener registration based on the design patterns in the *JavaBeans Specification*, version 1.0.1. This is similar to the approach taken in other user interface toolkits, such as the Swing Framework included in the JDK.

A UIComponent subclass may choose to emit *events* that signify significant state changes, and broadcast them to *listeners* that have registered an interest in receiving events of the type indicated by the event's implementation class. At the end of several phases of the request processing lifecycle, the JSF implementation will broadcast all of the events that have been queued to interested listeners. As of JSF version 2, the specification also defines *system events*. System events are events that are not specific to any particular application, but rather stem from specific points in time of running a JSF application. The following UML class diagram illustrates the key players in the event model. Boxes shaded in gray indicate classes or interfaces defined outside of the <code>javax.faces.event</code> package.



## 3.4.2 Application Events

Application events are events that are specific to a particular application. Application events are the standard events that have been in JSF from the beginning.

### 3.4.2.1 Event Classes

All events that are broadcast by JSF user interface components must extend the <code>javax.faces.event.FacesEvent</code> abstract base class. The parameter list for the constructor(s) of this event class must include a <code>UIComponent</code>, which identifies the component from which the event will be broadcast to interested listeners. The source component can be retrieved from the event object itself by calling <code>getComponent</code>. Additional constructor parameters and/or properties on the event class can be used to relay additional information about the event.

In conformance to the naming patterns defined in the *JavaBeans Specification*, event classes typically have a class name that ends with Event. It is recommended that application event classes follow this naming pattern as well.

The component that is the source of a FacesEvent can be retrieved via this method:

```
public UIComponent getComponent();
```

FacesEvent has a phaseId property (of type PhaseId, see Section 3.4.2.3 "Phase Identifiers") used to identify the request processing lifecycle phase after which the event will be delivered to interested listeners.

```
public PhaseId getPhaseId();
public void setPhaseId(PhaseId phaseId);
```

If this property is set to PhaseId.ANY\_PHASE (which is the default), the event will be delivered at the end of the phase in which it was enqueued.

To facilitate general management of event listeners in JSF components, a FacesEvent implementation class must support the following methods:

```
public abstract boolean isAppropriateListener(FacesListener
listener);
public abstract void processListener(FacesListener listener);
```

The isAppropriateListener() method returns true if the specified FacesListener is a relevant receiver of this type of event. Typically, this will be implemented as a simple "instanceof" check to ensure that the listener class implements the FacesListener subinterface that corresponds to this event class

The processListener() method must call the appropriate event processing method on the specified listener. Typically, this will be implemented by casting the listener to the corresponding FacesListener subinterface and calling the appropriate event processing method, passing this event instance as a parameter.

```
public void queue();
```

The above convenience method calls the queueEvent() method of the source UIComponent for this event, passing this event as a parameter.

JSF includes two standard FacesEvent subclasses, which are emitted by the corresponding standard UIComponent subclasses described in the following chapter.

- ? ActionEvent-Emitted by a UICommand component when the user activates the corresponding user interface control (such as a clicking a button or a hyperlink).
- ValueChangeEvent—Emitted by a UIInput component (or appropriate subclass) when a new local value has been created, and has passed all validations.

#### 3.4.2.2 Listener Classes

For each event type that may be emitted, a corresponding listener interface must be created, which extends the javax.faces.event.FacesListener interface. The method signature(s) defined by the listener interface must take a single parameter, an instance of the event class for which this listener is being created. A listener implementation class will implement one or more of these listener interfaces, along with the event handling method(s) specified by those interfaces. The event handling methods will be called during event broadcast, one per event.

In conformance to the naming patterns defined in the JavaBeans Specification, listener interfaces have a class name based on the class name of the event being listened to, but with the word Listener replacing the trailing Event of the event class name (thus, the listener for a FooEvent would be a FooListener). It is recommended that application event listener interfaces follow this naming pattern as well.

Corresponding to the two standard event classes described in the previous section, JSF defines two standard event listener interfaces that may be implemented by application classes:

- ? ActionListener—a listener that is interested in receiving ActionEvent events.
- valueChangeListener—a listener that is interested in receiving ValueChangeEvent events.

#### 3.4.2.3 Phase Identifiers

As described in Section 2.3 "Common Event Processing", event handling occurs at the end of several phases of the request processing lifecycle. In addition, a particular event must indicate, through the value it returns from the getPhaseId() method, the phase in which it wishes to be delivered. This indication is done by returning an instance of javax.faces.event.PhaseId. The class defines a typesafe enumeration of all the legal values that may be returned by getPhaseId(). In addition, a special value (PhaseId.ANY PHASE) may be returned to indicate that this event wants to be delivered at the end of the phase in which it was queued.

#### 3.4.2.4 Listener Registration

A concrete UIComponent subclass that emits events of a particular type must include public methods to register and deregister a listener implementation. [P1-start listener methods must conform to javabeans naming] In order to be recognized by development tools, these listener methods must follow the naming patterns defined in the JavaBeans Specification. [P1-end] For example, for a component that emits FooEvent events, to be received by listeners that implement the FooListener interface, the method signatures (on the component class) must be:

```
public void addFooListener(FooListener listener);
public FooListener[] getFooListeners();
public void removeFooListener(FooListener listener);
```

The application (or other components) may register listener instances at any time, by calling the appropriate add method. The set of listeners associated with a component is part of the state information that JSF saves and restores. Therefore, listener implementation classes must have a public zero-argument constructor, and may implement StateHolder (see Section 3.2.4 "StateHolder") if they have internal state information that needs to be saved and restored.

The UICommand and UIInput standard component classes include listener registration and deregistration methods for event listeners associated with the event types that they emit. The UIInput methods are also inherited by UIInput subclasses, including UISelectBoolean, UISelectMany, and UISelectOne.

## 3.4.2.5 Event Queueing

During the processing being performed by any phase of the request processing lifecycle, events may be created and queued by calling the queueEvent() method on the source UIComponent instance, or by calling the queue() method on the FacesEvent instance itself. As described in Section 2.3 "Common Event Processing", at the end of certain phases of the request processing lifecycle, any queued events will be broadcast to interested listeners in the order that the events were originally queued.

Deferring event broadcast until the end of a request processing lifecycle phase ensures that the entire component tree has been processed by that state, and that event listeners all see the same consistent state of the entire tree, no matter when the event was actually queued.

## 3.4.2.6 Event Broadcasting

As described in Section 2.3 "Common Event Processing", at the end of each request processing lifecycle phase that may cause events to be queued, the lifecycle management method of the UIViewRoot component at the root of the component tree will iterate over the queued events and call the broadcast() method on the source component instance to actually notify the registered listeners. See the Javadocs of the broadcast() method for detailed functional requirements.

During event broadcasting, a listener processing an event may:

- 2 Examine or modify the state of any component in the component tree.
- ? Add or remove components from the component tree.
- Add messages to be returned to the user, by calling addMessage on the FacesContext instance for the current request.
- Queue one or more additional events, from the same source component or a different one, for processing during the current lifecycle phase.
- ? Throw an AbortProcessingException, to tell the JSF implementation that no further broadcast of this event should take place.
- Call renderResponse() on the FacesContext instance for the current request. This tells the JSF implementation that, when the current phase of the request processing lifecycle has been completed, control should be transferred to the *Render Response* phase.
- Call responseComplete() on the FacesContext instance for the current request. This tells the JSF implementation that, when the current phase of the request processing lifecycle has been completed, processing for this request should be terminated (because the actual response content has been generated by some other means).

# 3.4.3 System Events

System Events are introduced in version 2 of the specification and represent specific points in time for a JSF application. PhaseEvents also represent specific points in time in a JSF application, but the granularity they offer is not as precise as System Events. For more on PhaseEvents, please see Section 12.2 "PhaseEvent".

### 3 4 3 1 Event Classes

All system events extend from the base class SystemEvent. SystemEvent has a similar API to FacesEvent, but the source of the event is of type Object (instead of UIComponent), SystemEvent has no PhaseId property and SystemEvent has no queue() method because SystemEvents are never queued. SystemEvent shares isAppropriateListener() and processListener() with FacesEvent. For the specification of these methods see 3.4.2.1.

System events that originate from or are associated with specific component instances should extend from ComponentSystemEvent, which extends SystemEvent and adds a getComponent() method, as specififed in 3.4.2.1.

The specification defines the following SystemEvent subclasses, all in package javax.faces.event.

- ExceptionQueuedEvent indicates a non-expected Exception has been thrown. Please see Section 6.2 "ExceptionHandler" for the normative specification.
- ? PostConstructApplicationEvent must be published immediately after application startup. Please see Section 11.4.2 "Application Startup Behavior" for the normative specification.
- ? PreDestroyApplicationEvent must be published as immediately before application shutdown. Please see Section 11.4.4 "Application Shutdown Behavior" for the normative specification
- ? PostKeepFlashEvent This event must be published by a call to Application.publishEvent() when a value is kept in the flash.
- PostPutFlashEvent This event must be published by a call to Application.publishEvent() when a value is stored in the flash.
- ? PreClearFlashEvent This event must be published by a call to Application.publishEvent() when a before the flash is cleared.
- PreRemoveFlashEvent This event must be published by a call to Application.publishEvent() when a value is removed from the flash.

The specification defines the following ComponentSystemEvent classes, all in package javax.faces.event.

- InitialStateEvent must be published with a direct call to UIComponent.processEvent(), during the apply() method of the class javax.faces.webapp.vdl.ComponentHandler. Please see the javadocs for the normative specification.
- PostAddToViewEvent indicates that the source component has just been added to the view. Please see Section 3.1.7 "Component Tree Manipulation" for a reference to the normative specification.
- ? PostConstructViewMapEvent indicates that the Map that is the view scope has just been created. Please see, the UIViewRoot Section 4.1.19.4 "Events" for a reference to the normative specification.
- PostRenderViewEvent indicates that the UIViewRoot source component has just been rendered. Please see Section 2.2.6 "Render Response" for the normative specification.
- ? PostRestoreStateEvent indicates that an individual component instance has just had its state restored. Please see the UIViewRoot Section 4.1.19.4 "Events" for a reference to the normative specification.
- PostValidateEvent indicates that an individual component instance has just been validated. Please see the EditableValueHolder Section 3.2.7.3 "Events" for the normative specification.
- ? PreDestroyViewMapEvent indicates that the Map that is the view scope is about to be destroyed. Please see, the UIViewRoot Section 4.1.19.2 "Properties" for the normative specification.
- ? PreRenderComponentEvent indicates that the source component is about to be rendered. Please see Section 3.1.7 "Component Tree Manipulation" for a reference to the normative specification.
- PreRenderViewEvent indicates that the UIViewRoot source component is about to be rendered. Please see Section 2.2.6 "Render Response" for the normative specification.
- ? PreValidateEvent indicates that an individual component instance is about to be validated. Please see the EditableValueHolder Section 3.2.7.3 "Events" for the normative specification.

#### 3 4 3 2 Listener Classes

Unlike application events, the creation of new event types for system events does not require the creation of new listener interfaces. All SystemEvent types can be listened for by listeners that implement javax.faces.event.SystemEventListener. Please see the javadocs for that class for the complete specification.

As a developer convenience, the listener interface ComponentSystemEventListener has been defined for those cases when a SystemEventListener is being attached to a specific UIComponent instance. ComponentSystemEventListener lacks the isListenerForSource() method because it is implicitly defined by virture of the listener being added to a specific component instance.

## 3.4.3.3 Programmatic Listener Registration

System events may be listened for at the Application level, using Application.subscribeToEvent() or at the component level, by calling subscribeToEvent() on a specific component instance. The specification for Application.subscribeToEvent() may be found in Section 7.1.14 "System Event Methods".

The following methods are defined on UIComponent to support per-component system events.

```
public void subscribeToEvent(Class<? extends SystemEvent>
  eventClass, ComponentSystemEventListener componentListener);
public void unsubscribeFromEvent(Class<? extends SystemEvent>
  eventClass, ComponentSystemEventListener componentListener);
```

See the javadoc for UIComponent for the normative specification of these methods.

In addition to the above methods, the @ListenerFor and @ListenersFor annotations allow components, renderers, validators and converters to declare that they want to register for system events. Please see the javadocs for those annotations for the complete specification.

## 3.4.3.4 Declarative Listener Registration

Page authors can subscribe to events using the <f:event/> tag. This tag will allow the application developer to specify the method to be called when the specifed event fires for the component of which the tag is a child. The tag usage is as follows:

The *type* attribute specifies the type of event, and can be any of the specification-defined events or one of any user-defined events, but must be a ComponentSystemEvent, using either the short-hand name for the event or the fully-qualified class name (e.g., com.foo.app.event.CustomEvent). If the event can not be found, a FacesException listing the offending event type will be thrown. Please see the VDLDocs for the <f:event /> tag for the normative specification of the declarative event feature.

The method signature for the MethodExpression pointed to by the *listener* attribute must match the signature of javax.faces.event.ComponentSystemEventListener.processEvent(), which is:

```
public void processEvent(javax.faces.event.ComponentSystemEvent
event) throws AbortProcessingException.
```

# 3.4.3.5 Listener Registration By Annotation

The ListenerFor and ListenersFor annotations can be applied to components and rendererers. Classes tagged with the ListenerFor annotation are installed as listeners. The ListenersFor annotation is a container annotation tp specify multiple ListenerFor annotations for a single class. Please refer to the Javadocs for the ListenerFor and ListenersFor classes for more details.

#### 3.4.3.6 Listener Registration By Application Configuration Resources

A <system-event-listener> element, within the <application> element of an application configuration resource, declares an application scoped listener and causes a call to Application.subscribeToEvent().

#### 3.4.3.7 **Event Broadcasting**

System events are broadcast immediately by calls to Application.publishEvent() Please see Section 7.1.14 "System Event Methods" for the normative specification of publishEvent().

# 3.5 Validation Model

This section describes the facilities provided by JavaServer Faces for validating user input.

# 3.5.1 Overview

JSF supports a mechanism for registering zero or more *validators* on each EditableValueHolder component in the component tree. A validator's purpose is to perform checks on the local value of the component, during the *Process Validations* phase of the request processing lifecycle. In addition, a component may implement internal checking in a validate method that is part of the component class.

## 3.5.2 Validator Classes

A validator must implement the javax.faces.validator.Validator interface, which contains a validate() method signature.

```
public void validate(FacesContext context, UIComponent
component, Object value);
```

General purpose validators may require configuration values in order to define the precise check to be performed. For example, a validator that enforces a maximum length might wish to support a configurable length limit. Such configuration values are typically implemented as JavaBeans component properties, and/or constructor arguments, on the Validator implementation class. In addition, a validator may elect to use generic attributes of the component being validated for configuration information.

JSF includes implementations of several standard validators, as described in Section 3.5.5 "Standard Validator Implementations".

# 3.5.3 Validation Registration

The EditableValueHolder interface (implemented by UIInput) includes an addValidator method to register an additional validator for this component, and a removeValidator method to remove an existing registration. In JSF 1.1 there was the ability to set a MethodBinding that points to a method that adheres to the validate signature in the Validator interface, which will be called after the Validator instances added by calling addValidator() have been invoked. In JSF 1.2, this has been replaced by providing a new wrapper class that implements Validator, and accepts a MethodExpression instance that points to the same method that the MethodBinding pointed to in JSF 1.1. Please see the javadocs for EditableValueHolder.setValidator().

The application (or other components) may register validator instances at any time, by calling the addValidator method. The set of validators associated with a component is part of the state information that JSF saves and restores. Validators that wish to have configuration properties saved and restored must also implement StateHolder (see Section 3.2.4 "StateHolder").

In addition to validators which are registered explicitly on the component, either through the Java API or in the view markup, zero or more "default validators" can be declared in the application configuration resources, which will be registered on all UIInput instances in the component tree unless explicitly disabled. [P1-start-validator-reg]The default validators are appended after any locally defined validators once the EditableValueHolder is populated and added to the component tree. A default validator must not be added to a UIInput if a validator having the same id is already present.

The typical way of registering a default validator id is by declaring it in a configuration resource, as follows:

```
<faces-config>
  <application>
    <default-validators>
    <validator-id>javax.faces.Bean</validator-id>
    </default-validators>
  <application/>
</faces-config>
```

A default validator may also be registered using the isDefault attribute on the @FacesValidator annotation on a Validator class, as specified in Section 11.5.1 "Requirements for scanning of classes for annotations".

The during application startup, the runtime must cause any default validators declared either in the application configuration resources, or via a @FacesValidator annotation with isDefault set to true to be added with a call to Application.addDefaultValidatorId(). This method is declared in Section 7.1.12.1 "Default Validator Ids".

Any configuration resource that declares a list of default validators overrides any list provided in a previously processed configuration resource. If an empty <default-validators/> element is found in a configuration resource, the list of default validators must be cleared.

In environments that include Bean Validation, the following additional actions must be taken at startup time. If the javax.faces.validator.DISABLE DEFAULT BEAN VALIDATOR <context-param> exists and its value is true, the following step must be skipped:

7 The runtime must guarantee that the validator id javax.faces.Bean is included in the result from a call to Application.getDefaultValidatorInfo() (see Section 7.1.12.1 "Default Validator Ids"), regardless of any configuration found in the application configuration resources or via the @FacesValidator annotation.[P1-end]

#### Validation Processing 3.5.4

During the *Process Validations* phase of the request processing lifecycle (as described in Section 2.2.3 "Process Validations"), the JSF implementation will ensure that the validate() method of each registered Validator, the method referenced by the validator property (if any), and the validate() method of the component itself, is called for each EditableValueHolder component in the component tree, regardless of the validity state of any of the components in the tree. The responsibilities of each validate() method include:

- Perform the check for which this validator was registered.
- If violation(s) of the correctness rules are found, create a FacesMessage instance describing the problem, and create a ValidatorException around it, and throw the ValidatorException. The EditableValueHolder on which this validation is being performed will catch this exception, set valid to false for that instance, and cause the message to be added to the FacesContext.

In addition, a validate() method may:

- 2 Examine or modify the state of any component in the component tree.
- ? Add or remove components from the component tree.
- Queue one or more events, from the same component or a different one, for processing during the current lifecycle phase.

The render-independent property required is a shorthand for the function of a "required" validator. If the value of this property is true, there is an entry in the request payload corresponding to this component, and the component has no value, the component is marked invalid and a message is added to the FacesContext instance. See Section 2.5.2.4 "Localized Application Messages" for details on the message.

# 3.5.5 Standard Validator Implementations

JavaServer Faces defines a standard suite of Validator implementations that perform a variety of commonly required checks. In addition, component writers, application developers, and tool providers will often define additional Validator implementations that may be used to support component-type-specific or application-specific constraints. These implementations share the following common characteristics:

- Standard Validators accept configuration information as either parameters to the constructor that creates a new instance of that Validator, or as JavaBeans component properties on the Validator implementation class.
- 7 To support internationalization, FacesMessage instances should be created. The message identifiers for such standard messages are also defined by manifest String constants in the implementation classes. It is the user's responsibility to ensure the content of a FacesMessage instance is properly localized, and appropriate parameter substitution is performed, perhaps using java.text.MessageFormat.
- See the javadocs for UIInput.validateValue() for further normative specification regarding validation.
- Concrete Validator implementations must define a public static final String constant VALIDATOR\_ID, whose value is the standard identifier under which the JSF implementation must register this instance (see below).

Please see Section 2.5.2.4 "Localized Application Messages" for the list of message identifiers.

[P1-start standard validators] The following standard Validator implementations (in the javax.faces.validator package) are provided:

- 7 DoubleRangeValidator—Checks the local value of a component, which must be of any numeric type, against specified maximum and/or minimum values. Standard identifier is "javax.faces.DoubleRange".
- 2 LengthValidator—Checks the length (i.e. number of characters) of the local value of a component, which must be of type String, against maximum and/or minimum values. Standard identifier is "javax.faces.Length".
- LongRangeValidator—Checks the local value of a component, which must be of any numeric type convertible to long, against maximum and/or minimum values. Standard identifier is "javax.faces.LongRange".
- RegexValidator—Accepts a "pattern" attribute that is interpreted as a regular expression from the java.util.regex package. The local value of the component is checked for match against this regular expression. Standard identifier is "javax.faces.RegularExpression"
- BeanValidator- The implementation must ensure that this validator is only available when running in an environment in which JSR-303 Beans Validation is available. Please see the javadocs for BeanValidator.validate() for the specification. Standard identifier is "javax.faces.Bean"
- RequiredValidator Analogous to setting the required attribute to true on the EditableValueHolder. Enforces that the local value is not empty. Reuses the logic and error messages defined on UIInput. The standard identifier for this validator is "javax.faces.Required"

MethodExpressionValidator—Wraps a MethodExpression and interprets it as pointing to a method that performs validation. Any exception thrown when the expression is invoked is wrapped in a ValidatorException in similar fashion as the above validators. [P1-end]

# 3.5.6 Bean Validation Integration

If the implementation is running in a container environment that requires Bean Validation, it must expose the bean validation as described in this specification.

As stated in the specification goals of JSR 303, validation often gets spread out across the application, from user interface components to persistent objects. Bean Validation strives to avoid this duplication by defining a set of metadata that can be used to express validation constraints that are sharable by any layer of the application. Since its inception,

JSF has supported a "field level validation" approach. Rather than requiring the developer to define validators for each input component (i.e., EditableValueHolder), the BeanValidator can be automatically applied to all fields on a page so that the work of enforcing the constraints can be delegated to the Bean Validation provider.

#### 3.5.6.1 Bean Validator Activation

[P1-Bean Validation Integration] If Bean Validation is present in the runtime environment, the system must ensure that the standard validator with validator-id javax.faces.Bean is added with a call to Application.addDefaultValidatorId().[P1-end] See 3.5.5 for the description of the standard BeanValidator, and Section 10.4.1.4 "<f:validateBean>" for the Facelet tag that exposes this validator to the page author. This ensures Bean Validation will be called for every field in the application.

If Bean Validation is present, and the javax.faces.VALIDATE EMPTY FIELDS <context-param> is not explicitly set to false, JSF will validate null and empty fields so that the @NotNull and @NotEmpty constraints from Bean Validation can be leveraged. The next section describes how the reference to the Bean Validation ValidatorFactory is obtained by that validator.

#### 3.5.6.2 Obtaining a ValidatorFactory

The Bean Validation ValidatorFactory is the main entry point into Bean Validation and is responsible for creating Validator instances. [P1-start-validatoryfactory] A ValidatorFactory is retrieved using the following algorithm:

- ? If the servlet context contains a ValidatorFactory instance under the attribute named javax.faces.validator.beanValidator.ValidatorFactory, this instance is used by JSF to acquire Validator instances (specifically in the BeanValidator). This key should be defined in the constant named VALIDATOR FACTORY KEY on BeanValidator.
- If the servlet context does not contain such an entry, JSF looks for a Bean Validation provider in the classpath. If present, the standard Bean Validation bootstrap strategy is used. If not present, Bean Validation integration is disabled. If the BeanValidator is used an no ValidatorFactory can be retrieved, a FacesException is raised. The standard Bean Validation bootstrap procedure is shown here:

```
ValidatorFactory validatorFactory =
   Validation.buildDefaultValidatorFactory();
```

Once instantiated, the result can be stored in the servlet context attribute mentioned as a means of caching the result. If JSF is running in an EE6 environment, Bean Validation will be available, as defined by the EE6 specification, and thus activated in JSF. The EE container will be responsible for making the ValidatorFactory available as an attribute in the ServletContext as mentioned above.[P1-end]

#### 3.5.6.3 Class-Level Validation

JSF conversion and validation as described in this chapter operates on the principle that all conversion and validation is performed **before** values are pushed into the model. This principle allows one to safely assume that if a value is pushed into the model, it is of the proper type and has been validated. This validation is done on a "field level" basis, as mentioned in Section 3.5.6 "Bean Validation Integration". This approach poses challenges for higher level validation that needs to take the value of several fields together into account to decide if they are valid or not. For example, consider the common case of a user account creation page with two fields for the password. The page can only be considered valid if both password fields are themselves individually valid based on the specified password constraints and also are both the same value. JSF provides for this case by providing a facility for performing Class-Level Validation using Bean Validation. Please see the VDLDoc for the <f:validateWholeBean /> tag for the normative specification of this feature as well as a usage example showing the password validation scenario.

## 3.5.6.4 Localization of Bean Validation Messages

To ensure proper localization of the messages, JSF should provide a custom BeanValidation MessageInterpolator resolving the Locale according to JSF defaults and delegating to the default MessageInterpolator as defined in ValidationFactory.getMessageInterpolator(). A possible implementation is shown here:

```
public class JsfMessageInterpolator implements
  MessageInterpolator {
  private final MessageInterpolator delegate;
   public JsfMessageInterpolator(MessageInterpolator delegate) {
        this.delegate = delegate;
   public String interpolate (String message, ConstraintDescriptor
     constraintDescriptor,Object value) {
       Locale locale =
        FacesContext.getCurrentInstance().getViewRoot().
          getLocale();
          return this.delegate.interpolate(
           message, constraintDescriptor, value, locale );
    }
   public String interpolate (String message, ConstraintDescriptor
     constraintDescriptor, Object value, Locale locale) {
        return this.delegate.interpolate (message,
         constraintDescriptor, value, locale);
   }
}
```

Once a ValidatorFactory is obtained, as described in Section 3.5.6.2 "Obtaining a ValidatorFactory", JSF receives a Validator instance by providing the custom message interpolator to the validator state.

```
//could be cached
MessageInterpolator jsfMessageInterpolator = new
   JsfMessageInterpolator(
      validatorFactory.getMessageInterpolator() );

//...

Validator validator = validatorFactory
      .usingContext()
      .messageInterpolator(jsfMessageInterpolator)
      .getValidator();
```

The local value is then passed to the Validator.validateValue() method to check for constraint violations. Since Bean Validation defines a strategy for localized message reporting, the BeanValidator does not need to concern itself with producing the validation message. Instead, the BeanValidator should accept the interpolated message returned from Bean Validation API, which is accessed via the method getInterpolatedMessage() on the ContraintFailure class, and use it as

the replacement value for the first numbered placeholder for the key javax.faces.validator.BeanValidator.MESSAGE (i.e., {0}). To encourage use of the Bean Validation message facility, the default message format string for the BeanValidator message key must be a single placeholder, as shown here:

```
javax.faces.validator.BeanValidator.MESSAGE={0}
```

Putting the Bean Validation message resolution in full control of producing the displayed message is the recommended approach. However, to allow the developer to align the messages generated by the BeanValidator with existing JSF 1.2 validators, the developer may choose to override this message key in an application resource bundle and reference the component label, which replaces the second numbered placeholder (i.e., {1}).

```
javax.faces.validator.BeanValidator.MESSAGE={1}: {0}
```

This approach is useful if you are already using localized labels for your input components and are displaying the messages above the form, rather than adjacent to the input.

# 3.6 Composite User Interface Components

# 3.6.1 Non-normative Background

To aid implementors in providing a spec compliant runtime for composite components, this section provides a non-normative background to motivate the discussion of the composite component feature. The composite component feature enables developers to write real, reusable, JSF UI components without any Java code or configuration XML.

# 3.6.1.1 What does it mean to be a JSF User Interface component?

JSF is a component based framework, and JSF UI components are the main point of JSF. But what is a JSF UI component, really? Conceptually, a JSF UI Component is a software artifact that represents a reusable, self contained piece of a user interface. A very narrow definition for "JSF UI Component" is imposed at runtime. This definition can be summarized as

A JSF UI Component is represented at runtime by an instance of a Java class that includes javax.faces.component.UIComponent as an ancestor in its inheritance hierarchy.

It is easy to write a class that adheres to this definition, but in practice, component authors need to do more than just this in order to get the most from JSF and to conform to user's expectations of what a JSF UI Component is. For example, users expect a JSF UI Component can do some or all of the following:

- be exposed to the page-author via a markup tag with sensible attributes
- ? emit events (such a ValueChangeEvent or ActionEvent)
- ? allow attaching listeners
- ? allow attaching a Converter and/or Validator(s)
- ? render itself to the user-agent, with full support for styles, localization and accessibility
- support delegated rendering to allow for client device independence
- ? read values sent from the user-agent and correctly adapt them to the faces lifecycle
- correctly handle saving and restoring its state across multiple requests from the user-agent

Another important dimension to consider regarding UI components is the context in which the developer interacts with the component. There are generally two such contexts.

- In the context of a markup view, such as a JSP or Facelet view. In this context the developer interacts with the UI component using a markup element, setting attributes on that element, and nesting child elements within that component markup element.
- In the context of code, such as a listener, a managed-bean, or other programming language context. In this context, the developer is writing JavaCode that is either passed the UI component as an argument, or obtains a reference to the UI component in some other way.

# 3.6.1.2 How does one make a custom JSF User Interface component (JSF 1.2 and earlier)?

To satisfy a user's expectations for a JSF UI component, the component author must adhere to one of the following best practices.

- extend the custom component class from an existing subclass of UIComponent that most closely represents the meaning and behavior of the piece of the UI you are encapsulating in the component.
- extend the custom component class directly from UIComponentBase and implement the appropriate "behavioral interface"(s) that most closely represents the meaning and behavior of the piece of the UI you are encapsulating in the component. See Section 3.2 "Component Behavioral Interfaces" for more.

Note that the first best practice includes the second one "for free" since the stock UIComponent subclasses already implement the appropriate behavioral interfaces.

When following either best practice, the JSF UI component developer must follow several steps to make the component available for use in markup pages or in code, including but not necessarily limited to

- Make entries in a faces-config.xml file, linking the component class to its component-type, which enables the Application.createComponent() method to create instances of the component.
- ? Make entries in a faces-config.xml file to declare a Renderer that provides client-device independence.
- Provide a JSP or Facelet tag handler that allows the page author to build UIs that include the component, and to customize each instance of the component with listeners, properties and model associations. This includes making the association between the Renderer and the UIComponent.
- ? Provide a Renderer that provides client device independency for the component
- 7 Make entries in a faces-config.xml file that links the Renderer and its Java class.

These steps are complex, yet the components one creates by following them can be very flexible and powerful. By making some simplifying assumptions, it is possible to allow the creation of components that are just as powerful but require far less complexity to develop. This is the whole point of composite components: to enable developers to write real, reusable, JSF UI components without any Java code or configuration XML.

# 3.6.1.3 How does one make a composite component?

The composite component feature builds on two features introduced in JSF 2.0: resources (Section 2.6 "Resource Handling") and Facelets (Chapter 10 "Facelets and its use in Web Applications"). Briefly, a composite component is any Facelet markup file that resides inside of a resource library. For example, if a Facelet markup file named loginPanel.xhtml resides inside of a resource library called ezcomp, then page authors can use this component by declaring the xml namespace xmlns:ez="http://java.sun.com/jsf/composite/ezcomp" and including the tag <ez:loginPanel /> in their pages. Naturally, it is possible for a composite component author to declare an alternate XML namespace for their composite components, but doing so is optional.

Any valid Facelet markup is valid for use inside of a composite component, including the templating features specified in Section 10.4.3 "Facelet Templating Tag Library". In addition, the tag library specified in Section 10.4.4 "Composite Component Tag Library" must be used to declare the metadata for the composite component. Future versions of the JSF specification may relax this requirement, but for now at least the <composite:interface> and <composite:implementation> sections are required when creating a composite component.

#### 3.6.1.4 A simple composite component example

Create the page that uses the composite component, index.xhtml.

```
<!DOCTYPE html PUBLIC "-//W3C//DTD XHTML 1.0 Transitional//EN"</pre>
"http://www.w3.org/TR/xhtml1/DTD/xhtml1-transitional.dtd">
<html xmlns="http://www.w3.org/1999/xhtml"</pre>
      xmlns:h="http://java.sun.com/jsf/html"
      xmlns:f="http://java.sun.com/jsf/core"
      xmlns:ez="http://java.sun.com/jsf/composite/ezcomp">
<h:head>
<title>A simple example of EZComp</title>
</h:head>
<h:body>
<h:form>
    <ez:loginPanel id="loginPanel">
      <f:actionListener for="loginEvent"
                        binding="#{bean.loginEventListener}" />
    </ez:loginPanel>
</h:form>
</h:body>
</html>
```

The only thing special about this page is the ez namespace declaration and the inclusion of the <ez:loginPanel /> tag on the page. The occurrence of the string "http://java.sun.com/jsf/composite/" in a Facelet XML namespace declaration means that whatever follows that last "/" is taken to be the name of a resource library. For any usage of this namespace in the page, such as <ez:loginPanel />, a Facelet markup file with the corresponding name is loaded and taken to be the composite component, in this case the file loginPanel.xhtml. The implementation requirements for this and other Facelet features related to composite components are specified in Section 10.3.3 "Requirements specific to composite components".

Create the composite component markup page. In this case, loginPanel.xhtml resides in the ./resources/ezcomp directory relative to the index.xhtml file.

```
<!DOCTYPE html PUBLIC "-//W3C//DTD XHTML 1.0 Transitional//EN"</pre>
"http://www.w3.org/TR/xhtml1/DTD/xhtml1-transitional.dtd">
<html xmlns="http://www.w3.org/1999/xhtml"</pre>
      xmlns:h="http://java.sun.com/jsf/html"
      xmlns:f="http://java.sun.com/jsf/core"
     xmlns:ui="http://java.sun.com/jsf/facelets"
      xmlns:composite="http://java.sun.com/jsf/composite">
<head>
<title>Not present in rendered output</title>
</head>
<body>
<composite:interface>
 <composite:actionSource name="loginEvent" />
</composite:interface>
<composite:implementation>
   Username: <h:inputText id="usernameInput" />
   Password: <h:inputSecret id="passwordInput" />
   <h:commandButton id="loginEvent" value="login"/>
</composite:implementation>
</body>
</html>
```

The <composite:interface> section declares the public interface that users of this component need to understand. In this case, the component declares that it contains an implementation of ActionSource2 (see Section 3.2.2 "ActionSource2"), and therefore anything one can do with an ActionSource2 in a Facelet markup page you one do with the composite component. (See Section 3.2 "Component Behavioral Interfaces" for more on ActionSource2 and other behavioral interfaces). The <composite:implementation> section defines the implementation of this composite component.

# 3.6.1.5 Walk through of the run-time for the simple composite component example

This section gives a non-normative traversal of the composite component feature using the previous example as a guide. Please refer to the javadocs for the normative specification for each method mentioned below. Any text in *italics* is a term defined in Section 3.6.1.6 "Composite Component Terms".

1. The user-agent requests the index.html from Section 3.6.1.4 "A simple composite component example". This page contains the 'xmlns:ez="http://java.sun.com/jsf/composite/ezcomp" declaration and an occurrence of the <ez:loginPanel> tag. Because this page contains a usage of a composite component, it is called a *using page* for discussion.

The runtime notices the use of an xml namespace beginning with "http://java.sun.com/jsf/composite/". Takes the substring of the namespace after the last "/", exclusive, and looks for a resource library with the name "ezcomp" by calling ResourceHandler.libraryExists().

2. The runtime encounters the <ez:loginPanel> component in the using page. This causes Application.createComponent(FacesContext, Resource) to be called. This method instantiates the top level component but does not populate it with children. Pay careful attention to the javadocs for this method. Depending on the circumstances, the top level component instance can come from a developer supplied Java Class, a Script, or an implementation specific java class. This method calls

ViewDeclarationLanguage.getComponentMetadata(FacesContext, Resource), which obtains the composite component BeanInfo (and therefore also the composite component BeanDescriptor) that exposes the composite component metadata. The composite component metadata also includes any attached object targets exposed by the *composite component author*. One thing that

Application.createComponent (FacesContext, Resource) does to the component before returning it is set the component's renderer type to be javax.faces.Composite. This is important during rendering.

Again, Application.createComponent (FacesContext, Resource) does not populate the top level component with children. Subsequent processing done as the runtime traverses the rest of the page takes care of that. One very important aspect of that subsequent processing is ensuring that all of the UIComponent children in the defining page are placed in a facet underneath the top level component. The name of that facet is given by the UIComponent.COMPOSITE FACET NAME constant.

- 3. After the children of the composite component tag in the using page have been processed by the VDL implementation, the VDL implementation must call VDLUtils.retargetAttachedObjects(). This method examines the composite component metadata and retargets any attached objects from the using page to their approriate inner component targets.
- 4. Because the renderer type of the composite component was set to javax.faces.Composite, the composite component renderer is invoked to render the composite component.

#### 3.6.1.6 Composite Component Terms

The following terms are commonly used to describe the composite component feature.

**Attached Object** Any artifact that can be attached to a UIComponent (composite or otherwise). Usually, this means a

Converter, Validator, ActionListener, or ValueChangeListener.

**Attached Object Target** Part of the composite component metadata that allows the composite component author to expose the

semantics of an inner component to the using page author without exposing the rendering or implementation

details of the inner component.

**Composite Component** A tree of UIComponent instances, rooted at a top level component, that can be thought of and used as a

single component in a view. The component hierarchy of this subtree is described in the composite

component defining page.

**Composite Component** 

Author The individual or role creating the composite component. This usually involves authoring the composite

component defining page.

**Composite Component** 

A constituent element of the composite component metadata. This version of the spec uses the JavaBeans BeanDescriptor

API to expose the component metadata for the composite component. Future versions of the spec may use a

different API to expose the component metadata.

**Composite Component** 

BeanInfo The main element of the *composite component metadata*.

**Composite Component** 

Declaration The section of markup within the composite component defining page that includes the

<composite:interface> section and its children.

Composite Component Definition	The section of markup within the <i>composite component defining page</i> that includes the <composite:implementation> section and its children.</composite:implementation>			
Composite Component Library	A resource library that contains a <i>defining page</i> for each <i>composite component</i> that the <i>composite component author</i> wishes to expose to the <i>using page author</i> .			
Composite Component Metadata	Any data about the <i>composite component</i> . The normative specification for what must be in the <i>composite component metadata</i> is in the javadocs for ViewDeclarationLanguage.getComponentMetadata().			
Composite Component Renderer	A new renderer in the HTML_BASIC render kit that knows how to render a <i>composite component</i> .			
Composite Component Tag	The tag in the using page that references a composite component declared and defined in a defining page.			
Defining page	The markup page, usually Facelets markup, that contains the <i>composite component declaration</i> and <i>composite component definition</i> .			
Inner Component	Any UIComponent inside of the defining page or a page that is referenced from the defining page.			
Top level component	The UIComponent instance in the tree that is the parent of all UIComponent instances within the defining page and any pages used by that defining page.			
Using Page	The VDL page in which a composite component tag is used.			
<b>Using Page Author</b>	The individual or role that creates pages that use the composite component.			

#### 3.6.2 Normative Requirements

This section contains the normative requirements for the composite component runtime, or pointers to other parts of the specification that articulate those requirements in the appropriate context.

 TABLE 3-1
 References to Composite Component Requirements in Context

Section	Feature	
Section 5.6.2.1 "Implicit Object ELResolver for Facelets and Programmatic Access"	Ability for the <i>composite component author</i> to refer to the <i>top level component</i> from an EL expression, such as #{cc.children[3]}.	
Section 5.6.2.2 "Composite Component Attributes ELResolver"	Ability for the <i>composite component author</i> to refer to attributes declared on the <i>composite component tag</i> using EL expressions such as #{cc.attrs.usernameLabel}	
Section 7.1.12 "Object Factories"	Methods called by the VDL page to create a new instance of a <i>top level</i> component for eventual inclusion in the view	
Section 10.3.3 "Requirements specific to composite components"	Requirements of the Facelet implementation relating to Facelets.	
Section 10.4.4 "Composite Component Tag Library"	Tag handlers for the composite tag library	

#### 3.6.2.1 Composite Component Metadata

In the current version of the specification, only composite UIComponents must have component metadata. It is possible that future versions of the specification will broaden this requirement so that all UIComponents must have metadata.

This section describes the implementation of the *composite component metadata* that is returned from the method ViewDeclarationLanguage.getComponentMetadata(). This method is formally declared in Section 7.7.2.4 "ViewDeclarationLanguage.getComponentMetadata()", but for reference its signature is repeated here.

```
public BeanInfo getComponentMetadata(FacesContext context,
Resource componentResource)
```

The specification requires that this method is called from Application.createComponent (FacesContext context, Resource componentResource). See the javadocs for that method for actions that must be taken based on the composite component metadata returned from getComponentMetadata().

The default implementation of this method must support authoring the component metadata using tags placed inside of a <composite:interface /> element found on a defining page. This element is specified in the Facelets taglibrary docs.

Composite component metadata currently consists of the following information:

- ? The *composite component BeanInfo*, returned from this method.
- The Resource from which the composite component was created.
- The composite component BeanDescriptor.

This BeanDescriptor must be returned when getBeanDescriptor() is called on the composite component BeanInfo.

The composite component BeanDescriptor exposes the following information.

- The "name" attributes of the <composite:interface/ > element is exposed using the corresponding method on the composite component BeanDescriptor. If ProjectStage is Development, The "displayName", "shortDescription", "expert", "hidden", and "preferred" attributes of the <composite:interface/ > element are exposed using the corresponding methods on the composite component BeanDescriptor. Any additional attributes on <composite:interface/ > are exposed as attributes accessible from the getValue() and attributeNames() methods on BeanDescriptor (inherited from FeatureDescriptor). The return type from getValue() must be a javax.el.ValueExpression for such attributes.
- The list of exposed AttachedObjectTargets to which the page author can attach things such as listeners, converters, or validators.

The VDL implementation must populate the composite component metadata with a List<AttachedObjectTarget> that includes all of the inner components exposed by the composite component author for use by the page author.

This List must be exposed in the value set of the composite component BeanDescriptor under the key AttachedObjectTarget.ATTACHED OBJECT TARGETS KEY.

For example, if the defining page has

```
<composite:interface>
 <composite:editableValueHolder name="username" />
 <composite:actionSource name="loginEvent" />
 <composite:actionSource name="allEvents"</pre>
                          targets="loginEvent cancelEvent" />
<composite:interface>
```

The list of attached object targets would consist of instances of implementations of the following interfaces from the package javax.faces.webapp.vdl.

- i. Editable Value Holder Attached Object Target
- ii. ActionSource2AttachedObjectTarget
- iii. ActionSource2AttachedObjectTarget
- iv. BehaviorHolderAttachedObjectTarget
- A ValueExpression that evaluates to the component type of the composite component. By default this is "javax.faces.NamingContainer" but the composite component page author can change this, or provide a Java or script-based UIComponent implementation that is required to implement NamingContainer.
  - This ValueExpression must be exposed in the value set of the composite component BeanDescriptor under the key UIComponent.COMPOSITE COMPONENT TYPE KEY.
- A Map<String, PropertyDescriptor> representing the facets declared by the composite component author for use by the page author.
  - This Map must be exposed in the value set of the composite component BeanDescriptor under the key  $\tt UIComponent.FACETS$  KEY.
- Any attributes declared by the composite component author using <composite:attribute/ > elements must be exposed in the array of PropertyDescriptors returned from getPropertyDescriptors() on the composite component BeanInfo.

For each such attribute, for any String or boolean valued JavaBeans properties on the interface PropertyDescriptor (and its superinterfaces) that are also given as attributes on a <composite:attribute/ > element, those properties must be exposed as properties on the PropertyDescriptor for that markup element. Any additional attributes on <composite:attribute/ > are exposed as attributes accessible from the getValue() and attributeNames() methods on PropertyDescriptor. The return type from getValue() must be a ValueExpression with the exception of the getValue("type"). The return type from getValue("type") must be Class. If the value specified for the type attribute of <cc:attribute/> cannot be converted to an actual Class, a TagAttributeException must be thrown, including the Tag and TagAttribute instances in the constructor.

The composite component BeanDescriptor must return a <code>Collection<String></code> when its <code>getValue()</code> method is called with an argument equal to the value of the symbolic constant <code>UIComponent.ATTRS\_WITH\_DECLARED\_DEFAULT\_VALUES</code>. The <code>Collection<String></code> must contain the names of any <code>composite:attribute></code> elements for which the default attribute was specified, or <code>null</code> if none of the attributes have been given a default value.

# 3.7 Component Behavior Model

This section describes the facilities for adding Behavior attached objects to JavaServer Faces components.

# 3.7.1 Overview

JSF supports a mechanism for enhancing components with additional behaviors that are not explicitly defined by the component author.

At the root of the behavior model is he Behavior interface. This interface serves as a supertype for additional behavior contracts. The ClientBehavior interface extends the Behavior interface by providing a contract for defining reusable scripts that can be attached to any component that implements the ClientBehaviorHolder interface. The ClientBehaviorHolder interface defines the set of attach points, or "events", to which a ClientBehavior may be attached. For example, an "AlertBehavior" implementation might display a JavaScript alert when attached to a component and activated by the end user.

While client behaviors typically add client-side capabilities, they are not limited to client. Client behaviors can also participate in the JSF request processing lifecycle. JSF's AjaxBehavior is a good example of such a cross-tier behavior. The AjaxBehavior both triggers an Ajax request from the client and also delivers AjaxBehaviorEvents to listeners on the server.

The standard HTML components provided by JSF are all client behavior-ready. That is, all of the standard HTML components implement the ClientBehaviorHolder interface and allow client behaviors to be attached to well defined events. .

#### 3.7.2 **Behavior Interface**

The Behavior interface is the root of the component behavior model. It defines a single method to enable generic behavior event delivery.

```
public void broadcast(BehaviorEvent event)
        throws AbortProcessingException
```

This method is called by UIComponent implementations to re-broadcast behavior events that were queued by by calling UIComponent.queueEvent.

#### 3.7.3 **BehaviorBase**

The BehaviorBase abstract class implements the broadcast method from the Behavior interface. BehaviorBase also implements the PartialStateHolder interface (see Section 3.2.5 "PartialStateHolder"). It also provides behavior event listener registration methods.

```
public void broadcast(BehaviorEvent event)
        throws AbortProcessingException
```

This method delivers the BehaviorEvent to listeners that were registered via addBehaviorListener.

The following methods are provided for add and removing BehaviorListeners..

```
protected void addBehaviorListener (BehaviorListener listener)
```

protected void removeBehaviorListener (BehaviorListener listener);

#### 3.7.4 The Client Behavior Contract

The ClientBehavior interface extends the Behavior interface and lays the foundation on which behavior authors can define custom script producing behaviors. The logic for producing these scripts is defined in the getScript() method.

```
public String getScript(BehaviorContext behaviorContext)
```

This method returns a String that is an executable script that can be attached to a client side event handler. The BehaviorContext argument contains information that may be useful for getScript implementations.

In addition to client side functionality, client behaviors can also post back to the server and participate in the request processing lifecycle. ..

```
public void decode(FacesContext context,UIComponent component)
```

```
public Set<ClientBehaviorHint> getHints()
```

This method provides information about the client behavior implementation that may be useful to components and renderers that interact with the client behavior.

Refer to the javadocs for these methods for more details.

# 3.7.5 ClientBehaviorHolder

Components that support client behaviors must implement the ClientBehaviorHolder interface. Refer to Section 3.2.9 "ClientBehaviorHolder" for more details.

# 3.7.6 ClientBehaviorRenderer

Client behaviors may implement script generation and decoding in a client behavior class or delegate to a ClientBehaviorRenderer. Refer to Section 8.3 "ClientBehaviorRenderer" for more specifics.

## 3.7.7 ClientBehaviorContext

The specification provides a ClientBehaviorContext that contains information that may be used at script rendering time. Specifically it includes:

- ? FacesContext
- <sup>?</sup> UIComponent that the current behavior is attached to
- ? The name of the event that the behavior is associated with
- 7 The identifier of the source this may correspond to the identifier of the source of the behavior
- ? A collection of parameters that submitting behaviors should include when posting back to the server

The ClientBehaviorContext is created with the use of this static method:

```
public static ClientBehaviorContext
createClientBehaviorContext(FacesContext context,UIComponent
component,String eventName,tring
sourceId,Collection<ClientBehaviorContext.Parameter> parameters)
```

This method must throw a NullPointerException if context, component or eventName is null.

#### ClientBehaviorHint 3.7.8

The ClientBehaviorHint enum is used to convey information about the client behavior implementation. Currently, only one hint is provided.

SUBMITTING

This hint indicates that a client behavior implementation posts back to the server.

#### ClientBehaviorBase 3.7.9

ClientBehaviorBase is an extension of BehaviorBase that implements the ClientBehavior interface. It It is a convenience class that contains default implementations for the methods in ClientBehavior plus additional methods...

public String getScript(BehaviorContext behaviorContext)

The default implementation calls getRenderer to retrieve the ClientBehaviorRenderer. If a ClientBehaviorRenderer is found, it is used to obtain the script. If no ClientBehaviorRenderer is found, this method returns null.

public void decode (FacesContext context, UIComponent component)

The default implementation calls getRenderer to retrieve the ClientBehaviorRenderer. If a ClientBehaviorRenderer is found, it is used to perform decoding. If no ClientBehaviorRenderer is found, no decoding is performed.

public Set<ClientBehaviorHint> getHints()

The default implementation returns an empty set

public String getRendererType();

This method identifies the ClientBehaviorRenderer type. By default, no ClientBehaviorRenderer type is provided. Subclasses should either override this method to return a valid type or override the getScript and decode methods if a ClientBehaviorRenderer is not available..

protected ClientBehaviorRenderer getRenderer (FacesContext context);

This method returns the ClientBehaviorRenderer instance that is associated with this ClientBehavior. It uses the renderer type returned from getRendererType () to look up the renderer on the RenderKit using RenderKit.getClientBehaviorRenderer.

# 3.7.10 Behavior Event / Listener Model

The behavior event / listener model is an extension of the JSF event / listener model as described in Section 3.4 "Event and Listener Model". BehaviorHolder components are responsible for broadcasting BehaviorEvents to behaviors.

### 3.7.10.1 Event Classes

Behaviors can broadcast events in the same way that UIComponents can broadcast events. At the root of the behavior event hierarchy is BehaviorEvent that extends <code>javax.faces.event.FacesEvent</code>. All events that are broadcast by JSF behaviors must extend the <code>javax.faces.event.BehaviorEvent</code> abstract base class. The parameter list for the constructor(s) of this event class must include a <code>UIComponent</code>, which identifies the component from which the event will be broadcast to interested listeners, and a <code>Behavior</code> which identifies the behavior associated with the component. The source component can be retrieved from the event object itself by calling <code>getComponent</code> and the behavior can be retrieved by calling <code>getBehavior</code>. Additional constructor parameters and/or properties on the event class can be used to relay additional information about the event.

In conformance to the naming patterns defined in the *JavaBeans Specification*, event classes typically have a class name that ends with Event. The following method is available to determine the Behavior for the event (in addition to the other methods inherited from <code>javax.faces.event.FacesEvent:</code>

public Behavior getBehavior()

## 3.7.10.2 Listener Classes

For each event type that may be emitted, a corresponding listener interface must be created, which extends the <code>javax.faces.event.BehaviorListener</code> interface. BehaviorListener extends from <code>javax.faces.event.FacesListener</code>. The method signature(s) defined by the listener interface must take a single parameter, an instance of the event class for which this listener is being created. A listener implementation class will implement one or more of these listener interfaces, along with the event handling method(s) specified by those interfaces. The event handling methods will be called during event broadcast, one per event.

In conformance to the naming patterns defined in the JavaBeans Specification, listener interfaces have a class name based on the class name of the event being listened to, but with the word Listener replacing the trailing Event of the event class name (thus, the listener for a FooEvent would be a FooListener). It is recommended that application event listener interfaces follow this naming pattern as well.

## 3.7.10.3 Listener Registration

BehaviorListener registration follows the same conventions as outlined in Section 3.7.10.3 "Listener Registration".

# 3.7.11 Ajax Behavior

# 3.7.11.1 AjaxBehavior

The specification defines a single concrete ClientBehavior implementation:
javax.faces.component.behavior.AjaxBehavior.This class extends
javax.faces.component.behavior.ClientBehaviorBase.The presence of this behavior on a component causes the rendering of JavaScript that will produce an Ajax request to the server using the JavaScript API outlined in

Section "JavaScript API". This behavior may also broadcast javax.faces.event.AjaxBehaviorEvents to registered javax.faces.event.AjaxBehaviorListener implementations. Refer to the javadocs for more details about AjaxBehavior. [Pl-start-ajaxbehavior] This behavior must define the behavior id "javax.faces.behavior.Ajax". The renderer type must also be "javax.faces.behavior.Ajax".[P1-end]

#### 3.7.11.2 Ajax Behavior Event / Listener Model

Corresponding to the standard behavior event classes described in the previous section the specification supports an event listener model for broadcasting and handling AjaxBehavior events.

### javax.faces.event.AjaxBehaviorEvent

This event type extends from javax.faces.event.BehaviorEvent and it is broadcast from an AjaxBehavior. This class follows the standard JSF event / listener model, incorporating the usual methods as outlined in Section 3.4 "Event and Listener Model". This class is responsible for invoking the method implementation of javax.faces.event.AjaxBehaviorListener.processAjaxBehavior. Refer to the javadocs for more complete details about this class.

### javax.faces.event.AjaxBehaviorListener

This listener type extends from javax.faces.event.BehaviorListener and it is invoked in response to AjaxBehaviorEvents.

public void processAjaxBehavior(AjaxBehaviorEvent event)

AjaxBehaviorListener implementations implement this method to provide server side functionality in response to AjaxBehaviorEvents. See the javadocs for more details about this class.

#### 3.7.12 Adding Behavior To Components

Using the ClientBehaviorHolder interface (Section 3.2.9 "ClientBehaviorHolder") ClientBehavior instances can be added to components. For ClientBehavior implementations that extend UIComponentBase, the minimal requirement is to override getEventNames () to return a non-empty collection of the event names exposed by the ClientBehaviorHolder. A optional default event name may be specified as well. For example:

Here's an example code snippet from one of the Html components:

```
public class HtmlCommandButton extends
  javax.faces.component.UICommand implements ClientBehaviorHolder {
    ...
  private static final Collection<String> EVENT_NAMES =
    Collections.unmodifiableCollection(Arrays.asList("blur","change"
    ,"click","action",...));

  public Collection<String> getEventNames() {
      return EVENT_NAMES; }

  public String getDefaultEventName() {
      return "action"; }
    ...
```

Users of the component will be able to attach ClientBehavior instances to any of the event names specified by the getEventNames() implementation by calling ClientBehaviorHolder.addBehavior(eventName, clientBehavior).

# 3.7.13 Behavior Registration

JSF provides methods for registering Behavior implementations and these methods are similar to the methods used to register converters and validators. Refer to Section 7.1.12 "Object Factories" for the specifics about these methods.

# 3.7.13.1 XML Registration

JSF provides the usual faces-config.xml registration of custom component behavior implementations.

# 3.7.13.2 Registration By Annotation

JSF provides the @FacesBehavior annotation for registering custom behavior implementations.

```
@FacesBehavior(value="custom.behavior.Greet")
public class GreetBehavior extends BehaviorBase implements
Serializable {
...
}
```

# Standard User Interface Components

In addition to the abstract base class <code>UIComponent</code> and the abstract base class <code>UIComponentBase</code>, described in the previous chapter, JSF provides a number of concrete user interface component implementation classes that cover the most common requirements. In addition, component writers will typically create new components by subclassing one of the standard component classes (or the <code>UIComponentBase</code> class). It is anticipated that the number of standard component classes will grow in future versions of the JavaServer Faces specification.

Each of these classes defines the render-independent characteristics of the corresponding component as JavaBeans component properties. Some of these properties may be *value expressions* that indirectly point to values related to the current request, or to the properties of model data objects that are accessible through request-scope, session-scope, or application-scope attributes. In addition, the rendererType property of each concrete implementation class is set to a defined value, indicating that decoding and encoding for this component will (by default) be delegated to the corresponding Renderer.

# 4.1 Standard User Interface Components

This section documents the features and functionality of the standard UIComponent classes and implementations that are included in JavaServer Faces.

[P1-start-componentConstant] The implementation for each standard UIComponent class must specify two public static final String constant values:

- COMPONENT\_TYPE -- The standard component type identifier under which the corresponding component class is registered with the Application object for this application. This value may be used as a parameter to the createComponent() method.
- ? COMPONENT\_FAMILY -- The standard component family identifier used to select an appropriate Renderer for this component.[P1-end]

For all render-independent properties in the following sections (except for id, scope, and var) the value may either be a literal, or it may come from a value expression. Please see Section 5.1 "Value Expressions" for more information.

The following UML class diagram shows the classes and interfaces in the package javax.faces.component.

<< interface interface >> << interface interface >> << interface interface >> **ActionSource** StateHolder NamingContianer  $\triangle \triangle \triangle$ << interface interface >> ValueHolder << interface >> << interface interface >> ContextCallback UlComponent Δ << interface interface >> Δ ActionSource2 << interface interface >> EditableValueHolder UI ComponentBase Д Д UlGraphic **UI Command UIData** UINamingContainer UlForm UlPanel UISelectitem **UISelectitems** UIParameter UIMessage UIMessages UlOutput **UI ViewRoot** UlColumn UISelectOne Ulinput UISelectMany UISelectBoolean

FIGURE 4-1 The javax.faces.component package

# 4.1.1 UIColumn

UIColumn (extends UIComponentBase) is a component that represents a single column of data with a parent UIData component. The child components of a UIColumn will be processed once for each row in the data managed by the parent UIData.

# 4.1.1.1 Component Type

The standard component type for UIColumn components is "javax.faces.Column".

## 4.1.1.2 Properties

UIColumn adds the following render-independent properties:

Name	Access	Туре	Description
footer	RW	UIComponent	Convenience methods to get and set the "footer" facet for this component.
header	RW	UIComponent	Convenience methods to get and set the "header" facet for this component.

[P1-start-uicolumn] UIColumn specializes the behavior of render-independent properties inherited from the parent class as follows:

- ? The default value of the family property must be set to "javax.faces.Column".
- ? The default value of the rendererType property must be set to null.[P1-end]

## 4.1.1.3 Methods

UIColumn adds no new processing methods.

## 4.1.1.4 Events

UIColumn adds no new event handling methods.

# 4.1.2 UICommand

UICommand (extends UIComponentBase; implements ActionSource) is a control which, when activated by the user, triggers an application-specific "command" or "action." Such a component is typically rendered as a push button, a menu item, or a hyperlink.

# 4.1.2.1 Component Type

The standard component type for UICommand components is "javax.faces.Command".

## 4.1.2.2 Properties

UICommand adds the following render-independent properties.

Name	Access	Туре	Description
value	RW	Object	The value of this component, normally used as a label.

See Section 3.2.1 "ActionSource" for information about properties introduced by the implemented classes.

[P1-start-uicommand] UICommand components specialize the behavior of render-independent properties inherited from the parent class as follows:

- ? The default value of the family property must be set to "javax.faces.Command".
- 7 The default value of the rendererType property must be set to "javax.faces.Button".[P1-end]

## 4.1.2.3 Methods

UICommand adds no new processing methods. See Section 3.2.1 "ActionSource" for information about methods introduced by the implemented classes.

## 4.1.2.4 Events

UICommand adds no new event processing methods. See Section 3.2.1 "ActionSource" for information about event handling introduced by the implemented classes.

# 4.1.3 UIData

UIData (extends UIComponentBase; implements NamingContainer) is a component that represents a data binding to a collection of data objects represented by a DataModel instance (see Section 4.2.1 "DataModel"). Only children of type UIColumn should be processed by renderers associated with this component.

# 4.1.3.1 Component Type

The standard component type for UIData components is "javax.faces.Data"

# 4.1.3.2 Properties

UIData adds the following render-independent properties.

Name	Access	Туре	Description
dataModel	protected RW	DataModel	The internal value representation of the UIData instance. Subclasses might write to this property if they want to restore the internal model during the <i>Restore View Phase</i> or if they want to explicitly refresh the model for the <i>Render Response</i> phase.
first	RW	int	Zero-relative row number of the first row in the underlying data model to be displayed, or zero to start at the beginning of the data model.
footer	RW	UIComponent	Convenience methods to get and set the "footer" facet for this component.
header	RW	UIComponent	Convenience methods to get and set the "header" facet for this component.
rowCount	RO	int	The number of rows in the underlying DataModel, which can be -1 if the number of rows is unknown.
rowAvailable	RO	boolean	Return true if there is row data available for the currently specified rowIndex; else return false.
rowData	RO	Object	The data object representing the data for the currently selected rowIndex value.
rowIndex	RW	int	Zero-relative index of the row currently being accessed in the underlying DataModel, or -1 for no current row. See below for further information.
rows	RW	int	The number of rows (starting with the one identified by the first property) to be displayed, or zero to display the entire set of available rows.
value	RW	Object	The DataModel instance representing the data to which this component is bound, or a collection of data for which a DataModel instance is synthesized. See below for more information.
var	RW	String	The request-scope attribute (if any) under which the data object for the current row will be exposed when iterating.

See Section 3.2.3 "NamingContainer" for information about properties introduced by the implemented classes.

[P1-start-uidata] UIData specializes the behavior of render-independent properties inherited from the parent component as follows:

- ? The default value of the family property must be set to "javax.faces.Data".
- 7 The default value of the rendererType property must be set to "javax.faces.Table".[P1-end]

The current value identified by the value property is normally of type DataModel. [P1-start-uidataModel]However, a DataModel wrapper instance must automatically be provided by the JSF implementation if the current value is of one of the following types:

- ? java.util.List
- ? Array of java.util.Object
- ? java.sql.ResultSet (which therefore also supports javax.sql.RowSet)
- ? javax.servlet.jsp.jstl.sql.Result
- pava.util.Map (uses the wrapper for java.lang.Iterable by providing access to java.util.Map#entrySet())
- Any other Java object is wrapped by a DataModel instance with a single row. [P1-end]

Convenience implementations of DataModel are provided in the javax.faces.model package for each of the above (see Section 4.2.1.4 "Concrete Implementations"), and must be used by the UIData component to create the required DataModel wrapper.

### 4.1.3.3 Methods

UIData adds no new processing methods. However, the getDataModel() method is now protected, so implementations have access to the underlying data model. See Section 3.2.3 "NamingContainer" for information about methods introduced by the implemented classes.

UIData specializes the behavior of the getClientId() method inherited from its parent, in order to create a client identifier that includes the current rowIndex value (if it is not -1). Because UIData is a NamingContainer, this makes it possible for rendered client identifiers of child components to be row-specific.

UIData specializes the behavior of the queueEvent() method inherited from its parent, to wrap the specified event (bubbled up from a child component) in a private wrapper containing the current rowIndex value, so that this rowIndex can be reset when the event is later broadcast.

UIData specializes the behavior of the broadcast() method to unwrap the private wrapper (if this event was wrapped), and call setRowIndex() to re-establish the context in which the event was queued, followed by delivery of the event.

[P1-start-uidataDecode] UIData specializes the behavior of the processDecodes(), processValidators(), and processUpdates() methods inherited from its parent as follows:

- For each of these methods, the UIData implementation must iterate over each row in the underlying data model, starting with the row identified by the first property, for the number of rows indicated by the rows property, by calling the setRowIndex() method.
- When iteration is complete, set the rowIndex property of this component, and of the underlying DataModel, to zero, and remove any request attribute exposed via the var property.[P1-end]

UIData specializes the behavior of invokeOnComponent() inherited from UIComponentBase to examine the argument clientId and extract the rowIndex, if any, and position the data properly before proceeding to locate the component and invoke the callback. Upon normal or exception return from the callback the data must be repositioned to match how it was before invoking the callback. Please see the javadocs for UIData.invokeOnComponent() for more details.

## 4.1.3.4 Events

UIData adds no new event handling methods. SeeSection 3.2.3 "NamingContainer" for information about event handling introduced by the implemented classes.

# 4.1.4 UIForm

UIForm (extends UIComponentBase; implements NamingContainer) is a component that represents an input form to be presented to the user, and whose child components (among other things) represent the input fields to be included when the form is submitted.

[P1-start-uiformEncodeEnd] The encodeEnd() method of the renderer for UIForm must call ViewHandler.writeState() before writing out the markup for the closing tag of the form.[P1-end] This allows the state for multiple forms to be saved.

# 4.1.4.1 Component Type

The standard component type for UIForm components is "javax.faces.Form".

## 4.1.4.2 Properties

UIForm adds the following render-independent properties.

Name	Access	Туре	Description
prependId	RW	boolean	If true, this UIForm instance does allow its id to be pre-pendend to its descendent's id during the generation of clientIds for the descendents. The default value of this property is true.

[Pl-start-uiform] UIForm specializes the behavior of render-independent properties inherited from the parent component as follows:

- ? The default value of the family property must be set to "javax.faces.Form".
- 7 The default value of the rendererType property must be set to "javax.faces.Form".[Pl-end]

## 4.1.4.3 Methods.

```
public boolean isSubmitted();
public void setSubmitted(boolean submitted)
```

[P1-start-uiform-setSubmitted] The setSubmitted() method of each UIForm instance in the view must be called during the Apply Request Values phase of the request processing lifecycle, during the processing performed by the UIComponent.decode() method. If this UIForm instance represents the form actually being submitted on this request, the parameter must be set to true; otherwise, it must be set to false.[P1-end] The standard implementation of UIForm delegates the responsibility for calling this method to the Renderer associated with this instance.

[P1-start-uiform-submitted] The value of a UIForm's submitted property must not be saved as part of its state. [P1-

```
public void processDecodes(FacesContext context);
```

end]

Override UIComponent.processDecodes () to ensure that the submitted property is set for this component. If the submitted property decodes to false, do not process the children and return immediately.

```
public void processValidators(FacesContext context);
public void processUpdates(FacesContext context);
```

Override processValidators () and processUpdates () to ensure that the children of this UIForm instance are only processed if isSubmitted() returns true.

```
public void saveState(FacesContext context);
```

[P1-start-uiformSaveState] The saveState() method of UIForm must call setSubmitted(false) before calling super.saveState() as an extra precaution to ensure the submitted state is not persisted across requests.[P1-end].

```
protected String getContainerClientId(FacesContext context);
```

[P1-start-uiformPrependId]Override the parent method to ensure that children of this UIForm instance in the view have the form's clientId prepended to their clientIds if and only if the form's prependId property is true.[P1-end]

### 4.1.4.4 Events

UIForm adds no new event handling methods.

# 4.1.5 UIGraphic

UIGraphic (extends UIComponentBase) is a component that displays a graphical image to the user. The user cannot manipulate this component; it is for display purposes only.

## 4.1.5.1 Component Type

The standard component type for UIGraphic components is "javax.faces.Graphic".

# 4.1.5.2 Properties

The following render-independent properties are added by the UIGraphic component:

Name	Access	Туре	Description
url	RW	String	The URL of the image to be displayed. If this URL begins with a / character, it is assumed to be relative to the context path of the current web application. This property is a typesafe alias for the value property, so that the actual URL to be used can be acquired via a value expression.
value	RW	Object	The value of this component, normally used as a URL.

[P1-start-uigraphic] UIGraphic specializes the behavior of render-independent properties inherited from the parent component as follows:

- ? The default value of the family property must be set to "javax.faces.Graphic".
- 7 The default value of the rendererType property must be set to "javax.faces.Image".[P1-end]

## 4.1.5.3 Methods

UIGraphic adds no new processing methods.

## 4.1.5.4 Events

UIGraphic does not originate any standard events.

# 4.1.6 UIInput

UIInput (extends UIOutput, implements EditableValueHolder) is a component that both displays the current value of the component to the user (as UIOutput components do), and processes request parameters on the subsequent request that need to be decoded.

# 4.1.6.1 Component Type

The standard component type for UIInput components is "javax.faces.Input".

## 4.1.6.2 Properties

UIInput adds the following renderer independent properties.:

Name	Access	Туре	Description
requiredMess age	RW	String	ValueExpression enabled property. If non-null, this property is used as the summary and detail strings of the FacesMessage that is queued on the FacesContext instead of the default message for the required validaiton failure. Note that the message is fully internationalizable via either the f:loadBundle tag or via ResourceBundle access from the EL.
converterMes sage	RW	String	ValueExpression enabled property. If non-null, this property is used as the summary and detail strings of the FacesMessage that is queued on the FacesContext instead of the default message for conversion failure. Note that the message is fully internationalizable via either the f:loadBundle tag or via ResourceBundle access from the EL.
validatorMes sage	RW	String	ValueExpression enabled property. If non-null, this property is used as the summary and detail strings of the FacesMessage that is queued on the FacesContext instead of the default message for validation failure. Note that the message is fully internationalizable via either the f:loadBundle tag or via ResourceBundle access from the EL.

See Section 3.2.7 "EditableValueHolder" for information about properties introduced by the implemented interfaces.

[P1-start-uiinput]UIInput specializes the behavior of render-independent properties inherited from the parent component as follows:

- ? The default value of the family property must be set to "javax.faces.Input".
- ? The default value of the rendererType property must be set to "javax.faces.Text".
- The Converter specified by the converter property (if any) must also be used to perform String->Object conversions during decoding.[P1-end]
- If the value property has an associated ValueExpression, the setValue() method of that ValueExpression will be called during the *Update Model Values* phase of the request processing lifecycle to push the local value of the component back to the corresponding model bean property.

## 4.1.6.3 Methods

The following method is used during the *Update Model Values* phase of the request processing lifecycle, to push the converted (if necessary) and validated (if necessary) local value of this component back to the corresponding model bean property.

```
public void updateModel(FacesContext context);
```

The following method is over-ridden from UIComponent:

```
public void broadcast(FacesEvent event);
```

In addition to the default UIComponent.broadcast (javax.faces.event.FacesEvent) processing, pass the ValueChangeEvent being broadcast to the method referenced by the valueChangeListener property (if any).

```
public void validate(FacesContext context);
```

Perform the algorithm described in the javadoc to validate the local value of this UIInput..

```
public void resetValue();
```

Perform the algorithm described in the javadoc to reset this UIInput to the state where it has no local value. This method does not touch the value expresson associated with the "value" property.

### 4.1.6.4 Events

All events are described in Section 3.2.7 "Editable Value Holder".

#### 4.1.7 UIMessage

UIMessage (extends UIComponentBase) encapsulates the rendering of error message(s) related to a specified input component.

#### 4.1.7.1 Component Type

The standard component type for UIMessage components is "javax.faces.Message".

#### **Properties** 4.1.7.2

The following render-independent properties are added by the UIMessage component:

Name	Access	Туре	Description
for	RW	String	Identifier of the component for which to render error messages. If this component is within the same NamingContainer as the target component, this must be the component identifier. Otherwise, it must be an absolute component identifier (starting with ":"). See the UIComponent.findComponent() Javadocs for more information.
showDetail	RW	boolean	Flag indicating whether the "detail" property of messages for the specified component should be rendered. Default value is "true".
showSumma ry	RW	boolean	Flag indicating whether the "summary" property of messages for the specified component should be rendered. Default value is "false".

[P1-start-uimessage] UIMessage specializes the behavior of render-independent properties inherited from the parent component as follows:

- ? The default value of the family property must be set to "javax.faces.Message".
- The default value of the rendererType property must be set to "javax.faces.Message".[P1-end]

#### 4.1.7.3 Methods.

UIMessage adds no new processing methods.

#### 4.1.7.4 **Events**

UIMessage adds no new event handling methods.

# 4.1.8 UIMessages

UIMessage (extends UIComponentBase) encapsulates the rendering of error message(s) not related to a specified input component, or all enqueued messages.

## 4.1.8.1 Component Type

The standard component type for UIMessage components is "javax.faces.Messages".

## 4.1.8.2 Properties

The following render-independent properties are added by the UIMessages component:

Name	Access	Туре	Description
globalOn ly	RW	boolean	Flag indicating whether only messages <b>not</b> associated with any specific component should be rendered. If not set, all messages will be rendered. Default value is "false".
showDetail	RW	boolean	Flag indicating whether the "detail" property of messages for the specified component should be rendered. Default value is "false".
showSumma ry	RW	boolean	Flag indicating whether the "summary" property of messages for the specified component should be rendered. Default value is "true".

[P1-stat-uimessages] UIMessages specializes the behavior of render-independent properties inherited from the parent component as follows:

- ? The default value of the family property must be set to "javax.faces.Messages".
- The default value of the rendererType property must be set to "javax.faces.Messages".[P1-end]

## 4.1.8.3 Methods.

UIMessages adds no new processing methods.

## 4.1.8.4 Events

 ${\tt UIMessages} \ adds \ no \ new \ event \ handling \ methods.$ 

## 4.1.9 UIOutcomeTarget

UIOutcomeTarget (UIOutput) is a component that has a value and an outcome, either which may optionally be retrieved from a model tier bean via a value expression (see Section 5.1 "Value Expressions"), and is displayed to the user as a hyperlink, appearing in the form of a link or a button. The user cannot modify the value of the hyperlink, as it's for display purposes only. The target URL of the hyperlink is derived by passing the outcome to the ConfigurationNavigationHandler to retrieve the matching NavigationCase and then using the ViewHandler to translate the NavigationCase into an action URL. When the client activates the hyperlink, typically by clicking it, the target URL is retrieved using a non-faces request and the response is rendered.

This component introduces a scenario known as "preemptive navigation". The navigation case is resolved during the Render Response phase, before the client activates the link (and may never activate the link). The predetermined navigation is pursued after the client activates the link. In contrast, the UICommand components resolve and execute the navigation at once, after the Invoke Application phase.

The UIOutcomeTarget component allows the developer to leverage the navigation model while at the same time being able to generate bookmarkable, non-faces requests to be included in the response.

## 4.1.9.1 Component Type

The standard component type for UIOutcomeTarget is "javax.faces.OutcomeTarget".

## 4.1.9.2 Properties

The following render-independent properties are added by thec component:

Name	Access	Туре	
Outcome	RW	String	The logical outcome that is used to resolve a NavigationCase which in turn is used to build the target URL of this component.  Default value is the current view ID.
includePageParams	RW	boolean	Flag indicating whether the page parameters should be appended to the query string of the target URL. Default value is "false".

[P1-start-uioutcometarget] UIOutcomeTarget specializes the behavior of render-independent properties inherited from the parent component as follows:

- ? The default value of the family property must be set to "javax.faces.UIOutcomeTarget"
- ? The default value of the rendererType property must be set to "javax.faces.Link" [P1-end]

## 4.1.9.3 Methods

The UIOutcomeTarget adds no event handling methods.

## 4.1.9.4 Events

The UIOutcomeTarget adds no event handling methods.

# 4.1.10 UIOutput

UIOutput (extends UIComponentBase; implements ValueHolder) is a component that has a value, optionally retrieved from a model tier bean via a value expression (see Section 5.1 "Value Expressions"), that is displayed to the user. The user cannot directly modify the rendered value; it is for display purposes only:

## 4.1.10.1 Component Type

The standard component type for UIOutput components is "javax.faces.Output".

## 4.1.10.2 Properties

UIOutput adds no new render-independent properties. See Section 3.2.6 "ValueHolder" for information about properties introduced by the implemented classes.

[P1-start-uioutput] UIOutput specializes the behavior of render-independent properties inherited from the parent component as follows:

- ? The default value of the family property must be set to "javax.faces.Output".
- The default value of the rendererType property must be set to "javax.faces.Text".[P1-end]

## 4.1.10.3 Methods

UIOutput adds no new processing methods. See Section 3.2.6 "ValueHolder" for information about methods introduced by the implemented interfaces.

## 4.1.10.4 Events

UIOutput does not originate any standard events. See Section 3.2.6 "ValueHolder" for information about events introduced by the implemented interfaces.

#### UIPanel 4.1.11

UIPanel (extends UIComponentBase) is a component that manages the layout of its child components.

#### 4.1.11.1 Component Type

The standard component type for UIPanel components is "javax.faces.Panel".

#### 4.1.11.2 **Properties**

UIPanel adds no new render-independent properties.

[Pl-start-uipanel] UIPanel specializes the behavior of render-independent properties inherited from the parent component as follows:

- ? The default value of the family property must be set to "javax.faces.Panel".
- The default value of the rendererType property must be set to null.[P1-end]

#### 4.1.11.3 Methods

UIPanel adds no new processing methods.

#### 4.1.11.4 **Events**

UIPanel does not originate any standard events

## 4.1.12 UIParameter

UIParameter (extends UIComponentBase is a component that represents an optionally named configuration parameter that affects the rendering of its parent component. UIParameter components do not generally have rendering behavior of their own.

## 4.1.12.1 Component Type

The standard component type for UIParameter components is "javax.faces.Parameter".

## 4.1.12.2 Properties

The following render-independent properties are added by the UIParameter component:

Name	Access	Туре	Description
name	RW	String	The optional name for this parameter.
value	RW	Object	The value for this parameter.

[P1-start-uiparameter] UIParameter specializes the behavior of render-independent properties inherited from the parent component as follows:

- ? The default value of the family property must be set to "javax.faces.Parameter".
- ? The default value of the rendererType property must be set to null.[P1-end]

## 4.1.12.3 Methods

UIParameter adds no new processing methods.

## 4.1.12.4 Events

UIParameter does not originate any standard events

#### 4.1.13 UISelectBoolean

UISelectBoolean (extends UIInput) is a component that represents a single boolean (true or false) value. It is most commonly rendered as a checkbox.

#### 4.1.13.1 Component Type

The standard component type for UISelectBoolean components is "javax.faces.SelectBoolean".

#### 4.1.13.2 **Properties**

The following render-independent properties are added by the UISelectBoolean component:

Name	Access	Туре	Description
selected	RW	boolean	The selected state of this component. This property is a typesafe alias for the value property, so that the actual state to be used can be acquired via a value expression.

[P1-start-uiselectboolean] UISelectBoolean specializes the behavior of render-independent properties inherited from the parent component as follows:

- ? The default value of the family property must be set to "javax.faces.SelectBoolean".
- 7 The default value of the rendererType property must be set to "javax.faces.Checkbox".[P1-end]

#### 4.1.13.3 Methods

UISelectBoolean adds no new processing methods.

#### 4.1.13.4 **Events**

UISelectBoolean inherits the ability to send ValueChangeEvent events from its parent UIInput component.

## 4.1.14 UISelectItem

UISelectItem (extends UIComponentBase) is a component that may be nested inside a UISelectMany or UISelectOne component, and represents exactly one SelectItem instance in the list of available options for that parent component.

## 4.1.14.1 Component Type

The standard component type for UISelectItem components is "javax.faces.SelectItem".

## 4.1.14.2 Properties

The following render-independent properties are added by the UISelectItem component:

Name	Access	Туре	Description
itemDesc ription	RW	String	The optional description of this available selection item. This may be useful for tools.
itemDisable d	RW	boolean	Flag indicating that any synthesized SelectItem object should have its disabled property set to true.
itemLabel	RW	String	The localized label that will be presented to the user for this selection item.
itemValue	RW	Object	The server-side value of this item, of the same basic data type as the parent component's value. If the parent component type's value is a value expression that points at a primitive, this value must be of the corresponding wrapper type.
value	RW	javax.faces.mod el.SelectItem	The SelectItem instance associated with this component.

[P1-start-uiselectitem] UISelectItem specializes the behavior of render-independent properties inherited

- 7 The default value of the family property must be set to "javax.faces.SelectItem".
- ? The default value of the rendererType property must be set to null.
- If the value property is non-null, it must contain a SelectItem instance used to configure the selection item specified by this component.
- If the value property is a value expression, it must point at a SelectItem instance used to configure the selection item specified by this component.
- 7 If the value property is null, and there is no corresponding value expression, the itemDescription, itemDisabled, itemLabel and itemValue properties must be used to construct a new SelectItem representing the selection item specified by this component.[P1-end]

## 4.1.14.3 Methods

UISelectItem adds no new processing methods.

## 4.1.14.4 Events

UISelectItem does not originate any standard events.

#### **UISelectItems** 4.1.15

UISelectItems (extends UIComponentBase) is a component that may be nested inside a UISelectMany or UISelectOne component, and represents zero or more SelectItem instances for adding selection items to the list of available options for that parent component.

#### 4.1.15.1 Component Type

The standard component type for UISelectItems components is "javax.faces.SelectItems".

#### 4.1.15.2 **Properties**

The following render-independent properties are added by the UISelectItems component:

Name	Access	Туре	Description
value	RW	See below	The SelectItem instances associated with this component.

[P1-start-uiselectitems] UISelectItems specializes the behavior of render-independent properties inherited

- ? The default value of the family property must be set to "javax.faces.SelectItems".
- The default value of the rendererType property must be set to null.
- If the value property (or the value returned by a value expression associated with the value property) is non-null, it must contain a SelectItem bean, an array of SelectItem beans, a Collection of SelectItem beans, or a Map, where each map entry is used to construct a SelectItem bean with the key as the label property of the bean, and the value as the value property of the bean (which must be of the same basic type as the value of the parent component's value).[P1-end]

#### 4.1.15.3 Methods

UISelectItems adds no new processing methods.

#### 4.1.15.4 **Events**

UISelectItems does not originate any standard events.

# 4.1.16 UISelectMany

UISelectMany (extends UIInput) is a component that represents one or more selections from a list of available options. It is most commonly rendered as a combobox or a series of checkboxes.

## 4.1.16.1 Component Type

The standard component type for UISelectMany components is "javax.faces.SelectMany".

## 4.1.16.2 Properties

The following render-independent properties are added by the UISelectMany component:

Name	Access	Туре	Description
selected Values	RW	Object[] or array of primitives	The selected item values of this component. This property is a typesafe alias for the value property, so that the actual state to be used can be acquired via a value expression.

[P1-start-uiselectmany] UISelectMany specializes the behavior of render-independent properties inherited from the parent component as follows:

- 7 The default value of the family property must be set to "javax.faces.SelectMany".
- 7 The default value of the rendererType property must be set to "javax.faces.Listbox".[Pl-end]
- See the class Javadocs for UISelectMany for additional requirements related to implicit conversions for the value property.

## 4.1.16.3 Methods

[P1-start-uselectmany-validate] UISelectMany must provide a specialized validate() method which ensures that any decoded values are valid options (from the nested UISelectItem and UISelectItems children).[P1-end]

## 4.1.16.4 Events

UISelectMany inherits the ability to send ValueChangeEvent events from its parent UIInput component.

## 4.1.17 UISelectOne

UISelectOne (extends UIInput) is a component that represents zero or one selection from a list of available options. It is most commonly rendered as a combobox or a series of radio buttons.

## 4.1.17.1 Component Type

The standard component type for UISelectOne components is "javax.faces.SelectOne".

## 4.1.17.2 Properties

UISelectOne adds no new render-independent properties.

[P1-start-uiselectone] UISelectOne specializes the behavior of render-independent properties inherited from the parent component as follows:

- ? The default value of the family property must be set to "javax.faces.SelectOne".
- 7 The default value of the rendererType property must be set to "javax.faces.Menu".[Pl-end]

## 4.1.17.3 Methods

[P1-start-uiselectone-validate] UISelectOne must provide a specialized validate() method which ensures that any decoded value is a valid option (from the nested UISelectItem and UISelectItems children).[P1-end]

## 4.1.17.4 Events

UISelectOne inherits the ability to send ValueChangeEvent events from its parent UIInput component.

# 4.1.18 UIViewParameter

UIViewParameter (extends UIInput) is a component that allows the query parameters included in the request by UIOutcomTarget renderers to participate in the lifecycle. Please see the javadocs for the normative speficication of this component. Events.

#### 4.1.19 **UIViewRoot**

UIViewRoot (extends UIComponentBase;) represents the root of the component tree.

#### 4.1.19.1 Component Type

The standard component type for UIViewRoot components is "javax.faces.ViewRoot"

#### 4.1.19.2 **Properties**

The following render-independent properties are added by the UIViewRoot component:

Name	Access	Туре	Description
locale	RW	java.util.Locale	The Locale to be used in localizing the response for this view.
renderKitId	RW	String	The id of the RenderKit used to render this page.
viewId	RW	String	The view identifier for this view.
beforePhaseListener	RW	MethodExpressi on	MethodExpression that will be invoked before all lifecycle phases except for <i>Restore View</i> .
afterPhaseListener	RW	MethodExpressi on	MethodExpression that will be invoked after all lifecycle phases except for <i>Restore View</i> .
viewMap	RW	java.util.Map	The Map that acts as the interface to the data store that is the "view scope".

For an existing view, the locale property may be modified only from the event handling portion of *Process Validations* phase through Invoke Application phase, unless it is modified by an Apply Request Values event handler for an ActionSource or EditableValueHolder component that has its immediate property set to true (which therefore causes Process Validations, Update Model Values, and Invoke Application phases to be skipped).

[P1-start-viewmap] The viewMap property is lazily created the first time it is accessed, and it is destroyed when a different UIViewRoot instance is installed from a call to FacesContext.setViewRoot(). After the Map is created a PostConstructViewMapEvent must be published using UIViewRoot as the event source. Immediately before the Map is destroyed, a PreDestroyViewMapEvent must be published using UIViewRoot as the event source. [P1-end]

[P1-start-uiviewroot] UIViewRoot specializes the behavior of render-independent properties inherited from the parent component as follows:

- ? The default value of the family property must be set to "javax.faces.ViewRoot".
- ? The default value of the rendererType property must be set to null.[P1-end]

## 4.1.19.3 Methods

The following methods are used for adding UIComponent resources to a target area in the view, and they are also used for retrieving UIComponent resources from a target area in the view.

```
public void addComponentResource(FacesContext context,
UIComponent componentResource);
```

Add componentResource, that is assumed to represent a resource instance, to the current view. A resource instance is rendered by a resource Renderer (such as ScriptRenderer, StylesheetRenderer) as described in the Standard HTML RenderKit. This method will cause the resource to be rendered in the "head" element of the view.

```
public void addComponentResource(FacesContext context,
   UIComponent componentResource, String target);
```

Add componentResource, that is assumed to represent a resource instance, to the current view at the specified target location. [P1-start-addComponentResource] The resource must be added using the algorithm outlined in this method's Javadocs.[P1-end]

```
public List<UIComponent> getComponentResources(String target);
```

Return a List of UIComponent instances residing under the facet identified by target. Each UIComponent instance in the List represents a resource. [P1-start-getCompRes] The List must be formulated in accordance with this method's Javadocs. [P1-end]

UIViewRoot specializes the behavior of the UIComponent.queueEvent() method to maintain a list of queued events that can be transmitted later. It also specializes the behavior of the processDecodes(), processValidators(), processUpdates(), and processApplication() methods to broadcast queued events to registered listeners. UIViewRoot clears any remaining events from the event queue in these methods if responseComplete() or renderResponse() has been set on the FacesContext. Please see Section 2.2.2 "Apply Request Values", Section 2.2.3 "Process Validations", Section 2.2.4 "Update Model Values" and Section 2.2.5 "Invoke Application" for more details.

## 4.1.19.4 Events

UIViewRoot is a source of PhaseEvent events, which are emitted when the instance moves through all phases of the request processing lifecycle except *Restore View*. This phase cannot emit events from UIViewRoot because the UIViewRoot instance isn't created when this phase starts. See Section 12.2 "PhaseEvent" and Section 12.3 "PhaseListener" for more details on the event and listener class.

```
public void addPhaseListener(PhaseListener listener);
public void removePhaseListener(VPhaseListener listener);
public List<PhaseListener> getPhaseListeners();
```

[P1-start-events]UIViewRoot must listen for the top level PostAddToViewEvent event sent by the *Restore View* phase. Refer to *Section 2.2.1 "Restore View"* for more details about the publishing of this event. Upon receiving this event, UIViewRoot must cause any "after" *Restore View* phase listeners to be called.[P1-end]

UIViewRoot is also the source for several kinds of system events. The system must publish a PostAddToViewEvent, with the UIViewRoot as the source, during the Restore View phase, immediately after the new UIViewRoot is set into the FacesContext for the request. The system must publish a PreRenderView event, with UIViewRoot as the source, during the Render Response phase, immediately before ViewHandler.renderView() is called.

#### 4.1.19.5 Partial Processing

UIViewRoot adds special behavior to processDecodes, processValidators, processUpdates, getRendersChildren and encodeChildren to facilitate partial processing - namely the ability to have one or more components processed through the execute and/or render phases of the request processing lifecycle. Refer to Section 13.4 "Partial View Traversal", Section 13.4.2 "Partial View Processing", Section 13.4.3 "Partial View Rendering" for an overview of partial processing. [P1-start-viewroot-partial]UIViewRoot must perform partial processing as outlined in the Javadocs for the "processXXX" and "encodeXXX" methods if the current request is a partial request.[P1-end]

# 4.2 Standard UIComponent Model Beans

Several of the standard UIComponent subclasses described in the previous section reference JavaBean components to represent the underlying model data that is rendered by those components. The following subsections define the standard UIComponent model bean classes.

## 4.2.1 DataModel

DataModel is an abstract base class for creating wrappers around arbitrary data binding technologies. It can be used to adapt a wide variety of data sources for use by JavaServer Faces components that want to support access to an underlying data set that can be modelled as multiple rows. The data underlying a DataModel instance is modelled as a collection of row objects that can be accessed randomly via a zero-relative index

## 4.2.1.1 Properties

An instance of DataModel supports the following properties:

Name	Access	Type	Description
rowAvailable	RO	boolean	Flag indicating whether the current rowIndex value points at an actual row in the underlying data.
rowCount	RO	int	The number of rows of data objects represented by this DataModel instance, or -1 if the number of rows is unknown.
rowData	RO	Object	An object representing the data for the currently selected row.  DataModel implementations must return an object that be successfully processed as the "base" parameter for the PropertyResolver in use by this application. If the current rowIndex value is -1, null is returned.
rowIndex	RW	int	Zero-relative index of the currently selected row, or -1 if no row is currently selected. When first created, a DataModel instance must return -1 for this property.
wrappedData	RW	Object	Opaque property representing the data object wrapped by this DataModel. Each individual implementation will restrict the types of Object(s) that it supports.

## 4.2.1.2 Methods

DataModel must provide an iterator() to iterate over the row data for this model.

## 4.2.1.3 Events

No events are generated for this component.

## 4.2.1.4 Concrete Implementations

[P1-start-datamodel] The JSF implementation must provide concrete implementations of DataModel (in the javax.faces.model package) for the following data wrapping scenarios:

- ? ArrayDataModel -- Wrap an array of Java objects.
- ? ListDataModel -- Wrap a java.util.List of Java objects.
- ? ResultDataModel -- Wrap an object of type javax.servlet.jsp.jstl.sql.Result (the query results from JSTL's SQL tag library)
- ? ResultSetDataModel -- Wrap an object of type java.sql.ResultSet (which therefore means that javax.sql.RowSet instances are also supported).
- ? ScalarDataModel -- Wrap a single Java object in what appears to be a one-row data set.

Each concrete <code>DataModel</code> implementation must extend the <code>DataModel</code> abstract base class, and must provide a constructor that accepts a single parameter of the object type being wrapped by that implementation (in addition to a zero-args constructor). <code>[P1-end]</code> See the JavaDocs for specific implementation requirements on <code>DataModel</code> defined methods, for each of the concrete implementation classes.

# 4.2.2 SelectItem

SelectItem is a utility class representing a single choice, from among those made available to the user, for a UISelectMany or UISelectOne component. It is not itself a UIComponent subclass.

## 4.2.2.1 Properties

An instance of SelectItem supports the following properties:

Name	Access	Туре	Description
description	RW	String	A description of this selection item, for use in development tools.
disabled	RW	boolean	Flag indicating that this option should be rendered in a fashion that disables selection by the user. Default value is false.
label	RW	String	Label of this selection item that should be rendered to the user.
value	RW	Object	The server-side value of this item, of the same basic data type as the parent component's value. If the parent component type's value is a value expression that points at a primitive, this value must be of the corresponding wrapper type.

## 4.2.2.2 Methods

An instance of SelectItem supports no additional public processing methods.

## 4.2.2.3 Events

An instance of SelectItem supports no events.

# 4.2.3 SelectItemGroup

SelectItemGroup is a utility class extending SelectItem, that represents a group of subordinate SelectItem instances that can be rendered as a "sub-menu" or "option group". Renderers will typically ignore the value property of this instance, but will use the label property to render a heading for the sub-menu.

## 4.2.3.1 Properties

An instance of SelectItemGroup supports the following additional properties:

Name	Access	Туре	Description
selectItems	RW	SelectItem[]	Array of SelectItem instances representing the subordinate selection items that are members of the group represented by this SelectItemGroup instance.

Note that, since SelectItemGroup is a subclass of SelectItem, SelectItemGroup instances can be included in the selectItems property in order to create hierarchies of subordinate menus. However, some rendering environments may limit the depth to which such nesting is supported; for example, HTML/4.01 does not allow an optgroup> to be nested inside another optgroup> within a <select> control.

## 4.2.3.2 Methods

An instance of SelectItemGroup supports no additional public processing methods.

## 4.2.3.3 Events

An instance of SelectItemGroup supports no events.

# Expression Language and Managed Bean Facility

In the descriptions of the standard user interface component model, it was noted that all attributes, and nearly all properties can have a *value expression* associated with them (see Section 3.1.4 "ValueExpression properties"). In addition, many properties, such as action, actionListener, validator, and valueChangeListener can be defined by a *method expression* pointing at a public method in some class to be executed. This chapter describes the mechanisms and APIs that JavaServer Faces utilizes in order to evaluate value expressions and method expressions.

JavaServer Faces relies on the Unified Expression Language (Unified EL, or just EL) provided by version 2.1 of the JavaServer Pages specification (JSR-245). The EL is described in a separate specification document delivered as part of the JSP 2.1 spec. Please consult that document for complete details about the EL.

Versions 1.0 and 1.1 of JavaServer Faces included a built in expression language and required an implementation of it. The API for this old JSF EL is still preserved as deprecated classes and methods, and implementations must still support that API. Please consult the Section 2.3.0.1 "Guide to Deprecated Methods Relating to the Unified EL and their Corresponding Replacements" for details. This chapter will focus exclusively on how Faces leverages and integrates with the Unified EL. It does not describe how the Unified EL operates.

# 5.1 Value Expressions

## 5.1.1 Overview

To support binding of attribute and property of values to dynamically calculated results, the name of the attribute or property can be associated with a value expression using the setValueExpression() method. Whenever the dynamically calculated result of evaluating the expression is required, the getValue() method of the ValueExpression is called, which returns the evaluated result. Such expressions can be used, for example, to dynamically calculate a component value to be displayed:

```
<h:outputText value="#{customer.name}"/>
```

which, when this page is rendered, will retrieve the bean stored under the "customer" key, then acquire the name property from that bean and render it.

Besides the component value itself, value expressions can be used to dynamically compute attributes and properties. The following example checks a boolean property manager on the current user bean (presumably representing the logged-in user) to determine whether the salary property of an employee should be displayed or not:

```
<h:outputText rendered="#{user.manager}" value=
"#{employee.salary}"/>
```

which sets the rendered property of the component to false if the user is not a manager, and therefore causes this component to render nothing.

The Unified Expression Language has a powerful set of coercion rules that automatically convert the type of the value to the appropriate type. These rules occasionally rely on the JavaBeans PropertyEditor facility to perform this conversion. Note that this conversion is entirely separate from normal JSF Conversion.

Value expressions can also be used to set a value from the user into the item obtained by evaluating the expression. For example:

```
<h:inputText value="#{employee.number}"/>
```

When the page is rendered, the expression is evaluated as an r-value and the result is displayed as the default value in the text field. When the page is submitted, the expression is evaluated as an l-value, and the value entered by the user (subject to conversion and validation as usual) is pushed into the expression.

# 5.1.2 Value Expression Syntax and Semantics

Please see Section 1.2 of the *Expression Language Specification, Version 2.1* for the complete specification of ValueExpression syntax and semantics.

# 5.2 MethodExpressions

Method expressions are a very similar to value expressions, but rather than supporting the dynamic retrieval and setting of properties, method expressions support the invocation (i.e. execution) of an arbitrary public method of an arbitrary object, passing a specified set of parameters, and returning the result from the called method (if any). They may be used in any phase of the request processing lifecycle; the standard JSF components and framework employ them (encapsulated in a MethodExpression object) at the following times:

- Puring Apply Request Values or Invoke Application phase (depending upon the state of the immediate property), components that implement the ActionSource2 behavioral interface (see Section 3.2.2 "ActionSource2") utilize MethodExpressions as follows:
  - If the actionExpression property is specified, it must be a MethodExpression expression that identifies an Application Action method (see Section 7.3 "Application Actions") that takes no parameters and returns a String.
  - It's possible to have a method expression act as an ActionListener by using the classs MethodExpressionActionListener to wrap a method expression and calling the addActionListener() method on the ActionSource. The method expression wrapped inside the MethodExpressionActionListener must identify a public method that accepts an ActionEvent (see Section 3.4.2.1 "Event Classes") instance, and has a return type of void. The called method has exactly the same responsibilities as the processAction() method of an ActionListener instance (see Section 3.4.2.2 "Listener Classes") that was built in to a separate Java class.
- During the *Apply Request Values* or *Process Validations* phase (depending upon the state of the immediate property), components that implement EditableValueHolder (such as UIInput and its subclasses) components (see Section 3.2.7 "EditableValueHolder") utilize method expressions as follows:
  - The user can use the MethodExpressionValidator class to wrap a method expression that identifies a public method that accepts a FacesContext instance and a UIComponent instance, and an Object containing the value to be validated, and has a return type of void. This MethodExpressionValidator instance can then be added as a normal Validator using the EditableValueHolder.addValidator() method. The called method has exactly the same responsibilities as the validate() method of a Validator instance (see Section 3.5.2 "Validator Classes") that was built in to a separate Java class.

The user can use the MethodExpressionValueChangeListener class to wrap a method expression that identifies a public method that accepts a ValueChangeEvent (see Section 3.4.2.1 "Event Classes") instance, and has a return type of void. This MethodExpressionValueChangeListener instance can then be added as a normal ValueChangeListener using EditableValueHolder.addValueChangeListener(). The called method has exactly the same responsibilities as the processValueChange() method of a ValueChangeListener instance (see Section 3.4.2.2 "Listener Classes") that was built in to a separate Java class.

Here is the set of component properties that currently support MethodBinding, and the method signatures to which they must point:

TABLE 5-1 component properties whose type is **DEPRECATED** MethodBinding

component property	method signature
DEPRECATED action	<pre>public String <methodname>();</methodname></pre>
<b>DEPRECATED</b> actionListener	<pre>public void <methodname>(javax.faces.event.ActionEvent);</methodname></pre>
<b>DEPRECATED</b> validator	<pre>public void <methodname>(javax.faces.context.FacesConte xt, javax.faces.component.UIComponent, java.lang.Object);</methodname></pre>
DEPRECATED valueChangeListener	<pre>public void <methodname>(javax.faces.event.ValueChangeE vent);</methodname></pre>

Note that for any of the parameters for the above methods may also be a subclass of what is listed above. For the above properties that are marked as **DEPRECATED**, wrapper classes have been added that wrap a MethodExpression and implement the appropriate listener interface, allowing the wrapped expression to be added as a strongly typed listener, using the normal add\* () pattern Here is the list of such wrapper classes:

TABLE 5-2 MethodExpression wrappers to take the place of DEPRECATED MethodBinding properties

component listener		
property	Wrapper class	method signature
actionListener	<pre>javax.faces.event.Me thodExpressionAction Listener</pre>	<pre>public void <methodname>(javax.faces.event .ActionEvent);</methodname></pre>
validator	<pre>javax.faces.validato r.MethodExpressionVa lidator</pre>	<pre>public void <methodname>(javax.faces.conte xt.FacesContext, javax.faces.component.UICompon ent, java.lang.Object);</methodname></pre>
valueChangeLis tener	<pre>javax.faces.event.Me thodExpressionValueC hangeListener</pre>	<pre>public void <methodname>(javax.faces.event .ValueChangeEvent);</methodname></pre>

The MethodBinding typed action property of ActionSource is deprecated and has been replaced by the MethodExpression typed actionExpression property of ActionSource2.

## 5.2.1 MethodExpression Syntax and Semantics

The exact syntax and semantics of MethodExpression are now the domain of the Unified EL. Please see Section 1.2.1.2 of the Expression Language Specification, Version 2.1.

# 5.3 The Managed Bean Facility

As of version 2.3 of this specification, use of the managed bean facility as specified in this section is strongly discouraged. A better and more cohesively integrated solution for solving the same problem is to use Contexts and Dependency Injection (CDI), as specified in JSR-365. (See Section "Other Java<sup>TM</sup> Platform Specifications").

Perhaps the biggest value-add of bringing EL concepts to Faces happens when the EL is combined with the managed bean facility. This feature allows the user to configure an entire complex tree of POJO beans, including how they should be scoped and populated with initial values, and expose them to EL expressions. Please see *Section 5.3.1 "Managed Bean Configuration Example"*.

The Managed Bean Creation facility is configured by the existence of <managed-bean> elements in one or more application configuration resources (see Section 11.4 "Application Configuration Resources"). Note that a special provision has been made for application configuration resource files residing within META-INF/managed-beans.xml entries on the application classpath. Please see Section 11.4.5 "Application Configuration Resource Format" for the normative spec requirement. Such elements describe the characteristics of a bean to be created, and properties to be initialized, with the following nested elements:

- <managed-bean-name> -- The key under which the created bean can be retrieved; also the key in the scope under which the created bean will be stored, unless the value of <managed-bean-scope> is set to none.

- ? ! ! ! = Used to configure managed beans that are themselves instances of java.util.List or java.util.Map, respectively. See below for details on the contents of these elements.
- ? <managed-property> -- Zero or more elements used to initialize the properties of the newly instantiated bean (see below).

After the new managed bean instance is instantiated, but before it is placed into the specified scope (if any), each nested <managed-property> element must be processed and a call to the corresponding property setter must be made to initialize the value of the corresponding property. If the managed bean has properties not referenced by <managed-property> elements, the values of such properties will not be affected by the creation of this managed bean; they will retain whatever default values are established by the constructor.

Each <managed-property> element contains the following elements used to configure the execution of the corresponding property setter call:

? <

- Exactly one of the following sub-elements that can be used to initialize the property value in a number of different ways:
  - <map-entries> -- A set of key/value pairs used to initialize the contents of a property of type java.util.Map (see below for more details).
  - <null-value/> -- An empty element indicating that this property must be explicitly initialized to null. This element is not allowed if the underlying property is of a Java primitive type.
  - <value> -- A String value that will have any leading and trailing spaces stripped, and then be converted (according to the rules described in the JSP Specification for the <jsp:setProperty> action) to the corresponding data type of the property, prior to setting it to this value.

As described above, the <map-entries> element is used to initialize the key-value pairs of a property of type java.util.Map. This element may contain the following nested elements:

- <key-class> -- Optional element specifying the fully qualified class name for keys in the map to be created. If not specified, java.lang.String is used.
- value-class> -- Optional element specifying the fully qualified class name for values in the map to be created.
  If not specified, java.lang.String is used.
- <map-entry> -- Zero or more elements that define the actual key-value pairs for a single entry in the map. Nested inside is a <key> element to define the key, and then exactly one of <null-value>, <value> to define the value. These elements have the same meaning as when nested in a <managed-property> element, except that they refer to an individual map entry's value instead of the entire property value.

As described above, the t-entries> element is used to initialize a set of values for a property of type array or java.util.List. This element may contain the following nested elements:

- value-class> -- Optional element specifying the fully qualified class name for values in the map to be created.
  If not specified, java.lang.String is used.
- Zero or more elements of type <null-value>, <value> to define the individual values to be initialized. These elements have the same meaning as when nested in a <managed-property> element, except that they refer to an individual list element instead of the entire property value.

The following general rules apply to the operation of the Managed Bean Creation facility:

- Properties are assigned in the order that their <managed-property> elements are listed in the application configuration resource.
- If a managed bean has writeable properties that are not mentioned in <managed-property> elements, the values of those properties are not assigned any values.
- The bean instantiation and population with properties must be done lazily, when an EL expression causes the bean to be referenced. For example, this is the case when a ValueExpression or MethodExpression has its getValue() or setValue() method called.
- Due to the above mentioned laziness constraint, any error conditions that occur below are only required to be manifested at runtime. However, it is conceivable that tools may want to detect these errors earlier; this is perfectly acceptable. The presense of any of the errors described below, until the end of this section, must not prevent the application from deploying and being made available to service requests.
- <sup>7</sup> [P1-start managed bean config error conditions] It is an error to specify a managed bean class that does not exist, or that cannot be instantiated with a public, zero-args constructor.
- It is an error to specify a property-name> for a property that does not exist, or does not have a public setter method, on the specified managed bean class.
- It is an error to specify a <value> element that cannot be converted to the type required by a managed property, or that, when evaluated, results in a value that cannot be converted to the type required by a managed property. [P1-end]

- If the type of the property referenced by the <managed-property> element is a Java enum, the contents of the <value> element must be a String that yields a valid return from java.lang.Enum.valueOf(PROPERTY\_CLASS, VALUE) where PROPERTY\_CLASS is the java.lang.Class for the property and VALUE is the contents of the <value> element in the application configuration resource. If any exception is thrown from Enum.valueOf() it is an error.
- P1-start managed bean scope errors] It is an error for a managed bean created through this facility to have a property that points at an object stored in a scope with a (potentially) shorter life span. Specifically, this means, for an object created with the specified <managed-bean-scope>, then <value> evaluations can only point at created objects with the specified managed bean scope:
  - none -- none
  - application -- none, application
  - ? session -- none, application, session
  - view -- none, application, session, view
  - request -- none, application, session, view, request [P1-end]
- If a bean points to a property whose value is a mixed expression containing literal strings and expressions, the net scope of the mixed expression is considered to be the scope of the narrowest sub-expression, excluding expressions in the none scope.
- [P1-start implicit objects in request scope] Data accessed via an implicit object is also defined to be in a scope. The following implicit objects are considered to be in request scope:
  - cookie
  - ? facesContext
  - ? header
  - neaderValues
  - ? param
  - paramValues
  - ? request
  - ? requestScope
  - view [P1-end]
- ? [P1-start implicit objects in session scope] The only implicit objects in session scope are session and sessionScope [P1-end]
- <sup>7</sup> [P1-start implicit objects in application scope] The following implicit objects are considered to be in application scope:
  - ? application
  - applicationScope
  - initParam [P1-end]
- <sup>7</sup> [P1-start cyclic references error] It is an error to configure cyclic references between managed beans. [P1-end]
- P1-start managed bean names correctness] Managed bean names must conform to the syntax of a Java language identifier. [P1-end]

The initialization of bean properties from <map-entries> and list-entries> elements must adhere to the following algorithm, though any confirming implementation may be used.

For <map-entries>:

- 1. Call the property getter, if it exists.
- 2. If the getter returns null or doesn't exist, create a java.util.HashMap, otherwise use the returned java.util.Map.

- 3. Add all entries defined by nested <map-entry> elements in the order they are listed, converting key values defined by nested <key> elements to the type defined by <key-class> and entry values defined by nested <value> elements to the type defined by <value-class>. If a value is given as a value expression, evaluate the reference and store the result, converting to <value-class> if necessary. If <key-class> and/or <value-class> are not defined, use java.lang.String. Add null for each <null-value> element.
- 4. If a new java.util.Map was created in step 2), set the property by calling the setter method, or log an error if there is no setter method.

For <list-entries>:

- 1. Call the property getter, if it exists.
- 2. If the getter returns null or doesn't exist, create a java.util.ArrayList, otherwise use the returned Object (an array or a java.util.List).
- 3. If a List was returned or created in step 2), add all elements defined by nested <value> elements in the order they are listed, converting values defined by nested <value> elements to the type defined by <value-class>. If a value is given as a value expression, evaluate the reference and store the result, converting to <value-class> if necessary. If a <value-class> is not defined, use the value as-is (i.e., as a java.lang.String). Add null for each <null-value> element.
- 4. If an array was returned in step 2), create a java.util.ArrayList and copy all elements from the returned array to the new List, wrapping elements of a primitive type. Add all elements defined by nested <value> elements as described in step 3).
- 5. If a new java.util.List was created in step 2) and the property is of type List, set the property by calling the setter method, or log an error if there is no setter method.
- 6. If a new java.util.List was created in step 2) and the property is a java array, convert the List into an array of the property type, and set it by calling the setter method, or log an error if there is no setter method.
- 7. If a new java.util.List was created in step 4), convert the List to an array of the proper type for the property and set the property by calling the setter method, or log an error if there is no setter method.

# 5.3.1 Managed Bean Configuration Example

The following <managed-bean> elements might appear in one or more application configuration resources (see Section 11.4 "Application Configuration Resources") to configure the behavior of the Managed Bean Creation facility.

Assume that your application includes CustomerBean with properties mailingAddress and shippingAddress of type Address (along with additional properties that are not shown), and AddressBean implementation classes with String properties of type street, city, state, country, and postalCode.

```
<managed-bean>
 <description>
   A customer bean will be created as needed, and stored in
   request scope. Its "mailingAddress" and "streetAddress"
   properties will be initialized by virtue of the fact that the
   "value" expressions will not encounter any object under
   key "addressBean" in any scope.
 </description>
 <managed-bean-name>customer</managed-bean-name>
 <managed-bean-class>
   com.mycompany.mybeans.CustomerBean
 </managed-bean-class>
 <managed-bean-scope> request </managed-bean-scope>
 <managed-property>
   cproperty-name>mailingAddress/property-name>
   <value>#{addressBean}</value>
 </managed-property>
 <managed-property>
   property-name>shippingAddress
   <value>#{addressBean}</value>
 </managed-property>
 <managed-property>
   customerType
   <value>New</value> <!-- Set to literal value -->
 </managed-property>
</managed-bean>
```

```
<managed-bean>
  <description>
   A new AddressBean will not be added to any scope, because we only want to create instances when a CustomerBean creation asks for them. Therefore, we set the scope to "none".
  </description>
  <managed-bean-name>addressBean</managed-bean-name>
  <managed-bean-class>
      com.mycompany.mybeans.AddressBean
  </managed-bean-class>
  <managed-bean-scope> none </managed-bean-scope>
  </managed-bean>
```

If a value expression "#{customer.mailingAddress.city}" were to be evaluated by the JSF implementation, and there was no object stored under key "customer" in request, view, session, or application scope, a new CustomerBean instance will be created and stored in request scope, with its mailingAddress and shippingAddress properties being initialized to instances of AddressBean as defined by the configuration elements shown above. Then, the evaluation of the remainder of the expression can proceed as usual.

Although not used by the JSF implementation at application runtime, it is also convenient to be able to indicate to JSF tools (at design time) that objects of particular types will be created and made available (at runtime) by some other means. For example, an application configuration resource could include the following information to declare that a JDBC data source instance will have been created, and stored in application scope, as part of the application's own startup processing.

```
<referenced-bean>
  <description>
   A JDBC data source will be initialized and made available in
   some scope (presumably application) for use by the JSF based
   application when it is actually run. This information is not
   used by the JSF implementation itself; only by tools.
  </description>
  <referenced-bean-name> dataSource </referenced-bean-name>
  <referenced-bean-class>
    javax.sql.DataSource
  </referenced-bean-class>
  </referenced-bean-class>
  </referenced-bean-class></referenced-bean-class></referenced-bean-class></referenced-bean-class></referenced-bean-class></referenced-bean-class></referenced-bean-class></referenced-bean-class></referenced-bean-class></referenced-bean-class>
```

This information can be utilized by the tool to construct user interfaces based on the properties of the referenced beans.

# 5.4 Managed Bean Annotations

JSF 2.0 introduced several annotations, in the package <code>javax.faces.bean</code>, that act as analogs to the managed bean configuration syntax in the application configuration resources described earlier in this chapter. JSF 2.0 is a component specification of Java EE 6, which also includes a much more powerful and complete set of annotations, from several other component specifications, most notably Contexts and Dependency Injection (CDI). These annotations are also usable with JSF. The annotations in the package <code>javax.faces.bean</code> will be deprecated in a version of the JSF specification after 2.2. Therefore, developers are strongly recommended avoid using those annotations and instead use the ones from Java EE 6.

# 5.4.1 JSF Managed Classes and Java EE Annotations

JSF Implementations that are running as a part of Java EE 5 (or later) must allow managed bean implementations to use the annotations specified in section 14.5 of the Servlet 2.5 Specification to allow the container to inject references to container managed resources into a managed bean instance before it is made accessible to the JSF application. Only beans declared to be in request, session, or application scope are eligible for resource injection.

In addition to managed beans being injectable in this manner, the following JSF artifacts are also injectable.

**TABLE 5-3** JSF Artifacts Eligible for Injection

```
Artifact Type

javax.el.ELResolver

javax.faces.application.ApplicationFactory

javax.faces.application.NavigationHandler

javax.faces.application.ResourceHandler

javax.faces.application.StateManager

javax.faces.component.visit.VisitContextFactory
```

TABLE 5-3 JSF Artifacts Eligible for Injection

# Artifact Type javax.faces.context.ExceptionHandlerFactory javax.faces.context.ExternalContextFactory javax.faces.context.FacesContextFactory javax.faces.context.PartialViewContextFactory javax.faces.event.ActionListener javax.faces.event.SystemEventListener javax.faces.lifecycle.ClientWindowFactory javax.faces.lifecycle.LifecycleFactory javax.faces.event.PhaseListener javax.faces.event.PhaseListener javax.faces.render.RenderKitFactory javax.faces.view.ViewDeclarationLanguageFactory javax.faces.view.facelets.FaceletCacheFactory javax.faces.view.facelets. TagHandlerDelegateFactory

Please consult the Java 2 Platform Enterprise Edition Specification 6.0 for complete details of this feature. Here is a summary of the Java EE annotations one may use in a managed bean or other artifact from the preceding table. [P1-start valid annotations in a managed bean]

```
@javax.inject.Inject
@javax.inject.Named
@javax.inject.Qualifier
@javax.inject.Scope
@javax.inject.Singleton
@javax.enterprise.context.ApplicationScoped
@javax.enterprise.context.ConversationScoped
@javax.enterprise.context.Dependent
@javax.enterprise.context.RequestScoped
@javax.enterprise.context.SessionScoped
@javax.annotation.Resource
@javax.annotation.Resources
@javax.ejb.EJB
@javax.ejb.EJBs
@javax.xml.ws.WebServiceRef
@javax.xml.ws.WebServiceRefs
@javax.persistence.PersistenceContext
@javax.persistence.PersistenceContexts
```

```
@javax.persistence.PersistenceUnit
@javax.persistence.PersistenceUnits [P1-end]
```

Following is an example of valid usages of this feature in a managed bean or other artifact in the preceding table.

```
public class User extends Object {
  private @EJB ShoppingCart cart;
  private @Resource Inventory inventory;
  private DataSource customerData;

  @Resource(name="customerData")
  private void setCustomerData(DataSource data) {
    customerData = data;
  }

  public String getOrderSummary() {
    // Do something with the injected resources
    // And generate a textual summary of the order
  }
}
```

This example illustrates that the above annotations can be attached to instance variables or to JavaBeans setters. The JSF implementation running in a Java EE 5 container must guarantee that the injections are performed before the bean is handed back to the user. Generally, this is done by performing the injection immediately after the lazy instantiation of the managed bean.

# 5.4.2 Managed Bean Lifecycle Annotations

JSF implementations running in a Java EE 5 compliant container must support attaching the @PostConstruct and @PreDestroy annotations to aid in awareness of the managed-bean lifecycle.

Methods on managed beans declared to be in none, request, view, session, or application scope, annotated with @PostConstruct, must be called by the JSF implementation after resource injection is performed (if any) but before the bean is placed into scope.

[P1-start rules governing invocation of @PostConstruct annotated methods] If the method throws an unchecked exception, the JSF implementation must not put the managed-bean into service, a message must be logged, and further methods on that managed bean instance must not be called. [P1-end]

Methods on managed beans declared to be in request, session, or application scope, annotated with @PreDestroy, must be called by the JSF implementation before the bean is removed from its scope or before the scope itself is destroyed, whichever comes first. In the case of a managed bean placed in view scope, methods annotated with @PreDestroy must only be called when the view scope is destroyed. See the javadoc for FacesContext.setViewRoot(). This annotation must be supported in all cases where the above @PostConstruct annotation is supported.

[P1-start rules governing invocation of @PreDestroy annotated methods] If the method throws an unchecked exception, the JSF implementation may log it, but the exception must not otherwise alter the execution.

Refer to the Java EE specification section 2.5 and the Common Annotations for the JavaTM PlatformTM specification section 2.5 for more details.[P1-end]

### 5.5 How Faces Leverages the Unified EL

This section is non-normative and covers the major players in the Unified EL and how they relate to JavaServer Faces. The number one goal in this version of the JavaServer Faces specification is to export the concepts behind the JSF EL into the Unified EL, which is part of the the JavaServer Pages version 2.1 specification, and then rely on those facilities to get the work done. Readers interested in how to implement the Unified EL itself must consult the Unified EL Spec document.

#### 5.5.1 **ELContext**

The ELContext is a handy little "holder" object that gets passed all around the Unified EL API. It has two purposes.

- To allow technologies that use the Unified EL, such as JavaServer Faces, the JSF View Declaration Language (JSF VDL), and JSP, to store any context information specific to that technology so it can be leveraged during expression evaluation. For example the expression "\${view.viewId}" is specific to Faces. It means, "find the UIViewRoot instance for the current view, and return its viewId". The Unified EL doesn't know about the "view" implicit object or what a UIViewRoot is, but JavaServer Faces does. The Unified EL has plugin points that will get called to resolve "view", but to do so, JavaServer Faces needs access to the FacesContext from within the callstack of EL evaluation. Therefore, the ELContext comes to the rescue, having been populated with the FacesContext earlier in the request processing lifecycle.
- To allow the pluggable resolver to tell the Unified EL that it did, in fact, resolve a property and that further resolvers must not be consulted. This is done by setting the "propertyResolved" property to true.

The complete specification for ELResolver may be found in Chapter 2 of the Expression Language Specification, Version 2.1.

#### 5.5.1.1 Lifetime, Ownership and Cardinality

An ELContext instance is created the first time getELContext() is called on the FacesContext for this request. Please see Section 6.1.3 "ELContext" for details. Its lifetime ends the same time the FacesContext's lifetime ends. The FacesContext maintains the owning reference to the ELContext. There is at most one ELContext per FacesContext.

## 5.5.1.2 Properties

Name	Access	Туре	Description
ELResolver	RO	javax.el.EL Resolver	Return the ELResolver instance described in Section 5.6.1 "Faces ELResolver for JSP Pages"
propertyResolved	RW	boolean	Set by an ELResolver implementation if it successfully resolved a property. See <i>Section 5.5.2 "ELResolver"</i> for how this property is used.

## 5.5.1.3 Methods

Here is a subset of the methods that are relevant to Faces.

```
public Object getContext(Class key);
void putContext(Class key, Object contextInstance);
...
```

As mentioned in Section 6.1.3 "ELContext", the putContext() method is called, passing the current FacesContext instance the first time the system asks the FacesContext for its ELContext. The getContext() method will be called by any ELResolver instances that need to access the FacesContext to perform their resolution.

## 5.5.1.4 Events

The creation of an ELContext instance precipitates the emission of an ELContextEvent from the FacesContext that created it. Please see Section 6.1.3 "ELContext" for details.

## 5.5.2 ELResolver

Faces 1.1 used the VariableResolver and PropertyResolver classes as the workhorses of expression evaluation. The Unified API has the ELResolver instead. The ELResolver concept is the heart of the Unified EL. When an expression is evaluated, the ELResolver is responsible for resolving each segment in the expression. For example, in rendering the component behind the tag "<h:outputText value="#{user.address.street}" />" the ELResolver is called three times. Once to resolve "user", again to resolve the "address" property of user, and finally, to resolve the "street" property of "address". The complete specification for ELResolver may be found in Chapter 2 of the Expression Language Specification, Version 2.1.

[N/T-start two ELResolver impls] As described in more detail in Section 5.6.1 "Faces ELResolver for JSP Pages", Faces must provide two implementations of ELResolver. [P1-end]Which of these two implementations is actually used to resolve an expression depends on where the expression is evaluated. If the expression is evaluated in a markup page, the ELResolver for markup pages is used. If the expression is evaluated in java VM hosted code from Faces, another ELResolver is used that is tailored for use inside of Faces java VM hosted code. During the course of evaluation of an expression, a variety of sources must be considered to help resolve each segment of the expression. These sources are linked in a chain-like fashion. Each link in the chain has the opportunity to resolve the current segment. If it does so, it must set the "propertyResolved" property on the ELContext, to true. If not, it must not modify the value of the "propertyResolved" property. If the "propertyResolved" property is not set to true the return value from the ELResolver method is ignored by the system.

## 5.5.2.1 Lifetime, Ownership, and Cardinality

ELResolver instances have application lifetime and scope. The JSP container maintains one top level ELResolver (into which a Faces specific ELResolver is added) accessible from

JspContext.getELContext().getELResolver(). This ELResolver instance is also used from the JSF VDL, even though JSF VDL pages do not themselves use JSP. Faces maintains one ELResolver (separate from the one handed to the JSP container) accessible from FacesContext.getELContext().getELResolver() and Application.getELResolver().

## 5.5.2.2 Properties

ELResolver has no proper JavaBeans properties

## 5.5.2.3 Methods

Here is a subset of the methods that are relevant to Faces.

```
public Object getValue(ELContext context, Object base, Object
property);
void setValue(ELContext context, Object base, Object property,
Object value);
...
```

getValue() looks at the argument base and tries to return the value of the property named by the argument property. For example, if base is a JavaBean, property would be the name of the JavaBeans property, and the resolver would end up calling the *getter* for that property.

setValue() looks at the argument base and tries to set the argument value into the property named by the argument property. For example, if base is a JavaBean, property would be the name of the JavaBeans property, and the resolver would end up calling the *setter* for that property.

There are other methods, such as isReadOnly() that are beyond the scope of this document, but described completely in the Unified EL Specification.

## 5.5.2.4 Events

ELResolver precipitates no events.

## 5.5.3 ExpressionFactory

Faces 1.1 used the Application class as a factory for ValueBinding and MethodBinding instances. The Unified EL has the ExpressionFactory class instead. It is a factory for ValueExpression and MethodExpression instances.

## 5.5.3.1 Lifetime, Ownership, and Cardinality

ExpressionFactory instances are application scoped. The Application object maintains the ExpressionFactory instance used by Faces (See Section 7.1.10 "Acquiring ExpressionFactory Instance"). The JspApplicationContext object maintains the ExpressionFactory used by the JSP container (and therefore by the JSF VDL). It is permissible for both of these access methods to yield the same java object instance.

## 5.5.3.2 Properties

ExpressionFactory has no properties.

## 5.5.3.3 Methods

```
public MethodExpression createMethodExpression(ELContext context,
String expression, FunctionMapper fnMapper, Class[] paramTypes);
public ValueExpression createValueExpression(ELContext context,
String expression, Class expectedType, FunctionMapper fnMapper);
```

These methods take the human readable expression string, such as "#{user.address.street}" and return an object oriented representation of the expression. Which method one calls depends on what kind of expression you need. The Faces Application class has convenience methods specific to Faces needs for these concepts, please see Section 7.1.11 "Programmatically Evaluating Expressions".

## 5.5.3.4 Events

ExpressionFactory precipitates no events.

# 5.6 ELResolver Instances Provided by Faces

This section provides details on what an implementation of the JavaServer Faces specification must do to support the Unified EL for usage in a Faces application.

Section 5.5.2 "ELResolver" mentions that a Faces implementation must provide two implementations of ELResolver. One ELResolver, let's call it the Faces ELResolver For Markup Pages, is plugged in to the top level resolver chain returned from JspContext.getELContext().getELResolver(). This top level resolver chain is used by the view declaration language container (JSP or JSF View Declaration Language), and possibly by tag handlers, to resolve expressions. The other ELResolver, let's call it the ELResolver for Facelets and Programmatic Access, is used by Facelets markup pages, and is returned from FacesContext.getELContext().getELResolver() and Application.getELResolver(), and is used to resolve expressions that appear programmatically. See the javadocs for javax.el.ELResolver for the specification and method semantics for each method in ELResolver. The remainder of this section lists the implementation requirements for these two resolvers.

# 5.6.1 Faces ELResolver for JSP Pages

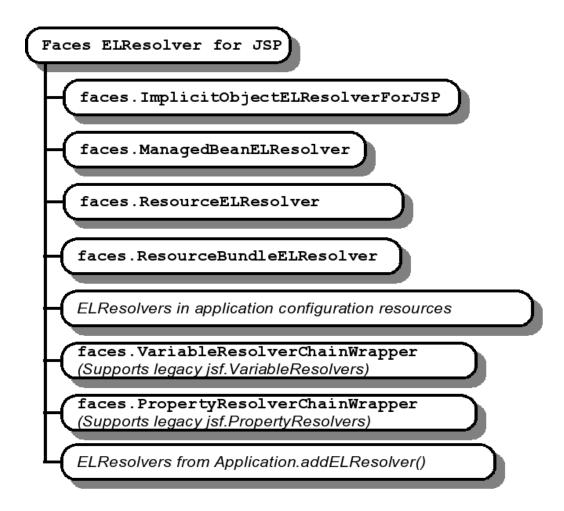
As mentioned in *Section 5.5.2 "ELResolver*", during the course of evaluation of an expression, a variety of sources must be considered to help resolve each segment of the expression. These sources are linked in a chain-like fashion. Each link in the chain has the opportunity to resolve the current segment. The Unified EL provides a container class to support this multi-source variable resolution: <code>javax.el.CompositeElResolver</code>. The implementation for the *Faces ElResolver for JSP Pages* is described as a set of ElResolvers inside of a CompositeElResolver instance, but any implementation strategy is permissible as long as the semantics are preserved.

This diagram shows the set of ELResolver instances that must be added to the *Faces ELResolver for JSP Pages*. This instance must be handed to the JSP container via a call to

JspFactory.getDefaultFactory().getJspApplicationContext().addELResolver() at application startup time. Even though we are making a JSP API call to install this ELResolver, we do not require using JSP to develop JSF applications. It also shows the order in which they must be added. [P2-start there are 18 methods in the

below tables, each can corresponding to a method on a particular ELResolver. With clever testing, it is possible to write assertions for these. Testing the legacy VariableResolver and PropertyResolvers is not included in this 18 methods number. These classes may be tested simply by noting that the methods do indeed get called on a user-provided VariableResolver or PropertyResolver.] [P1-end]

**TABLE 5-4** Faces ELResolver for JSP Pages



The semantics of each ELResolver are given below, either in tables that describe what must be done to implement each particular method on ELResolver, or in prose when such a table is inappropriate.

## 5.6.1.1 Faces Implicit Object ELResolver For JSP

This resolver relies on the presence of another, JSP specific, implicit object ELResolver in the chain by only resolving the "facesContext" and "view" implicit objects.

 TABLE 5-5
 Faces ImplicitObjectELResolver for JSP

ELResolver method	implementation requirements
getValue	If base is non-null, return null.  If base is null and property is null, throw PropertyNotFoundException.  If base is null and property is a String equal to "facesContext", call setPropertyResolved(true) on the argument ELContext and return the FacesContext for this request.
	If base is null and property is a String equal to "view", call setPropertyResolved(true) on the argument ELContext and return the UIViewRoot for this request by calling facesContext.getUIViewRoot().  This ELResolver must also support the implicit object "resource" as specified in Section 5.6.2.1 "Implicit Object ELResolver for Facelets and Programmatic Access"
getType	If base is non-null, return null.  If base is null and property is null, throw PropertyNotFoundException.  If base is null and property is a String equal to "facesContext" or "view", call setPropertyResolved(true) and return null;  Otherwise, just return null; This ELResolver must also support the implicit object "resuorce" as specified in Section 5.6.2.1 "Implicit Object ELResolver for Facelets and Programmatic Access"
setValue	If base is null and property is null, throw PropertyNotFoundException.  If base is null and property is a String equal to "facesContext" or "view", throw javax.el.PropertyNotWriteable, since "view" and "facesContext" are read-only.This ELResolver must also support the implicit object "resuorce" as specified in Section 5.6.2.1 "Implicit Object ELResolver for Facelets and Programmatic Access"

ELResolver method	implementation requirements	
isReadOnly	If base is non-null, return false.  If base is null and property is null, throw PropertyNotFoundException.  If base is null and property is a String equal to "facesContext" or "view", call setPropertyResolved(true) on the argument ELContext and return true.  Otherwise return false; This ELResolver must also support the implicit object "resuorce" as specified in Section 5.6.2.1 "Implicit Object ELResolver for Facelets and Programmatic Access"	
getFeatureDesc riptors	If base is non-null, return null.  If base is null, return an Iterator containing three java.beans.FeatureDescriptor instances, one for the "view" property, one for the "facesContext" property and one for the "resource" property. It is required that all of the FeatureDescriptor instances in the Iterator set Boolean.TRUE as the value of the ELResolver.RESOLVABLE_AT_DESIGN_TIME attribute. The name and displayName of the FeatureDescriptor must be "view", "facesContext", " or "resource" as appropriate. FacesContext.class, UIViewRoot.class, or ResourceHandler.class must be stored as the value of the ELResolver.TYPE attribute, as approriate. The shortDescription must be a suitable description depending on the implementation. The expert and hidden properties must be false. The preferred property must be true.	
getCommonPrope rtyType	If base is non-null, return null.  If base is null and return String.class.	

#### 5.6.1.2 ManagedBean ELResolver

This is the means by which the managed bean creation facility described in Section 5.3 "The Managed Bean Facility" is called into play during EL resolution.

 TABLE 5-6
 ManagedBeanELResolver

ELResorver method	implementation requirements
getValue	If base is non-null, return null.  If base is null and property is null, throw PropertyNotFoundException.  If property matches the name of an entry in the request, session, or application scopes, in that order, return null.  If base is null, and property matches one of the managed-bean-name declarations in the application configuration resources, instantiate the bean, populate it with properties as described in Section 5.3 "The Managed Bean Facility", store it in the scope specified by the managed-bean-scope declaration for this this managed-bean, call setPropertyResolved(true) on the argument ELContext, and return the freshly instantiated managed-bean.
	Otherwise, return null.
getType	If base is null and property is null, throw PropertyNotFoundException. Otherwise return null;
setValue	If base is null and property is null, throw PropertyNotFoundException.  Otherwise, if base is null, and property matches one of the managed-bean-name declarations in the application configuration resources, and a managed bean with that managed-bean-name does not yet exist in the specified scope, instantiate the bean, populate it with properties as described in Section 5.3 "The Managed Bean Facility", store it in the scope specified by the managed-bean-scope declaration for this this managed-bean and return. If the managed bean does exist, take no action and return. In either case (the bean exists or does not exist), the actual setting will happen by virtue of the BeanELResolver.  Otherwise take no action and return.

ELResorver method	implementation requirements
isReadOnly	If base is non-null, return false.  If base is null and property is null, throw PropertyNotFoundException.  If base is null return false. We never set the propertyResloved property in this method because the set responsibility is taken care of by the ScopedAttributeELResolver.
getFeatureDesc riptors	If base is non-null, return null.  If base is null, return an Iterator containing java.beans.FeatureDescriptor instances for each managed-bean in the application-configuration resources. It is required that all of the FeatureDescriptor instances in the Iterator set Boolean.TRUE as the value of the ELResolver.RESOLVABLE_AT_DESIGN_TIME attribute. The name and displayName of the FeatureDescriptor must be the managed-bean-name. The actual java Class instance for the managed-bean-class must be stored as the value of the ELResolver.TYPE attribute. The shortDescription of the FeatureDescriptor must be the description of the managaged-bean element, if present, null otherwise. The expert and hidden properties must be false. The preferred property must be true.
getCommonPrope rtyType	If base is non-null, return null.  If base is null, return Object.class.

#### 5.6.1.3 Resource ELResolver

Please see Section 5.6.2.5 "Resource ELResolver" for the specification of this ELResolver.

#### 5.6.1.4 ResourceBundle ELResolver for JSP Pages

This is the means by which resource bundles defined in the application configuration resources are called into play during EL resolution.

 TABLE 5-7
 ResourceBundleELResolver

ELResorver method	implementation requirements
getValue	If base is non-null, return null.  If base is null and property is null, throw PropertyNotFoundException.  If base is null and property is a String equal to the value of the <var> element of one of the <resource-bundle>'s in the application configuration resources, use the Locale of the current UIViewRoot and the base-name of the resource-bundle to load the ResourceBundle. Call setPropertyResolved(true). Return the ResourceBundle. Otherwise, return null.</resource-bundle></var>
getType	If base is non-null, return null.  If base is null and property is null, throw PropertyNotFoundException.  If base is null and property is a String equal to the value of the <var> element of one of the <resource-bundle>'s in the application configuration resources, call setPropertyResolved(true) and return ResourceBundle.class.</resource-bundle></var>
setValue	If base is null and property is null, throw PropertyNotFoundException. If base is null and property is a String equal to the value of the <var> element of one of the <resource-bundle>'s in the application configuration resources throw javax.el.PropertyNotWriteable, since ResourceBundles are read-only.</resource-bundle></var>

ELResorver method	implementation requirements
isReadOnly	If base is non-null, return null. If base is false and property is null, throw  PropertyNotFoundException. If base is null and property is a String equal to the value of the <var> element of one of the <resource-bundle>'s in the application configuration resources, call setPropertyResolved(true) on the argument ELContext and return true. Otherwise return false;</resource-bundle></var>
getFeatureDesc riptors	If base is non-null, return null.  If base is null, return an Iterator containing java.beans.FeatureDescriptor instances, one for each <resource-bundle> in the <application> element. It is required that all of these FeatureDescriptor instances set Boolean.TRUE as the value of the ELResolver.RESOLVABLE_AT_DESIGN_TIME attribute. The name of the FeatureDescriptor must be the var element of the <resource-bundle>. The displayName of the FeatureDescriptor must be the display-name of the <resource-bundle>.  ResourceBundle.class must be stored as the value of the ELResolver.TYPE attribute. The shortDescription must be a suitable description depending on the implementation. The expert and hidden properties must be false. The preferred property must be true.</resource-bundle></resource-bundle></application></resource-bundle>
<pre>getCommonPrope rtyType</pre>	If base is non-null, return null.  If base is null, return string.Class.

#### 5.6.1.5 ELResolvers in the application configuration resources

The <el-resolver> element in the application configuration resources will contain the fully qualified classname to a class with a public no-arg constructor that implements javax.el.ELResolver. These are added to the Faces ELResolver for JSP Pages and the Faces ELResolver for Facelets and Programmatic Access in the order in which they occur in the application configuration resources.

#### 5.6.1.6 VariableResolver Chain Wrapper

This is the means by which VariableResolver instances that have been specified in <variable-resolver> elements inside the application configuration resources are allowed to affect the EL resolution process. If there are one or more <variable-resolver> elements in the application configuration resources, an instance of ELResolver with the following semantics must be created and added to the Faces ELResolver for JSP Pages as indicated in the Section TABLE 5-4 "Faces ELResolver for JSP Pages".

By virtue of the decorator pattern described in Section 11.4.7 "Delegating Implementation Support", the default VariableResolver will be at the end of the VariableResolver chain (See Section 5.8.1 "VariableResolver and the Default VariableResolver"), if each custom VariableResolver chose to honor the full decorator pattern. If the custom VariableResolver chose not to honor the decorator pattern, the user is stating that they want to take over complete control of the variable resolution system. Note that the head of the VariableResolver chain is no longer accessible by calling Application.getVariableResolver() (Please see Chapter 7 "VariableResolver Property for what it returns). The head of the VariableResolver chain is kept in an implementation specific manner.

The semantics of the ELResolver that functions as the VariableResolver chain wrapper are described in the following table.

**TABLE 5-8** ELResolver that is the VariableResolver Chain Wrapper

ELResorver method	implementation requirements
getValue	If base is non-null, return null.  If base is null and property is null, throw  PropertyNotFoundException.
	Otherwise, call setPropertyResolved(true) on the argument ELContext.
	Get the ELContext from the FacesContext.
	Get the head of the VariableResolver chain and call resolveVariable(facesContext, property) and return the result.
	Catch any exceptions that may be thrown by resolveVariable(), call setPropertyResolved(false) on the argument ELContext, and rethrow the exception wrapped in an javax.el.ELException.
getType	<pre>If base is null and property is null, throw PropertyNotFoundException. return null;</pre>
setValue	If base is null and property is null throw PropertyNotFoundException.
isReadOnly	<pre>If base is null and property is null throw PropertyNotFoundException. return false;</pre>
<pre>getFeatureDesc riptors</pre>	return null;
<pre>getCommonPrope rtyType</pre>	If base is null, we return String.class. If base is non-null, return null;

#### 5.6.1.7 PropertyResolver Chain Wrapper

This is the means by which propertyResolver instances that have been specified in property-resolver> elements inside the application configuration resources are allowed to affect the EL resolution process. If there are one or more property-resolver> elements in the application configuration resources, an instance of ELResolver with the following semantics must be created and added to the Faces ELResolver for JSP Pages as indicated in the Section TABLE 5-4 "Faces ELResolver for JSP Pages".

By virtue of the decorator pattern described in Section 11.4.7 "Delegating Implementation Support", the default propertyResolver will be at the end of the propertyResolver chain (See, Section 5.8.2 "PropertyResolver and the Default PropertyResolver"), if each custom propertyResolver chose to honor the full decorator pattern. If the custom propertyResolver chose not to honor the decorator pattern, then the user is stating that they want to take over complete control of the propertyResolution system. Note that the head of the propertyResolver chain is no longer accessible by calling Application.getPropertyResolver() (Please see Chapter 7 "PropertyResolver Property for what it returns). The head of the property resolver chain is kept in an implementation specific manner.

The semantics of the ELResolver that functions as the property resolver chain wrapper are described in the following table.

ELResolver that is the PropertyResolver Chain Wrapper TABLE 5-9

ELResorver method	implementation requirements
<pre>getValue, getType,</pre>	If base or property are null, return null (or false if the method returns boolean).
isReadOnly, setValue	Call setPropertyResolved(true) on the argument ELContext.
	Get the ELContext from the FacesContext.
	Get the head of the propertyResolver chain.
	If base is a List or java language array, coerce the property to an int and call the corresponding method on the head of the property resolver chain that takes an int for property, returning the result (except in the case of setValue()).  Otherwise, call the corresponding method on the head of the property resolver chain that takes an Object for property, returning the result (except in the case of setValue()).  If an Exception is thrown by calling the above methods on the PropertyResolver chain, catch it, call setPropertyResolved(false) on the argument ELContext, and rethrow the Exception wrapped (snuggly) in a javax.el.ELException.
getFeatureDesc riptors	return null;
<pre>getCommonProper tyType</pre>	If base is null, return null. If base is non-null, return Object.class.

#### 5.6.1.8 ELResolvers from Application.addELResolver()

Any such resolvers are considered at this point in the Faces ELResolver for JSP Pages in the order in which they were added.

#### 5.6.2 ELResolver for Facelets and Programmatic Access

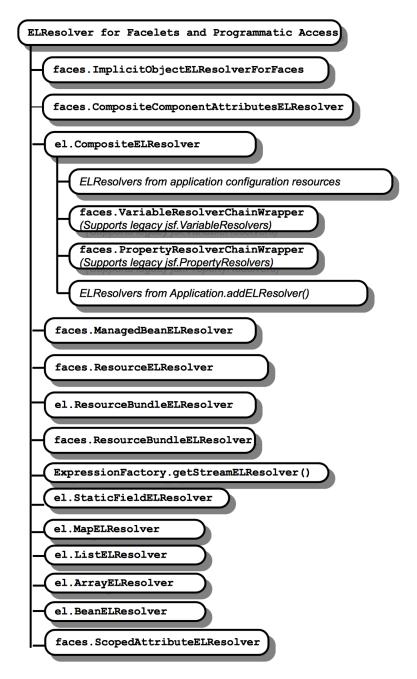
This section documents the requirements for the second ELResolver mentioned in Section 5.6 "ELResolver Instances Provided by Faces", the one that is used for Facelets and for programmatic expression evaluation from Faces java code.

The implementation for the ELResolver for Programmatic Access is described as a set of ELResolvers inside of a CompositeELResolver instance, but any implementation strategy is permissible as long as the semantics are preserved. .

This diagram shows the set of ELResolver instances that must be added to the ELResolver for Programmatic Access. This instance must be returned from Application.getELResolver() and

FacesContext.getELContext().getELResolver(). It also shows the order in which they must be added. [P1state there are 12 methods in the below tables that can be tested for assertion. The remainder of the section is covered by the tests in 5.6.1][P1-end]

TABLE 5-10 ELResolver for Facelets and Programmatic Access



The semantics of each ELResolver are given below, either in tables that describe what must be done to implement each particular method on ELResolver, in prose when such a table is inappropriate, or as a reference to another section where the semantics are exactly the same.

## 5.6.2.1 Implicit Object ELResolver for Facelets and Programmatic Access

This resolver differs from the one in the Section 5.6.1.1 "Faces Implicit Object ELResolver For JSP" in that it must resolve all of the implicit objects, not just facesContext and view

 TABLE 5-11
 ImplicitObjectELResolver for Programmatic Access

ELResolver method	implementation requirements
getValue	If base is non-null, return null.
	If base is null and property is null, throw
	PropertyNotFoundException.
	If base is null and property is a String equal to implicitObject, call setPropertyResolved(true) on the argument ELContext and return result, where implicitObject and result are as follows:
	<pre>implicitObject -&gt; result</pre>
	application -> externalContext.getContext()
	<pre>applicationScope -&gt;   externalContext.getApplicationMap()</pre>
	<pre>cookie -&gt; externalContext.getRequestCookieMap()</pre>
	facesContext -> the FacesContext for this request
	component -> the top of the stack of UIComponent instances, as pushed via calls to UIComponent.pushComponentToEL(). See Section 3.1.14 "Lifecycle Management Methods"
	flowScope ->
	<pre>facesContext.getApplication().getFlowHandler(). getCurrentFlowScope().</pre>
	<pre>cc -&gt; the current composite component relative to the declaring page in which the expression appears.</pre>
	<pre>flash -&gt; externalContext.getFlash()</pre>
	<pre>header -&gt; externalContext.getRequestHeaderMap()</pre>
	<pre>headerValues -&gt;   externalContext.getRequestHeaderValuesMap()</pre>
	<pre>initParam -&gt; externalContext.getInitParameterMap()</pre>
	<pre>param -&gt; externalContext.getRequestParameterMap()</pre>
	paramValues ->
	externalContext.getRequestParameterValuesMap()
	request -> externalContext.getRequest()
	requestScope -> externalContext.getRequestMap()
	<pre>resource -&gt; facesContext.getApplication().getResourceHandler()</pre>
	<pre>session -&gt; externalContext.getSession() sessionScope -&gt; externalContext.getSessionMap()</pre>
	<pre>view -&gt; facesContext.getViewRoot()</pre>
	<pre>viewScope -&gt; facesContext.getViewRoot().getViewMap()</pre>
	<pre>resource -&gt; facesContext.getApplication().getResourceHandler()</pre>
	If base is null, and property doesn't match one of the above <pre>implicitObjects</pre> , return null.

ELResolver method	implementation requirements
getType	If base is non-null, return null.  If base is null and property is null, throw PropertyNotFoundException.  If base is null and property is a String equal to "application", "component", "cc", "cookie", "facesContext", "header", "headerValues", "request", "resource", "session", or "view", call setPropertyResolved(true) on the argument ELContext and return null to indicate that no types are accepted to setValue() for these attributes.  If base is null and property is a String equal to "requestScope", "sessionScope", or "applicationScope", call setPropertyResolved(true) on the argument ELContext and return null.
setValue	Otherwise, null;  If base is non-null, return null.  If base is null and property is null, throw PropertyNotFoundException.  If base is null and property is a String equal to "applicationScope", "requestScope", "sessionScope", "application", "component", "cc", "cookie", "facesContext", "header", "headerValues", "initParam", "param", "paramValues", "request", "resource", "session", or "view", throw javax.el.PropertyNotWriteableException, since these implicit objects are read-only.  Otherwise return null.
isReadOnly	If base is non-null, return (or false if the method returns boolean).  If base is null and property is null, throw PropertyNotFoundException.  If base is null and property is a String equal to "applicationScope", "component", "cc", "requestScope", "sessionScope", "application", "cookie", "facesContext", "header", "headerValues", "initParam", "param", "paramValues", "request", "resource", "session", or "view", call setPropertyResolved(true) on the argument ELContext and return true.  Otherwise return null.

ELResolver method	implementation requirements
getFeatureDesc	If base is non-null, return null.
riptors	If base is null, return an Iterator containing 17
	java.beans.FeatureDescriptor instances, one for
	eath of the following properties: application,
	component, cc, cookie, facesContext, header,
	headerValues, initParam, param, paramValues,
	request, resource, session, view, applicationScope, sessionScope, and requestScope. It is required that
	all of these FeatureDescriptor instances set
	Boolean.TRUE as the value of the
	ELResolver.RESOLVABLE_AT_DESIGN_TIME attribute. For
	the name and short of FeatureDescriptor, return the
	implicit object name. The appropriate Class must be
	stored as the value of the ELResolver.TYPE
	attribute as follows:
	<pre>implicitObject -&gt; ELResolver.TYPE value</pre>
	application -> Object.class
	applicationScope -> Map.class
	component -> UIComponent.class
	cc -> UIComponent.class
	cookie -> Map.class
	<pre>facesContext -&gt; FacesContext.class</pre>
	header -> Map.class
	headerValues -> Map.class
	initParam -> Map.class
	param -> Map.class
	paramValues -> Map.class
	request -> Object.class
	resource -> Object.class
	requestScope -> Map.class
	session -> Object.class
	sessionScope -> Map.class
	view -> UIViewRoot.class
	The shortDescription must be a suitable description
	depending on the implementation. The expert and
	hidden properties must be false. The preferred property must be true.
getCommonPrope	If base is non-null, return null.
rtyType	If base is null and return String.class

### 5.6.2.2 Composite Component Attributes ELResolver

This ELResolver makes it so expressions that refer to the attributes of a composite component get correctly evaluated. For example, the expression #{cc.attrs.usernameLabel} says, "find the current composite component, call its getAttributes() method, within the returned Map look up the value under the key "usernameLable". If the value is a ValueExpression, call getValue() on it and the result is returned as the evaluation of the expression. Otherwise, if the value is *not* a ValueExpression the value itself is returned as the evaluation of the expression."

 TABLE 5-12
 Composite Component Attributes ELResolver

ELResolver method	implementation requirements
getValue	If base is non-null, is an instance of UIComponent, is a composite component, and property is non-null and is equal to the string "attrs", return a Map implementation with the following characteristics.
	Wrap the attributes map of the composite component and delegate all calls to the composite component attributes map with the following exceptions:
	get(), put(), and containsKey() are required to be supported.  get(): if the result of calling get() on the component attributes map is null, and a default value was declared in the composite component metadata, the value will be a ValueExpression.  Evaluate it and return it. Otherwise, simply return the value from the component attributes map.
	<pre>put(): Call getValueExpression() on the component. If this returns non-null, call setValue() on it, passing the value argument as the last argument. Otherwise, simply call through to put on the component attributes map.</pre>
	containsKey(): If the attributes map contains the key, return true. Otherwise, if a default value has been declared for the attribute, return true. Otherwise, return false.
	The Map implementation must also implement the interface
	<pre>javax.faces.el.CompositeComponentExpressionHolder. Otherwise, take no action.</pre>
getType	If the base argument to getType() is not an instance of the composite component attributes map or the property argument to getType() is not an instance of java.lang.String, return null. Otherwise, check the top level component's ValueExpression collection for an expression under the name given by the property argument to getType(). If the expression exists, call getType() on the expression. If the property argument to getType() is not empty, search the composite component's metadata for a declared type on a <composite:attribute> whose name matches the property argument to getType(). If the expression and the metadata both yield results, the metadata takes precedence ONLY if it provides a narrower result than does the expression, i.e. expression type is assignable from metadata type. If the metadata result does take precedence, call ELContext.setPropertyResolved(true). Otherwise, return whichever result was available, or null.</composite:attribute>
setValue	Take no action.
isReadOnly	Take no action and return true.
getFeatureDesc riptors	Take no action.
getCommonPrope rtyType	Return String.class

### 5.6.2.3 The CompositeELResolver

As indicated in Section TABLE 5-10 "ELResolver for Facelets and Programmatic Access", following the ImplicitObjectELResolver, the semantics obtained by adding a CompositeELResolver must be inserted here. This ELResolver contains the following ELResolvers, described in the referenced sections.

- 1. Section 5.6.1.5 "ELResolvers in the application configuration resources"
- 2. Section 5.6.1.6 "VariableResolver Chain Wrapper"
- 3. Section 5.6.1.7 "PropertyResolver Chain Wrapper"
- 4. Section 5.6.1.8 "ELResolvers from Application.addELResolver()"

#### 5.6.2.4 ManagedBean ELResolver

This resolver has the same semantics as the one in Section 5.6.1.2 "ManagedBean ELResolver".

#### 5.6.2.5 Resource ELResolver

This resolver is a means by which Resource instances are encoded into a faces request such that a subsequent faces resource request from the browser can be satisfied using the ResourceHandler as described in Section 2.6 "Resource Handling".

 TABLE 5-13
 ResourceELResolver

ELResorver method	implementation requirements
getValue	If base and property are not null, and base is an instance of ResourceHandler (as will be the case with an expression such as #{resource['ajax.js']}, perform the following. (Note: This is possible due to the ImplicitObjectELResolver returning the ResourceHandler, see Section 5.6.2.1 "Implicit Object ELResolver for Facelets and Programmatic Access")
	If property does not contain a colon character ':', treat property as the resourceName and pass property to ResourceHandler.createResource (resourceName).
	If property contains a single colon character ':', treat the content before the ':' as the <i>libraryName</i> and the content after the ':' as the <i>resourceName</i> and pass both to ResourceHandler.createResource ( resourceName, libraryName). If the value of <i>libraryName</i> is the literal string "this" (without the quotes), discover the library name of the current resource (or the contract name of the current resource, the two are mutually exclusive) and replace "this" with that library name (or contract name) before calling ResourceHandler.createResource ( ). In the case of resource library contracts, <i>libraryName</i> will actually be the contract name.
	? If property contains more than one colon character ':', throw a localized ELException, including property.
	If one of the above steps results in the creation of a non-null Resource instance, call ELContext.setPropertyResolved(true). Call the getRequestPath() method on the Resource instance, pass the result through ExternalContext.encodeResourceUrl() and return the result.
getType	Return null. This resolver only performs lookups.
setValue	Take no action.
isReadOnly	Return false in all cases.
getFeatureDesc riptors	Return null.
<pre>getCommonPrope rtyType</pre>	<pre>If base is non-null, return null. If base is null, return Object.class.</pre>

#### 5.6.2.6 el.ResourceBundleELResolver

This entry in the chain must have the semantics the same as the class <code>javax.el.ResourceBundleELResolver</code>. The default implementation just includes an instance of this resolver in the chain.

#### 5.6.2.7 ResourceBundle ELResolver for Programmatic Access

This resolver has the same semantics as the one in Section 5.6.1.4 "ResourceBundle ELResolver for JSP Pages".

#### 5.6.2.8 Stream, StaticField, Map, List, Array, and Bean ELResolvers

These ELResolver instances are provided by the Unified EL API and must be added in the following order:

[P1-start\_EL\_3\_0] If running on a container that supports EL 3.0: The return from ExpressionFactory.getStreamELResolver, javax.el.StaticFieldELResolver. [P1-end\_EL\_3\_0]

javax.el.MapELResolver, javax.el.ListELResolver, javax.el.ArrayELResolver, javax.el.BeanELResolver. These actual ELResolver instances must be added. It is not compliant to simply add other resolvers that preserve these semantics.

#### 5.6.2.9 ScopedAttribute ELResolver

This ELResolver is responsible for doing the scoped lookup that makes it possible for expressions to pick up anything stored in the request, session, or application scopes by name.

 TABLE 5-14
 Scoped Attribute ELResolver

ELResorver method	implementation requirements
getValue	If base is non-null, return null.
	If base is null and property is null, throw PropertyNotFoundException.
	Use the argument property as the key in a call to externalContext.getRequestMap().get(). If this returns non-null, call setPropertyResolved(true) on the argument ELContext and return the value.
	Use the argument property as the key in a call to facesContext.getViewRoot().getViewMap().get() (accounting for the potential for null returns safely). If this returns non-null, call setPropertyResolved(true) on the argument ELContext and return the value.
	Use the argument property as the key in a call to externalContext.getSessionMap().get(). If this returns non-null, call setPropertyResolved(true) on the argument ELContext and return the value.
	Use the argument property as the key in a call to externalContext.getApplicationMap().get(). If this returns non-null, call setPropertyResolved(true) on the argument ELContext and return the value.
	Otherwise call setPropertyResloved(true) and return null;
getType	If base is non-null, return null.
	If base is null and property is null, throw PropertyNotFoundException.
	Otherwise, setPropertyResolved(true) and return Object.class to indicate that any type is permissable to pass to a call to setValue().
setValue	If base is non-null, return null.
	If base is null and property is null, throw PropertyNotFoundException.
	Consult the Maps for the request, session, and application, in order, looking for an entry under the key property. If found, replace that entry with argument value. If not found, call externalContext.getRequestMap().put(property, value).
	Call setPropertyResolved(true) and return;

ELResorver method	implementation requirements
isReadOnly	<pre>If base is false, setPropertyResolved(true) return false; Otherwise, return false;</pre>
getFeatureDesc riptors	If base is non-null, return null.  If base is null, return an Iterator of java.beans.FeatureDescriptor instances for all attributes in all scopes. The FeatureDescriptor name and shortName is the name of the scoped attribute. The actual runtime type of the attribute must be stored as the value of the ELResolver.TYPE attribute. Boolean.TRUE must be set as the value of the ELResolver.RESOLVABLE_AT_DESIGN_TIME attribute. The shortDescription must be a suitable description depending on the implementation. The expert and hidden properties must be false. The preferred property must be true.
getCommonPrope rtyType	If base is non-null, return null. If base is null return String.class.

### 5.6.3 CDI for EL Resolution

If the any of the managed beans in the application have the @javax.faces.annotation.FacesConfig annotation, the ImplicitObjectELResolver from Section 5.6.2.1 "Implicit Object ELResolver for Facelets and Programmatic Access" is not present in the chain. Instead, CDI is used to perform EL resolution in the same manner is in Section TABLE 5-11 "ImplicitObjectELResolver for Programmatic Access" with the following additional implicit objects:

- ? externalContext
- ? the current ExternalContext from the current FacesContext

# 5.7 Current Expression Evaluation APIs

## 5.7.1 ELResolver

This class is the Unified EL's answer to Faces's VariableResolver and PropertyResolver. It turns out that variable resolution can be seen as a special case of property resolution with the base object being null. Please see *Section 5.5.2 "ELResolver"* for more details.

# 5.7.2 ValueExpression

This class is the Unified EL's answer to Faces's ValueBinding. It is the main object oriented abstraction for al EL expression that results in a value either being retrieved or set. Please see Chapter 2 of the *Expression Language Specification, Version 2.1*.

## 5.7.3 MethodExpression

This class is the Unified EL's answer to Faces's MethodBinding. It is the main object oriented abstraction for al EL expression that results in a method being invoked. Please see Chapter 2 of the *Expression Language Specification*, *Version 2.1*.

## 5.7.4 Expression Evaluation Exceptions

Four exception classes are defined to report errors related to the evaluation of value exceptions:

- ? javax.el.ELException (which extends java.lang.Exception)—used to report a problem evaluating a value exception dynamically.
- MethodNotFoundException (which extends javax.el.ELException)—used to report that a requested public method does not exist in the context of evaluation of a method expression.
- javax.el.PropertyNotFoundException (which extends javax.el.ELException)—used to report that a requested property does not exist in the context of evaluation of a value expression.
- javax.el.PropertyNotWriteableException (which extends javax.el.ELException)—used to indicate that the requested property could not be written to when evaluating the expression.

# 5.8 Deprecated Expression Evaluation APIs

Applications written for version 1.0 and 1.1 of the Faces specification must continue to run in this version of the specification. This means deprecated APIs. This section describes the migration story for these APIs that implementations must follow to allow 1.0 and 1.1 based applications to run.

#### 5.8.1 VariableResolver and the Default VariableResolver

User-provided VariableResolver instances will still continue to work by virtue of Section 5.6.1.6 "VariableResolver Chain Wrapper". The decorator pattern described in Section 11.4.7 "Delegating Implementation Support" must be supported. Users wishing to affect EL resolution are advised to author a custom ELResolver instead. These will get picked up as specified in Section 5.6.1.5 "ELResolvers in the application configuration resources".

The JSF implementation must provide a default VariableResolver implementation that gets the ELContext from the argument FacesContext and calls SetPropertyResolved (false) on it

The VariableResolver chain is no longer accessible from Application.getVariableResolver(). The chain must be kept in an implementation dependent manner, but accessible to the ELResolver described in Section 5.6.1.6 "VariableResolver Chain Wrapper".

## 5.8.2 PropertyResolver and the Default PropertyResolver

User-provided propertyResolver instances will still continue to work by virtue of Section 5.6.1.6 "VariableResolver Chain Wrapper". The decorator pattern described in Section 11.4.7 "Delegating Implementation Support" must be supported. Users wishing to affect EL resolution are advised to author a custom ELResolver instead. These will get picked up as specified in Section 5.6.1.5 "ELResolvers in the application configuration resources".

The JSF implementation must provide a default propertyResolver implementation that gets the ELContext from the argument FacesContext and calls setPropertyResolved(false) on it.

The PropertyResolver chain is no longer accessible from Application.getpropertyResolver(). The chain must be kept in an implementation dependent manner, but accessible to to the ELResolver described in Section 5.6.1.7 "PropertyResolver Chain Wrapper".

# 5.8.3 ValueBinding

The ValueBinding class encapsulates the actual evaluation of a value binding. Instances of ValueBinding for specific references are acquired from the Application instance by calling the createValueBinding method (see Section 7.10.3 "Acquiring ValueBinding Instances").

```
public Object getValue(FacesContext context) throws
EvaluationException, PropertyNotFoundException;
```

Evaluate the value binding used to create this ValueBinding instance, relative to the specified FacesContext, and return the referenced value.

```
public void setValue(FacesContext context, Object value) throws
EvaluationException, PropertyNotFoundException;
```

Evaluate the value binding used to create this ValueBinding instance, relative to the specified FacesContext, and update the referenced value to the specified new value.

```
public boolean isReadOnly(FacesContext context) throws
EvaluationException, PropertyNotFoundException;
```

Evaluate the value binding used to create this ValueBinding instance, relative to the specified FacesContext, and return true if the corresponding property is known to be immutable. Otherwise, return false.

```
public Class getType(FacesContext context) throws
EvaluationException, PropertyNotFoundException;
```

Evaluate the value binding used to create this ValueBinding instance, relative to the specified FacesContext, and return the Class that represents the data type of the referenced value, if it can be determined. Otherwise, return null.

# 5.8.4 MethodBinding

The MethodBinding class encapsulates the actual evaluation of a method binding. Instances of MethodBinding for specific references are acquired from the Application instance by calling the createMethodBinding() method. Note that instances of MethodBinding are immutable, and contain no references to a FacesContext (which is passed in as a parameter when the reference binding is evaluated).

```
public Object invoke(FacesContext context, Object params[]) throws
EvaluationException, MethodNotFoundException;
```

Evaluate the method binding (see Section 5.2.1 "MethodExpression Syntax and Semantics") and call the identified method, passing the specified parameters. Return any value returned by the invoked method, or return null if the invoked method is of type void.

```
public Class getType(FacesContext context) throws
MethodNotFoundException;
```

Evaluate the method binding (see Section 5.2.1 "MethodExpression Syntax and Semantics") and return the Class representing the return type of the identified method. If this method is of type void, return null instead.

## 5.8.5 Expression Evaluation Exceptions

Four exception classes are defined to report errors related to the evaluation of value exceptions [Note that these exceptions are deprecated]:

- ? EvaluationException (which extends FacesException)—used to report a problem evaluating a value exception dynamically.
- MethodNotFoundException (which extends EvaluationException)—used to report that a requested public method does not exist in the context of evaluation of a method expression.
- PropertyNotFoundException (which extends EvaluationException)—used to report that a requested property does not exist in the context of evaluation of a value expression.
- ? ReferenceSyntaxException (which extends EvaluationException)—used to report a syntax error in a value exception.

# 5.9 CDI Integration

As of version 2.3 of this specification, JSF must run in a container that supports CDI version 2.0. This requirement allows CDI to provide all the functionality of the managed bean facility from *Section 5.3 "The Managed Bean Facility"* and Section 5.4 "Managed Bean Annotations" but in a better integrated way with the rest of the Java EE platform. Delegating these features to CDI allows them to evolve independently of JSF. The remainder of this section specifies some details of CDI integration pertinent to JSF.

# 5.9.1 JSF Objects Valid for @Inject Injection

It must be possible to inject the following JSF objects into other objects using @Inject.

#### Maps Returned by Various JSF Accessors

The annotations in package javax.faces.annotation are used to cause @Inject injection of the corresponding Map into a field. Generics may be used.

#### JSF Objects

It must be possible to @Inject the following JSF and Java EE objects into CDI beans.

- ? javax.faces.application.ResourceHandler
- ? javax.faces.context.ExternalContext

- ? javax.faces.context.FacesContext
- ? javax.faces.context.Flash
- ? javax.servlet.http.HttpSession

#### Support for Injection into JSF Managed Objects

It must be possible to use @Inject when specifying the following kinds of JSF managed objects.

- validators declared with @javax.faces.validator.FacesValidator(managed="true")
- Converters declared with @javax.faces.convert.FacesConverter(managed="true")
- FacesBehaviors declared with @javax.faces.component.behavior.FacesBehavior(managed= "true")

### 5.9.2 EL Resolution

The following implicit objects must be resolved using CDI

- ? application
- ? CC
- ? component
- ? facesContext
- flash
- ? flowScope
- ? header
- ? headerValues
- ? initParam
- ? param
- ? paramValues
- ? session
- ? view
- ? viewScope

# Per-Request State Information

During request processing for a JSF page, a context object is used to represent request-specific information, as well as provide access to services for the application. This chapter describes the classes which encapsulate this contextual information.

# 6.1 FacesContext

JSF defines the <code>javax.faces.context.FacesContext</code> abstract base class for representing all of the contextual information associated with processing an incoming request, and creating the corresponding response. A <code>FacesContext</code> instance is created by the JSF implementation, prior to beginning the request processing lifecycle, by a call to the <code>getFacesContext</code> method of <code>FacesContextFactory</code>, as described in Section 6.6 "FacesContextFactory". When the request processing lifecycle has been completed, the JSF implementation will call the <code>release</code> method, which gives JSF implementations the opportunity to release any acquired resources, as well as to pool and recycle <code>FacesContext</code> instances rather than creating new ones for each request.

# 6.1.1 Application

public Application getApplication();

[P1-start-application] The JSF implementation must ensure that the Application instance for the current web application is available via this method, as a convenient alternative to lookup via an ApplicationFactory.[P1-end]

### 6.1.2 Attributes

public Map<Object,Object> getAttributes();

[P1-start-attributes] Return a mutable Map representing the attributes associated with this FacesContext instance. This Map is useful to store attributes that you want to go out of scope when the Faces lifecycle for the current request ends, which is not always the same as the request ending, especially in the case of Servlet filters that are invoked after the Faces lifecycle for this request completes. Accessing this Map does not cause any events to fire, as is the case with the other maps: for request, session, and application scope.[P1-end]

#### 6.1.3 ELContext

```
public ELContext getELContext();
```

Return the ELContext instance for this FacesContext instance. This ELContext instance has the same lifetime and scope as the FacesContext instance with which it is associated, and may be created lazily the first time this method is called for a given FacesContext instance. [P1-start-elcontext]Upon creation of the ELContext instance, the implementation must take the following action:

- ? Call the ELContext.putContext(java.lang.Class, java.lang.Object) method on the instance, passing in FacesContext.class and the this reference for the FacesContext instance itself.
- If the Collection returned by javax.faces.Application.getELContextListeners() is non-empty, create an instance of ELContextEvent and pass it to each ELContextListener instance in the Collection by calling the ELContextListener.contextCreated(javax.el.ELContextEvent) method.[P1-end]

### 6.1.4 ExternalContext

It is sometimes necessary to interact with APIs provided by the containing environment in which the JavaServer Faces application is running. In most cases this is the servlet API, but it is also possible for a JavaServer Faces application to run inside of a portlet. JavaServer Faces provides the ExternalContext abstract class for this purpose. [P1-start-externalContext] This class must be implemented along with the FacesContext class, and must be accessible via the getExternalContext method in FacesContext.[P1-end]

```
public ExternalContext getExternalContext();
```

[P1-start externalContext during Init] The default implementation must return a valid value when this method is called during startup time. See the javadocs for this method for the complete specification. [P1-end]

The ExternalContext instance provides immediate access to all of the components defined by the containing environment (servlet or portlet) within which a JSF-based web application is deployed. The following table lists the container objects available from ExternalContext. Note that the Access column refers to whether the returned object is mutable. None of the properties may be set through ExternalContext. itself.

Name	Access	Туре	Description
applicationMap	RW	java.util.Map	The application context attributes for this application.
authType	RO	String	The method used to authenticate the currently logged on user (if any).
context	RW	Object	The application context object for this application.
initParameterMap	RO	java.util.Map	The context initialization parameters for this application
remoteUser	RO	String	The login name of the currently logged in user (if any).
request	RW	Object	The request object for this request.
requestContextPath	RO	String	The context path for this application.

Name	Access	Туре	Description
requestCookieMap	RO	java.util.Map	The cookies included with this request.
requestHeaderMap	RO	java.util.Map	The HTTP headers included with this request (value is a String).
requestHeaderValuesMap	RO	java.util.Map	.The HTTP headers included with this request (value is a String array).
requestLocale	RW	java.util. Locale	The preferred Locale for this request.
requestLocales	RW	java.util. Iterator	The preferred Locales for this request, in descending order of preference.
requestMap	RW	java.util.Map	The request scope attributes for this request.
requestParameterMap	RO	java.util.Map	The request parameters included in this request (value is a String).
requestParameterNames	RO	Iterator	The set of request parameter names included in this request.
requestParameterValues Map	RO	java.util.Map	The request parameters included in this request (value is a String array).
requestPathInfo	RO	String	The extra path information from the request URI for this request.
requestServletPath	RO	String	The servlet path information from the request URI for this request.
response	RW	Object	The response object for the current request.
sessionMap	RW	java.util.Map	The session scope attributes for this request*.
userPrincipal	RO	java.security.P rincipal	The Principal object containing the name of the currently logged on user (if any).

<sup>\*</sup> Accessing attributes via this Map will cause the creation of a session associated with this request, if none currently exists.

See the JavaDocs for the normative specification.

#### 6.1.4.1 Flash

The Flash provides a way to pass temporary objects between the user views generated by the faces lifecycle. Anything one places in the flash will be exposed to the next view encountered by the same user session and then cleared out..

Name	Access	Туре	Description
flash	R	Flash	See the javadocs for the complete specification.

#### 6.1.5 ViewRoot

```
public UIViewRoot getViewRoot();
public void setViewRoot(UIViewRoot root);
```

During the *Restore View* phase of the request processing lifecycle, the state management subsystem of the JSF implementation will identify the component tree (if any) to be used during the inbound processing phases of the lifecycle, and call setViewRoot() to establish it.

# 6.1.6 Message Queue

```
public void addMessage(String clientId, FacesMessage message);
```

During the *Apply Request Values*, *Process Validations*, *Update Model Values*, and *Invoke Application* phases of the request processing lifecycle, messages can be queued to either the component tree as a whole (if clientId is null), or related to a specific component based on its client identifier.

```
public Interator<String> getClientIdsWithMessages();
public Severity getMaximumSeverity();
public Iterator<FacesMessage> getMessages(String clientId);
public Iterator<FacesMessage> getMessages();
```

[P1-start-messageQueue] The getClientIdsWithMessages () method must return an Iterator over the client identifiers for which at least one Message has been queued. This method must be implemented so the clientIds are returned in the order of calls to addMessage(). [P1-end] The getMaximumSeverity() method returns the highest severity level on any Message that has been queued, regardless of whether or not the message is associated with a specific client identifier or not. The getMessages(String) method returns an Iterator over queued Messages, either those associated with the specified client identifier, or those associated with no client identifier if the parameter is null. The getMessages() method returns an Iterator over all queued Messages, whether or not they are associated with a particular client identifier. Both of the getMessage() variants must be implemented such that the messages are returned in the order in which they were added via calls to addMessage().

For more information about the Message class, see Section 6.3 "FacesMessage".

### 6.1.7 RenderKit

```
public RenderKit getRenderKit();
```

Return the RenderKit associated with the render kit identifier in the current UIViewRoot (if any).

# 6.1.8 ResponseStream and ResponseWriter

```
public ResponseStream getResponseStream();

public void setResponseStream(ResponseStream responseStream);

public ResponseWriter getResponseWriter();

public void setResponseWriter(ResponseWriter responseWriter);

public void enableResponseWriting(boolean enable);
```

JSF supports output that is generated as either a byte stream or a character stream. UIComponents or Renderers that wish to create output in a binary format should call <code>getResponseStream()</code> to acquire a stream capable of binary output. Correspondingly, UIComponents or Renderers that wish to create output in a character format should call <code>getResponseWriter()</code> to acquire a writer capable of character output.

Due to restrictions of the underlying servlet APIs, either binary or character output can be utilized for a particular response—they may not be mixed.

Please see Section 7.6 "ViewHandler" to learn when setResponseWriter() and setResponseStream() are called.

The enableResponseWriting method is useful to enable or disable the writing of content to the current ResponseWriter instance in this FacesContext. [P1-start-enableWriting]If the enable argument is false, content should not be written to the response if an attempt is made to use the current ResponseWriter.

### 6.1.9 Flow Control Methods

```
public void renderResponse();

public void responseComplete();

public boolean getRenderResponse();

public boolean getResponseComplete();
```

Normally, the phases of the request processing lifecycle are executed sequentially, as described in Chapter 2 "Request Processing Lifecycle." However, it is possible for components, event listeners, and validators to affect this flow by calling one of these methods.

The renderResponse () method signals the JSF implementation that, at the end of the current phase (in other words, after all of the processing and event handling normally performed for this phase is completed), control should be transferred immediately to the *Render Response* phase, bypassing any intervening phases that have not yet been performed. For example, an event listener for a tree control that was designed to process user interface state changes (such as expanding or contracting a node) on the server would typically call this method to cause the current page to be redisplayed, rather than being processed by the application.

The responseComplete() method, on the other hand, signals the JSF implementation that the HTTP response for this request has been completed by some means other than rendering the component tree, and that the request processing lifecycle for this request should be terminated when the current phase is complete. For example, an event listener that decided an HTTP redirect was required would perform the appropriate actions on the response object (i.e. calling <code>ExternalContext.redirect()</code>) and then call this method.

In some circumstances, it is possible that both renderResponse() and responseComplete() might have been called for the request. [P1-start-flowControl]In this case, the JSF implementation must respect the responseComplete() call (if it was made) before checking to see if renderResponse() was called.[P1-end]

The getRenderResponse() and getResponseComplete() methods allow a JSF-based application to determine whether the renderResponse() or responseComplete() methods, respectively, have been called already for the current request.

# 6.1.10 Partial Processing Methods

```
public PartialViewContext getPartialViewContext();
```

[P1-start-getpartialViewContext] The getPartialViewContext() method must return an instance of PartialViewContext either by creating a new instance, or returning an existing instance from the FacesContext.[P1-end-getpartialViewcontext]

#### 6.1.11 Partial View Context

The PartialViewContext contains the constants, properties and methods to facilitate partial view processing and partial view rendering. Refer to Section 13.4.2 "Partial View Processing" and Section 13.4.3 "Partial View Rendering". Refer to the JavaDocs for the javax.faces.context.PartialViewContext class for method requirements.

### 6.1.12 Access To The Current FacesContext Instance

```
public static FacesContext getCurrentInstance();
protected static void setCurrentInstance(FacesContext context);
```

Under most circumstances, JSF components, and application objects that access them, are passed a reference to the FacesContext instance for the current request. However, in some cases, no such reference is available. The getCurrentInstance() method may be called by any Java class in the current web application to retrieve an instance of the FacesContext for this request. [P1-start-currentInstance] The JSF implementation must ensure that this value is set correctly before FacesContextFactory returns a FacesContext instance, and that the value is maintained in a thread-safe manner. [P1-end]

[P1-start facesContextDuringInit] The default implementation must allow this method to be called during application startup time, before any requests have been serviced. If called during application startup time, the instance returned must have the special properties as specified on the javadocs for FacesContext.getCurrentInstance() The . [P1-end]

### 6.1.13 CurrentPhaseId

The default lifecycle implementation is responsible for setting the currentPhaseId property on the FacesContext instance for this request, as specified in Section 2.2 "Standard Request Processing Lifecycle Phases". The following table describes this property.

Name	Access	Туре	Description
currentPhaseId	RW	PhaseId	The PhaseId constant for the current phase of the request processing lifecycle

# 6.1.14 ExceptionHandler

The FacesContextFactory ensures that each newly created FacesContext instance is initialized with a fresh instance of ExceptionHandler, created from ExceptionHandlerFactory. The following table describes this property.

Name	Access	Туре	Description
exceptionHandler	RW	ExceptionHandle r	Set by FacesContextFactory.g etFacesContext(), this class is the default exception handler for any unexpected Exceptions that happen during the Faces lifecycle. See the Javadocs for ExceptionHandler for details.

Please see Section 12.3 "PhaseListener" for the circumstances under which ExceptionHandler is used.

# 6.2 ExceptionHandler

ExceptionHandler is the central point for handling *unexpected* Exceptions that are thrown during the Faces lifecycle. The ExceptionHandler must *not* be notified of any Exceptions that occur during application startup or shutdown.

Several places in the Faces specification require an Exception to be thrown as a result of normal lifecycle processing. [P1-start\_expected\_exceptions] The following expected Exception cases **must not** be handled by the ExceptionHandler.

- ? All cases where a ValidatorException is specified to be thrown or caught
- ? All cases where a ConverterException is specified to be thrown or caught

- 7 The case when a MissingResourceException is thrown during the processing of the <f:loadBundle /> tag.
- 7 If an exception is thrown when the runtime is processing the @PreDestroy annotation on a managed bean.
- ? All classes when an AbortProcessingException is thrown.

All other Exception cases must not be swallowed, and must be allowed to flow up to the Lifecycle.execute() method where the individual lifecycle phases are implemented. [P1-end\_expected\_exceptions] At that point, all Exceptions are passed to the ExceptionHandler as described in Section 12.3 "PhaseListener".

Any code that is not a part of the core Faces implementation may leverage the ExceptionHandler in one of two ways.

## 6.2.1 Default ExceptionHandler implementation

The default ExceptionHandler must implement the following behavior for each of its methods

```
public ExceptionQueuedEvent getHandledExceptionEvent();
```

Return the first "handled" ExceptionQueuedEvent, that is, the one that was actually re-thrown.

```
public Iterable<ExceptionQueuedEvent>
getHandledExceptionEvents();
```

The default implementation must return an Iterable over all ExceptionEvents that have been handled by the handle () method.

```
public Throwable getRootCause(Throwable t);
```

Unwrap the argument t until the unwrapping encounters an Object whose getClass() is not equal to FacesException.class or javax.el.ELException.class. If there is no root cause, null is returned.

```
public Iterable<ExceptionQueuedEvent>
getUnhandledExceptionEvents();
```

Return an Iterable over all ExceptionEvents that have not yet been handled by the handle () method.

```
public void handle() throws FacesException;
```

Inspect all unhandled ExceptionQueuedEvent instances in the order in which they were queued by calls to Application.publishEvent(ExceptionQueuedEvent.class, eventContext).

For each <code>ExceptionQueuedEvent</code> in the list, call its <code>getContext()</code> method and call <code>getException()</code> on the returned result. Upon encountering the first such <code>Exception</code> the corresponding <code>ExceptionQueuedEvent</code> must be set so that a subsequent call to <code>getHandledExceptionEvent()</code> or <code>getHandledExceptionEvents()</code> returns that <code>ExceptionQueuedEvent</code> instance. The implementation must also ensure that subsequent calls to <code>getUnhandledExceptionEvents()</code> do not include that <code>ExceptionQueuedEvent</code> instance. Let <code>toRethrow</code> be either the result of calling <code>getRootCause()</code> on the <code>Exception</code>, or the <code>Exception</code> itself, whichever is non-null. Re-wrap <code>toThrow</code> in a <code>ServletException</code> or <code>(PortletException</code>, if in a portlet environment) and throw it, allowing it to be handled by any <code>serror-page</code> declared in the web application deployment descriptor or by the default error page as described elsewhere in this section.

There are two exceptions to the above processing rules. In both cases, the Exception must be logged and **not** rethrown.

- If an unchecked Exception occurs as a result of calling a method annotated with PreDestroy on a managed bean
- 7 If the Exception originates inside the ELContextListener.removeElContextListener() method

The FacesException must be thrown if and only if a problem occurs while performing the algorithm to handle the Exception, not as a means of conveying a handled Exception itself.

```
public boolean isListenerForSource(Object source);
```

The default implementation must return true if and only if the source argument is an instance of ExceptionEventContext.

```
\label{thm:public_void} \verb|processEvent(SystemEvent ExceptionQueuedEvent)| throws AbortProcessingException;
```

The default implementation must store the argument <code>ExceptionQueuedEvent</code> in a strongly ordered queue for later processing by the <code>handle()</code> method.

# 6.2.2 Backwards Compatible ExceptionHandler

[P1-startPreJsf2ExceptionHandler] The runtime must provide an ExceptionHandlerFactory implementation with the fully qualified java classname of javax.faces.webapp.PreJsf2ExceptionHandlerFactory that creates ExceptionHandler instances that behave exactly like the default ExceptionHandler except that the handle () method behaves as follows.

Versions of JSF prior to 2.0 stated in Section 12.3 "PhaseListener" "Any exceptions thrown during the beforePhase() listeners must be caught, logged, and swallowed...Any exceptions thrown during the afterPhase() listeners must be caught, logged, and swallowed." The PreJsf2ExceptionHandler restores this behavior for backwards compatibilty.

The implementation must allow users to install this ExceptionHandlerFactory into the application by nesting <exception-handler-

factory>javax.faces.webapp.PreJsf2ExceptionHandlerFactory</exception-handler-factory> inside the <factory> element in the application configuration resource.[P1-endPreJsf2ExceptionHandler]

# 6.2.3 Default Error Page

If no <error-page> elements are declared in the web application deployment descriptor, the runtime must provide a default error page that contains the following information.

- ? The stack trace of the Exception
- ? The UIComponent tree at the time the ExceptionQueuedEvent was handled.
- ? All scoped variables in request, view, session and application scope.
- ? If the error happens during the execution of the view declaration language page (VDL)
  - The physical file being traversed at the time the Exception was thrown, such as /user.xhtml
  - The line number within that physical file at the time the Exception was thrown
  - Any available error message(s) from the VDL page, such as: "The prefix "foz" for element "foz:bear" is not bound."

? The viewId at the time the ExceptionQueuedEvent was handled

If Application.getProjectStage() returns ProjectStage.Development, the runtime must guarantee that the above debug information is available to be included in any Facelet based error page using the <ui:include /> with a src attribute equal to the string "javax.faces.error.xhtml".

# 6.3 FacesMessage

Each message queued within a FacesContext is an instance of the

javax.faces.application.FacesMessage class. The presence of one or more FacesMessage instances on the FacesContext indicates a failure of some kind during the lifecycle. In particular, a validation or conversion failure is required to cause a FacesMessage to be added to the FacesContext.

It offers the following constructors:

```
public FacesMessage();

public FacesMessage(String summary, String detail);

public FacesMessage(Severity severity, String summary, String detail);
```

The following method signatures are supported to retrieve and set the properties of the completed message:

```
public String getDetail();
public void setDetail(String detail);

public Severity getSeverity();
public void setSeverity(Severity severity);

public String getSummary();
public void setSummary(String summary);
```

The message properties are defined as follows:

- detail—Localized detail text for this FacesMessage (if any). This will generally be additional text that can help the user understand the context of the problem being reported by this FacesMessage, and offer suggestions for correcting it.
- severity—A value defining how serious the problem being reported by this FacesMessage instance should be considered. Four standard severity values (SEVERITY\_INFO, SEVERITY\_WARN, SEVERITY\_ERROR, and SEVERITY\_FATAL) are defined as a typesafe enum in the FacesMessage class.
- summary—Localized summary text for this FacesMessage. This is normally a relatively short message that concisely describes the nature of the problem being reported by this FacesMessage.

# 6.4 ResponseStream

ResponseStream is an abstract class representing a binary output stream for the current response. It has exactly the same method signatures as the java.io.OutputStream class.

# 6.5 ResponseWriter

ResponseWriter is an abstract class representing a character output stream for the current response. A ResponseWriter instance is obtained via a factory method on RenderKit. Please see Chapter 8 "RenderKit". It supports both low-level and high level APIs for writing character based information

```
public void close() throws IOException;
public void flush() throws IOException;
public void write(char c[]) throws IOException;
public void write(char c[], int off, int len) throws IOException;
public void write(int c) throws IOException;
public void write(String s) throws IOException;
public void write(String s, int off, int len) throws IOException;
```

The ResponseWriter class extends java.io.Writer, and therefore inherits these method signatures for low-level output. The close() method flushes the underlying output writer, and causes any further attempts to output characters to throw an IOException. The flush method flushes any buffered information to the underlying output writer, and commits the response. The write methods write raw characters directly to the output writer.

```
public abstract String getContentType();
public abstract String getCharacterEncoding();
```

Return the content type or character encoding used to create this ResponseWriter.

```
public void startCDATA();
public void endCDATA();
```

Start and end an XML CDATA Section..

```
public void startDocument() throws IOException;
public void endDocument() throws IOException;
```

Write appropriate characters at the beginning (startDocument) or end (endDocument) of the current response.

```
public void startElement(String name, UIComponent
componentForElement) throws IOException;
```

Write the beginning of a markup element (the < character followed by the element name), which causes the ResponseWriter implementation to note internally that the element is open. This can be followed by zero or more calls to writeAttribute or writeURIAttribute to append an attribute name and value to the currently open element. The element will be closed (i.e. the trailing > added) on any subsequent call to startElement(), writeComment(), writeText(), endDocument(), close(), flush(), or write(). The componentForElement parameter tells the ResponseWriter which UIComponent this element corresponds to,

if any. This parameter may be null to indicate that the element has no corresponding component. The presence of this parameter allows tools to provide their own implementation of ResponseWriter to allow the design time environment to know which component corresponds to which piece of markup.

```
public void endElement (String name) throws IOException;
```

Write a closing for the specified element, closing any currently opened element first if necessary.

```
public void writeComment(Object comment) throws IOException;
```

Write a comment string wrapped in appropriate comment delimiters, after converting the comment object to a String first. Any currently opened element is closed first.

```
public void writeAttribute(String name, Object value, String
componentPropertyName) throws IOException;
public void writeURIAttribute(String name, Object value, String
componentPropertyName) throws IOException;
```

These methods add an attribute name/value pair to an element that was opened with a previous call to startElement(), throwing an exception if there is no currently open element. The writeAttribute() method causes character encoding to be performed in the same manner as that performed by the writeText() methods. The writeURIAttribute () method assumes that the attribute value is a URI, and performs URI encoding (such as % encoding for HTML). The componentPropertyName, if present, denotes the property on the associated UIComponent for this element, to which this attribute corresponds. The component Property Name parameter may be null to indicate that this attribute has no corresponding property.

```
public void writeText(Object text, String property) throws
IOException;
public void writeText(char text[], int off, int len) throws
IOException;
```

Write text (converting from Object to String first, if necessary), performing appropriate character encoding and escaping. Any currently open element created by a call to startElement is closed first.

```
public abstract ResponseWriter cloneWithWriter(Writer writer);
```

Creates a new instance of this ResponseWriter, using a different Writer.

# 6.6 FacesContextFactory

[P1-start-facesContextFactory] A single instance of <code>javax.faces.context.FacesContextFactory</code> must be made available to each JSF-based web application running in a servlet or portlet container. [P1-end] This class is primarily of use by JSF implementors—applications will not generally call it directly. The factory instance can be acquired, by JSF implementations or by application code, by executing:

```
FacesContextFactory factory =
  (FacesContextFactory)
FactoryFinder.getFactory(FactoryFinder.FACES_CONTEXT_FACTORY);
```

pThe FacesContextFactory implementation class provides the following method signature to create (or recycle from a pool) a FacesContext instance:

```
public FacesContext getFacesContext(Object context, Object
request, Object response, Lifecycle lifecycle);
```

Create (if necessary) and return a FacesContext instance that has been configured based on the specified parameters. In a servlet environment, the first argument is a ServletContext, the second a ServletRequest and the third a ServletResponse.

# 6.7 ExceptionHandlerFactory

[P1-start-exceptionHandlerFactory] A single instance of javax.faces.context.ExceptionHandlerFactory must be made available to each JSF-based web application running in a servlet or portlet container.[P1-end] The factory instance can be acquired, by JSF implementations or by application code, by executing:

```
ExceptionHandlerFactory factory =
  (ExceptionHandlerFactory)
FactoryFinder.getFactory(FactoryFinder.EXCEPTION_HANDLER_FACTORY);
```

The ExceptionHandlerFactory implementation class provides the following method signature to create an ExceptionHandler instance:

```
public ExceptionHandler getExceptionHandler(FacesContext
currentContext);
```

Create and return a ExceptionHandler instance that has been configured based on the specified parameters.

#### 6.8 ExternalContextFactory

[P1-start-externalContextFactory] A single instance of javax.faces.context.ExternalContextFactory must be made available to each JSF-based web application running in a servlet or portlet container. [P1-end] This class is primarily of use by JSF implementors—applications will not generally call it directly. The factory instance can be acquired, by JSF implementations or by application code, by executing:

```
ExternalContextFactory factory =
(ExternalContextFactory)
FactoryFinder.getFactory(FactoryFinder.EXTERNAL CONTEXT FAC-
TORY);
```

pThe ExternalContextFactory implementation class provides the following method signature to create (or recycle from a pool) a FacesContext instance:

```
public ExternalContext getExternalContext(Object context, Object
request, Object response);
```

Create (if necessary) and return an ExternalContext instance that has been configured based on the specified parameters. In a servlet environment, the first argument is a ServletContext, the second a ServletRequest and the third a ServletResponse.

# **Application Integration**

Previous chapters of this specification have described the component model, request state information, and the next chapter describes the rendering model for JavaServer Faces user interface components. This chapter describes APIs that are used to link an application's business logic objects, as well as convenient pluggable mechanisms to manage the execution of an application that is based on JavaServer Faces. These classes are in the <code>javax.faces.application</code> package.

Access to application related information is centralized in an instance of the Application class, of which there is a single instance per application based on JavaServer Faces. Applications will typically provide one or more implementations of ActionListener (or a method that can be referenced by an action expression) in order to respond to ActionEvent events during the *Apply Request Values* or *Invoke Application* phases of the request processing lifecycle. Finally, a standard implementation of NavigationHandler (replaceable by the application or framework) is provided to manage the selection of the next view to be rendered.

# 7.1 Application

There must be a single instance of Application per web application that is utilizing JavaServer Faces. It can be acquired by calling the <code>getApplication()</code> method on the <code>FacesContext</code> instance for the current request, or the <code>getApplication()</code> method of the <code>ApplicationFactory</code> (see Section 7.2 "ApplicationFactory"), and provides default implementations of features that determine how application logic interacts with the JSF implementation. Advanced applications (or application frameworks) can install replacements for these default implementations, which will be used from that point on. Access to several integration objects is available via JavaBeans property getters and setters, as described in the following subsections.

## 7.1.1 ActionListener Property

```
public ActionListener getActionListener();

public void setActionListener(ActionListener listener);
```

Return or replace an ActionListener instance that will be utilized to process ActionEvent events during the *Apply Request Values* or *Invoke Application* phase of the request processing lifecycle. [P1-start default ActionListener requirements] The JSF implementation must provide a default implementation ActionListener that performs the following functions:

- ? The processAction() method must first call FacesContext.renderResponse() in order to bypass any intervening lifecycle phases, once the method returns.
- 7 The processAction () method must next determine the logical outcome of this event, as follows:

- If the originating component has a non-null action property, retrieve the MethodBinding and call invoke () to perform the application-specified processing in this action method. If the method returns non-null, call toString() on the result and use the value returned as the logical outcome. See Section 3.2.1.1 "Properties" for a decription of the action property.
- Otherwise, the logical outcome is null.
- The processAction() method must finally retrieve the NavigationHandler instance for this application, and pass the logical outcome value (determined above) as a parameter to the handleNavigation() method of the NavigationHandler instance. If the originating component has an attribute whose name is equal to the value of the symbolic constant ActionListener.TO\_FLOW\_DOCUMENT\_ID\_ATTR\_NAME, invoke handleNavigation(FacesContext, String, String) passing the value of the attribute as the last parameter. Otherwise, invoke handleNavigation(FacesContext, String, String). In either case, the first String argument is the expression string of the fromAction and the second String argument is the logical outcome. [P1-end]

See the Javadocs for getActionListener() for important backwards compatability information.

## 7.1.2 DefaultRenderKitId Property

```
public String getDefaultRenderKitId();

public void setDefaultRenderKitId(String defaultRenderKitId);
```

An application may specify the render kit identifier of the RenderKit to be used by the ViewHandler to render views for this application. If not specified, the default render kit identifier specified by RenderKitFactory.HTML BASIC RENDER KIT will be used by the default ViewHandler implementation.

[P1-start defaultRenderKit called after startup] Unless the application has provided a custom ViewHandler that supports the use of multiple RenderKit instances in the same application, this method may only be called at application startup, before any Faces requests have been processed. [P1-end] This is a limitation of the current Specification, and may be lifted in a future release.

## 7.1.3 FlowHandler Property

```
public FlowHandler getFlowHandler();
public void setFlowHandler(FlowHandler handler);
```

Return or replace the FlowHandler that will be used by the NavigationHandler to make decisions about navigating application flow. See *Section 7.5 "FlowHandler"* for an overview of the flow feature.

[P1-start flowHandler called after startup] setFlowHandler() may only be called at application startup, before any Faces requests have been processed. [P1-end] This is a limitation of the current Specification, and may be lifted in a future release. getFlowHandler() may be called at any time after application startup.

### 7.1.4 NavigationHandler Property

```
public NavigationHandler getNavigationHandler();
public void setNavigationHandler(NavigationHandler handler);
```

Return or replace the NavigationHandler instance (see Section 7.4 "NavigationHandler") that will be passed the logical outcome of the application ActionListener as described in the previous subsection. A default implementation must be provided, with functionality described in Section 7.4.2 "Default NavigationHandler Algorithm":

### 7.1.5 StateManager Property

```
public StateManager getStateManager();
public void setStateManager(StateManager manager);
```

Return or replace the StateManager instance that will be utilized during the *Restore View* and *Render Response* phases of the request processing lifecycle to manage state persistence for the components belonging to the current view. A default implementation must be provided, which operates as described in Section 7.8 "StateManager".

### 7.1.6 ELResolver Property

```
public ELResolver getELResolver();
public void addELResolver(ELResolver resolver);
```

[N/T-start elresolver test] Return the ELResolver instance to be used for all EL resolution. This is actually an instance of javax.el.CompositeELResolver that must contain the ELResolver instances as specified in Section 5.6.2 "ELResolver for Facelets and Programmatic Access". [N/T-end]

[N/T-start addELResolver ordering] addELResolver must cause the argument resolver to be added at the end of the list in the javax.el.CompositeELResolver returned from getELResolver(). See the diagram in Section 5.6.2 "ELResolver for Facelets and Programmatic Access" [N/T-end]

### 7.1.7 ELContextListener Property

```
public addELContextListener(ELContextListener listener);
public void removeELContextListener(ELContextListener listener);
public ELContextListener[] getELContextListeners();
```

addELContextListener() registers an ELContextListener for the current Faces application. This listener will be notified on creation of ELContext instances, and it will be called once per request.

removeELContextListener() removes the argument listener from the list of ELContextListeners. If listener is null, no exception is thrown and no action is performed. If listener is not in the list, no exception is thrown and no action is performed.

getELContextListeners () returns an array representing the list of listeners added by calls to addELContextListener().

### 7.1.8 ViewHandler Property

```
public ViewHandler getViewHandler();
public void setViewHandler(ViewHandler handler);
```

See Section 7.6 "ViewHandler" for the description of the ViewHandler. The JSF implementation must provide a default ViewHandler implementation. This implementation may be replaced by calling setViewHandler() before the first time the *Render Response* phase has executed. [P1-start setViewHandler() called after startup] If a call is made to setViewHandler() after the first time the *Render Response* phase has executed, the call must be ignored by the implementation. [P1-end]

### 7.1.9 ProjectStage Property

```
public ProjectStage getProjectStage();
```

[P1-start getProjectStage] This method must return the enum constant from the class javax.faces.application.ProjectStage as specified in the corresponding application init parameter, JNDI entry, or default Value. See Section 11.1.3 "Application Configuration Parameters".[P1-end]

### 7.1.10 Acquiring ExpressionFactory Instance

```
public ExpressionFactory getExpressionFactory();
```

Return the ExpressionFactory instance for this application. This instance is used by the evaluateExpressionGet (Section 7.1.11 "Programmatically Evaluating Expressions") convenience method.

[P1-start getExpressionFactory requirements] The default implementation simply returns the ExpressionFactory from the JSP container by calling

### 7.1.11 Programmatically Evaluating Expressions

```
public Object evaluateExpressionGet(FacesContext context, String
expression, Class expectedType)
```

Get a value by evaluating an expression.

Call getExpressionFactory().createValueExpression() passing the argument expression and expectedType. Call FacesContext.getELContext() and pass it to ValueExpression.getValue(), returning the result.

It is also possible and sometimes desireable to obtain the actual ValueExpression or MethodExpression instance directly. This can be accomplished by using the createValueExpression() or createMethodExpression() methods on the ExpressionFactory returned from getExpressionFactory().

### 7.1.12 Object Factories

The Application instance for a web application also acts as an object factory for the creation of new JSF objects such as components, converters, validators and behaviors..

Each of these methods creates a new instance of an object of the requested type<sup>1</sup>, based on the requested identifier. The names of the implementation class used for each identifier is normally provided by the JSF implementation automatically (for standard classes described in this Specification), or in one or more application configuration resources (see Section 11.4 "Application Configuration Resources") included with a JSF web application, or embedded in a JAR file containing the corresponding implementation classes.

All variants createConverter() must take some action to inspect the converter for @ResourceDependency and @ListenerFor annotations.

```
public UIComponent createComponent(ValueExpression
  componentExpression, FacesContext context, String componentType);
```

[P1-start createComponent(ValueExpression) requirements] This method has the following behavior:

? Call the getValue() method on the specified ValueExpression, in the context of the specified FacesContext. If this results in a non-null UIComponent instance, return it as the value of this method.

<sup>1.</sup> Converters can also be requested based on the object class of the value to be converted.

If the getValue() call did not return a component instance, create a new component instance of the specified component type, pass the new component to the setValue() method of the specified ValueExpression, and return it.[P1-end]

```
public UIComponent createComponent(FacesContext context, Resource
componentResource);
```

All variants createComponent() must take some action to inspect the component for @ResourceDependency and @ListenerFor annotations. Please see the JavaDocs and Section 3.6.2.1 "Composite Component Metadata" for the normative specification relating to this method.

```
public void addComponent(String componentType, String
componentClass);

public void addConverter(Class targetClass, String
converterClass);

public void addConverter(String converterId, String
converterClass);

public void addValidator(String validatorId, String
validatorClass);

public void addBehavior(String behaviorId, String behaviorClass);
```

JSF-based applications can register additional mappings of identifiers to a corresponding fully qualified class name, or replace mappings provided by the JSF implementation in order to customize the behavior of standard JSF features. These methods are also used by the JSF implementation to register mappings based on <component>, <converter>, <br/>
<br/

```
public Iterator<String> getComponentTypes();

public Iterator<String> getConverterIds();

public Iterator<Class> getConverterTypes();

public Iterator<String> getValidatorIds();

public Iterator<String> getBehaviorIds();
```

JSF-based applications can ask the Application instance for a list of the registered identifiers for components, converters, and validators that are known to the instance.

#### 7.1.12.1 Default Validator Ids

From the list of mappings of validatorId to fully qualified class name, added to the application via calls to addValidator(), the application maintains a subset of that list under the heading of default validator ids. The following methods provide access to the default validator ids registered on an application:

```
public void addDefaultValidatorId(String validatorId);
public Map<String,String> getDefaultValidatorInfo();
```

The required callsites for these methods are specified in Section 3.5.3 "Validation Registration".

### 7.1.13 Internationalization Support

The following methods and properties allow an application to describe its supported locales, and to provide replacement text for standard messages created by JSF objects.

```
public Iterator<Locale> getSupportedLocales();
public void setSupportedLocales(Collection<Locale> newLocales);
public Locale getDefaultLocale();
public void setDefaultLocale(Locale newLocale);
```

JSF applications may state the Locales they support (and the default Locale within the set of supported Locales) in the application configuration resources file. The setters for the following methods must be called when the configuration resources are parsed. Each time the setter is called, the previous value is overwritten.

```
public String getMessageBundle();
public void setMessageBundle(String messageBundle);
```

Specify the fully qualified name of the ResourceBundle from which the JSF implementation will acquire message strings that correspond to standard message keys See Section 2.5.2.4 "Localized Application Messages" for a list of the standard message keys recognized by JSF.

### 7.1.14 System Event Methods

System events are described in Section 3.4.3 "System Events". This section describes the methods defined on Application that support system events

#### 7.1.14.1 Subscribing to system events

```
public abstract void subscribeToEvent(Class<? extends SystemEvent>
   systemEventClass, SystemEventListener listener)
public abstract void subscribeToEvent(Class<? extends SystemEvent>
   systemEventClass, Class sourceClass, SystemEventListener
   listener);
public abstract void publishEvent(Class<? extends SystemEvent>
   systemEventClass, SystemEventListenerHolder source);
public void publishEvent(Class<? extends SystemEvent>
   systemEventClass, Class<?> sourceBaseType, Object source)
```

The first variant of subscribeToEvent () subscribes argument listener to have its isListenerForSource () method, and (depending on the result from isListenerForSource()) its processEvent () method called any time any call is made to Application.publishEvent (Class<? extends SystemEvent> systemEventClass, SystemEventListenerHolder source) where the first argument in the call to publishEvent () is equal to the first argument to subscribeToEvent (). [P1-start eventClassAndInheritance] NOTE: The implementation must not support subclasses for the systemEventClass and/or sourceClass arguments to subscribeToEvent () or publishEvent (). [P1-end] For example, consider two event types, SuperEvent and SubEvent extends SuperEvent. If a listener subscribes to SuperEvent.class events, but later someone publishes a SubEvent.class event (which extends SuperEvent), the listener for SuperEvent.class must not be called.

The second variant of subscribeToEvent() is equivalent to the first, with the additional constraint the the sourceClass argument to publishEvent() must be equal to the Class object obtained by calling getClass() on the source argument to publishEvent().

See the javadocs for both variants of subscribeForEvent () for the complete specification of these methods.

publishEvent() is called by the system at several points in time during the runtime of a JSF application. The specification for when publishEvent() is called is given in the javadoc for the event classes that are listed in Section 3.4.2.1 "Event Classes". See the javadoc for publishEvent() for the complete specification.

#### 7.1.14.2 Unsubscribing from system events

```
public abstract void unsubscribeFromEvent(Class<? extends
SystemEvent> systemEventClass, SystemEventListener listener);
public abstract void unsubscribeFromEvent(Class<? extends
SystemEvent> systemEventClass, Class sourceClass,
SystemEventListener listener);
```

See the javadocs for both variants of unsubscribeFromEvent() for the complete specification.

# 7.2 ApplicationFactory

A single instance of javax.faces.application.ApplicationFactory must be made available to each JSF-based web application running in a servlet or portlet container. The factory instance can be acquired by JSF implementations or by application code, by executing:

```
ApplicationFactory factory = (ApplicationFactory)
FactoryFinder.getFactory(FactoryFinder.APPLICATION_FACTORY);
```

The ApplicationFactory implementation class supports the following methods:

```
public Application getApplication();

public void setApplication(Application application);
```

Return or replace the Application instance for the current web application. The JSF implementation must provide a default Application instance whose behavior is described in Section 7.1 "Application".

Note that applications will generally find it more convenient to access the Application instance for this application by calling the getApplication () method on the FacesContext instance for the current request.

# 7.3 Application Actions

An application action is an application-provided method on some Java class that performs some application-specified processing when an ActionEvent occurs, during either the *Apply Request Values* or the *Invoke Application* phase of the request processing lifecycle (depending upon the immediate property of the ActionSource instance initiating the event).

Application action is not a formal JSF API; instead any method that meets the following requirements may be used as an Action by virtue of evaluating a method binding expression:

- ? The method must be public.
- ? The method must take no parameters.
- ? The method must return Object.

The action method will be called by the default ActionListener implementation, as described in Section 7.1.1 "ActionListener Property" above. Its responsibility is to perform the desired application actions, and then return a logical "outcome" (represented as a String) that can be used by a NavigationHandler in order to determine which view should be rendered next. The action method to be invoked is defined by a MethodBinding that is specified in the action property of a component that implements ActionSource. Thus, a component tree with more than one such ActionSource component can specify individual action methods to be invoked for each activated component, either in the same Java class or in different Java classes.

# 7.4 NavigationHandler

#### 7.4.1 Overview

Most JSF applications can be thought of as a directed graph of views, each node of which roughly corresponds to the user's perception of "location" within the application. Applications that use the Faces Flows feature have additional kinds of nodes in the directed graph. In any case, navigating the nodes of this graph is the responsibility of the NavigationHandler. A single NavigationHandler instance is responsible for consuming the logical outcome returned by an application action that was invoked, along with additional state information that is available from the FacesContext instance for the current request, and (optionally) selecting a new view to be rendered. If the outcome returned by the applicationaction is null or the empty string, and none of the navigation cases that map to the current view identifier have a non-null condition expression, the same view must be re-displayed. This is a change from the old behavior. As of JSF 2.0, the NavigationHandler is consulted even on a null outcome, but under this circumstance it only checks navigation cases that do not specify an outcome (no <from-outcome>) and have a condition expression (specified with <if>). This is the only case where the same view (and component tree) is re-used.

public void handleNavigation(FacesContext context, String fromAction, String outcome);

The handleNavigation method may select a new view by calling createView() on the ViewHandler instance for this application, optionally customizing the created view, and then selecting it by calling the setViewRoot() method on the FacesContext instance that is passed. Alternatively, the NavigationHandler can complete the actual response (for example, by issuing an HTTP redirect), and call responseComplete() on the FacesContext instance.

After a return from the handleNavigation method, control will normally proceed to the *Render Response* phase of the request processing lifecycle (see Section 2.2.6 "Render Response"), which will cause the newly selected view to be rendered. If the NavigationHandler called the responseComplete() method on the FacesContext instance, however, the *Render Response* phase will be bypassed.

Prior to JSF 2, the NavigationHandler's sole task was to execute the navigation for a given scenario. JSF 2 introduces the ConfigurableNavigationHandler interface, which extends the contract of the NavigationHandler to include two additional methods that accomodate runtime inspection of the NavigationCases that represent the rule-based navigation metamodel. The method getNavigationCase consults the NavigationHandler to determine which NavigationCase the handleNavigation method would resolve for a given "from action" expression and logical

outcome combination. The method getNavigationCases returns a java.util.Map of all the NavigationCase instances known to this NavigationHandler. Each key in the map is a from view ID and the cooresponding value is a java.util.Set of NavigationCases for that from view ID.

```
public NavigationCase getNavigationCase(FacesContext context,
String fromAction, String outcome);
public Map<String, Set<NavigationCase>> getNavigationCases();
```

[P1-start-configurablenavhandler]A JSF 2 compliant-implemention must ensure that its NavigationHandler implements the ConfigurableNavigationHandler interface. The handleNavigation and getNavigationCase methods should use the same logic to resolve a NavigationCase, which is outlined in the next section.[P1-end]

## 7.4.2 Default NavigationHandler Algorithm

JSF implementations must provide a default NavigationHandler implementation that maps the action reference that was utilized (by the default ActionListener implementation) to invoke an application action, the logical outcome value returned by that application action, as well as other state information, into the view identifier for the new view or flow node to be selected. The remainder of this section describes the functionality provided by this default implementation.

The behavior of the default NavigationHandler implementation is configured, at web application startup time, from the contents of zero or more *application configuration resources* (see Section 11.4 "Application Configuration Resources"). The configuration information is represented as zero or more <navigation-rule> elements, each keyed to a matching pattern for the *view identifier* of the current view expressed in a <from-view-id> element. This matching pattern must be either an exact match for a view identifier (such as "/index.jsp" if you are using the default ViewHandler), or the prefix of a component view id, followed by an asterisk ("\*") character. A matching pattern of "\*", or the lack of a <from-view-id> element inside a <navigation-rule> rule, indicates that this rule matches any possible component view identifier.

Version 2.2 of the specification introduced the Faces Flows feature. [P1-start-FlowNavigationConstraints] With respect to the navigation algorithm, any text that references a *view identifier*, such as <from-view-id> or <to-view-id>, can **also** refer to a flow node, subject to these constraints.

- When outside of a flow, view identifier has the additional possibility of being a flow id.
- When inside a flow, a *view identifier* has the additional possibility of being the id of any node within the current flow.[P1-end]

If the specification needs to refer to a *view identifier* that is an actual VDL view (and not a VDL view or a flow, or flow node), the term *vdl view identifier* will be used.

Nested within each <navigation-rule> element are zero or more <navigation-case> elements that contain additional matching criteria based on the action reference expression value used to select an application action to be invoked (if any), and the logical outcome returned by calling the invoke() method of that application action<sup>2</sup>. As of JSF 2, navigation cases support a condition element, <if>, whose content must be a single, contiguous value expression expected to resolve to a boolean value (if the content does not match this requirement, the condition is ignored)<sup>3</sup>. When the <if> element is present, the value expression it contains must evaluate to true when the navigation case is being consulted in order for the navigation case to match<sup>4</sup>. Finally, the <navigation-case> element contains a <to-view-id> element, whose content is either the view identifier or a value expression that resolves to the view identifier. If the

<sup>2.</sup> It is an error to specify more than one <navigation-case>, nested within one or more <navigation-rule> elements with the same <from-view-id> matching pattern, that have exactly the same combination of <from-xxx>, unless each is discriminated by a unique <if> element.

<sup>3.</sup> The presence of the <if> element in the absense of the <from-outcome> element is characterized as an alternate, contextual means of obtaining a logical outcome and thus the navigation case is checked even when the application action returns a a null (or void) outcome value.

<sup>4.</sup> Note that multiple conditions can be checked using the built-in operators and grouping provided by the Expression Language (e.g., and, or, not).

navigation case is a match, this view identifier is to be selected and stored in the FacesContext for the current request following the invocation of the NavigationHandler. See below for an example of the configuration information for the default NavigationHandler might be configured.

It is permissible for the application configuration resource(s) used to configure the default NavigationHandler to include more than one <navigation-rule> element with the same <from-view-id> matching pattern. For the purposes of the algorithm described below, all of the nested <navigation-case> elements for all of these rules shall be treated as if they had been nested inside a single <navigation-rule> element.

[P1-start navigation handler requirements] The default NavigationHandler implementation must behave as if it were performing the following algorithm (although optimized implementation techniques may be utilized):

- If no navigation case is matched by a call to the handleNavigation() method, this is an indication that the current view should be redisplayed. As of JSF 2.0, a null outcome does not unconditionally cause all navigation rules to be skipped.
- Find a <navigation-rule> element for which the view identifier (of the view in the FacesContext instance for the current request) matches the <from-view-id> matching pattern of the <navigation-rule>. Rule instances are considered in the following order:
  - An exact match of the view identifier against a <from-view-id> pattern that does not end with an asterisk ("\*") character.
  - For <from-view-id> patterns that end with an asterisk, an exact match on characters preceding the asterisk against the prefix of the view id. If the patterns for multiple navigation rules match, pick the longest matching prefix first.
  - If there is a <navigation-rule> with a <from-view-id> pattern of only an asterisk<sup>5</sup>, it matches any view identifier.
- From the <navigation-case> elements nested within the matching <navigation-rule> element, locate a matching navigation case by matching the <from-action> and <from-outcome> values against the fromAction and outcome parameter values passed to the handleNavigation() method. To match an outcome value of null, the <from-outcome> must be absent and the <if> element present. Regardless of outcome value, if the <if> element is present, evaluate the content of this element as a value expression and only select the navigation case if the expression resolves to true. Navigation cases are checked in the following order:
  - Cases specifying both a <from-action> value and a <from-outcome> value are matched against the action expression and outcome parameters passed to the handleNavigation() method (both parameters must be not null, and both must be equal to the corresponding condition values, in order to match).
  - Cases that specify only a <from-outcome> value are matched against the outcome parameter passed to the handleNavigation() method (which must be not null, and equal to the corresponding condition value, to match).
  - cases that specify only a <from-action> value are matched against the action expression parameter passed to the handleNavigation() method (which must be non-null, and equal to the corresponding condition value, to match; if the <if> element is absent, only match a non-null outcome; otherwise, match any outcome).
  - <sup>7</sup> Any remaining case is assumed to match so long as the outcome parameter is non-null or the <if> element is present.
  - For cases that match up to this point and contain an <if> element, the condition value expression must be evaluated and the resolved value true for the case to match.
- ? If a matching <navigation-case> element was located, proceed as follows.
  - If the <to-view-id> element is the id of a flow, discover that flow's start node and resolve it to a *vdl view identifier* by following the algorithm in Section 7.4.2.1 "Requirements for Explicit Navigation in Faces Flow Call Nodes other than ViewNodes"
  - If the <to-view-id> element is a non-view flow node, resolve it to a *vdl view identifier* by following the algorithm in Section 7.4.2.1 "Requirements for Explicit Navigation in Faces Flow Call Nodes other than ViewNodes".

<sup>5.</sup> Or, equivalently, with no <from-view-id>element at all.

- If UIViewAction.isProcessingBroadcast() returns true, call getFlash().setKeepMessages(true) on the current FacesContext. Compare the viewId of the current viewRoot with the <to-view-id> of the matching <navigation-case>. If they differ, take any necessary actions to effectively restart the JSF lifecycle on the<to-view-id> of the matching <navigation-case>. Care must be taken to preserve any view parameters or navigation case parameters, clear the view map of the UIViewRoot, and call setRenderAll(true) on the PartialViewContext. Implementations may choose to meet this requirement by treating this case as if a <redirect /> was specified on the matching <navigation-case>. If the viewIds do not differ, continue on to the next bullet point.
- Clear the view map if the viewId of the new UIViewRoot differs from the viewId of the current UIViewRoot.
- If the <redirect/> element was *not* specified in this <navigation-case> (or the application is running in a Portlet environment, where redirects are not possible), use the <to-view-id> element of the matching case to request a new UIViewRoot instance from the ViewHandler instance for this application. Call transition() on the FlowHandler, passing the current FacesContext, the current flow, the new flow and the *facesFlowCallNode* corresponding to this faces flow call, if any. Pass the new UIViewRoot to the setViewRoot() method of the FacesContext instance for the current request.

Then, exit the algorithm. If the content of <to-view-id> is a value expression, first evaluate it to obtain the value of the view id.

If the <redirect/> element was specified in this <navigation-case>, or this invocation of handleNavigation() was due to a UIViewAction broadcast event where the new viewId is different from the current viewId, resolve the <to-view-id> to a view identifier, using the algorithm in Section 7.4.2.1 "Requirements for Explicit Navigation in Faces Flow Call Nodes other than ViewNodes". Call getRedirectURL() on the ViewHandler, passing the current FacesContext, the <to-view-id>, any name=value parameter pairs specified within <view-param> elements within the <redirect> element, and the value of the include-view-params attribute of the <redirect /> element if present, false, if not. If this navigation is a flow transition (where current flow is not the same as the new flow), include the relevant flow metadata as entries in the parameters.

If current flow is not null and new flow is null, include the following entries:

FlowHandler.TO\_FLOW\_DOCUMENT\_ID\_REQUEST\_PARAM\_NAME: FlowHandler.NULL\_FLOW FlowHandler.FLOW\_ID\_REQUEST\_PARAM\_NAME: "" (the empty string)

If current flow is null and new flow is not null, include the following entries:

FlowHandler.TO\_FLOW\_DOCUMENT\_ID\_REQUEST\_PARAM\_NAME: The to flow document id FlowHandler.FLOW\_ID\_REQUEST\_PARAM\_NAME: the flow id for the flow that is the destination of the transition.

If the parameters map has entries for either of these keys, both of the entries must be replaced with the new values. This allows the call to FlowHandler.clientWindowTransition() to perform correctly when the GET request after the redirect happens.

The return from getRedirectURL() is the value to be sent to the client to which the redirect will occur. Call getFlash().setRedirect(true) on the current FacesContext. Cause the current response to perform an HTTP redirect to this path, and call responseComplete() on the FacesContext instance for the current request. If the content of <to-view-id> is a value expression, first evaluate it to obtain the value of the view id.

- If no matching <navigation-case> element was located, return to Step 1 and find the next matching <navigation-rule> element (if any). If there are no more matching rule elements, execute the following algorithm to search for an implicit match based on the current outcome. This implicit matching algorithm also includes navigating within the current faces flow, and returning from the current faces flow.
  - 2 Let outcome be viewIdToTest.
  - Examine the *viewIdToTest* for the presence of a "?" character, indicating the presence of a URI query string. If one is found, remove the query string from *viewIdToTest*, including the leading "?" and let it be *queryString*, look for the string "faces-redirect=true" within the query string. If found, let *isRedirect* be true, otherwise let *isRedirect* be false. Look for the string "includeViewParams=true" or "faces-include-view-params=true". If either are found, let *includeViewParams* be true, otherwise let *includeViewParams* be false. When performing preemptive navigation, redirect is implied, even if the navigation case doesn't indicate it, and the query string must be preserved. Refer to Section 4.1.9 "UIOutcomeTarget" for more information on preemptive navigation.

- If viewIdToTest does not have a "file extension", take the file extension from the current viewId and append it properly to viewIdToTest.
- If viewIdToTest does not begin with "/", take the current viewId and look for the last "/". If not found, prepend a "/" and continue. Otherwise remove all characters in viewId after, but not including, "/", then append viewIdToTest and let the result be viewIdToTest.
- Obtain the current ViewHandler and call its deriveViewId() method, passing the current FacesContext and viewIdToTest. If UnsupportedOperationException is thrown, which will be the case if the ViewHandler is a Pre JSF 2.0 ViewHandler, the implementation must ensure the algorithm described for ViewHandler.deriveViewId() specified in Section 7.6.2 "Default ViewHandler Implementation" is performed. Let the result be implicitViewId.
- If implicitViewId is non-null, discover if fromOutcome is equal to the flow-id of an existing flow in the FlowHandler. If so find the start node of the flow. If the start node is a ViewNode, let viewIdToTest be the vdlDocumentId value of the ViewNode. Call deriveViewId as in the preceding step and let the result be implicitViewId. If fromOutcome is not equal to the flow-id of an existing flow in the FlowHandler, and we are currently in a flow, discover if this is call to a faces-flow-return node. If so, obtain the fromOutcome of the faces-flow-return node, re-apply this algorithm to derive the value of the implicitViewId and continue.
- If the <code>implicitViewId</code> is non-null, take the following action. If <code>isRedirect</code> is true, append the <code>queryString</code> to <code>implicitViewId</code>. Let <code>implicitNavigationCase</code> be a conceptual <code>navigation-case</code> element whose <code>fromViewId</code> is the current <code>viewId</code>, <code>fromAction</code> is passed through from the arguments to <code>handleNavigation()</code>, <code>fromOutcome</code> is passed through from the arguments to <code>handleNavigation()</code>, <code>toViewId</code> is <code>implicitViewId</code>, and <code>redirect</code> is the value of <code>isRedirect</code>, and <code>include-view-params</code> is <code>includeViewParams</code>. Treat <code>implicitNavigationCase</code> as a matching navigation case and return to the first step above that starts with "If a matching <code>navigation-case</code> element was located…".
- If UIViewAction.isProcessingBroadcast() returns true, call getFlash().setKeepMessages(true) on the current FacesContext. Compare the viewId of the current viewRoot with the effective <to-view-id> of the matching <navigation-case>. If they differ, take any necessary actions effectively restart the JSF lifecycle on the effective <to-view-id> of the matching <navigation-case>. Care must be taken to preserve any view parameters or navigation case parameters, clear the view map of the UIViewRoot, and call setRenderAll(true) on the PartialViewContext.
- If none of the above steps found a matching <navigation-case>, perform the steps in Section 7.4.2.1 "Requirements for Explicit Navigation in Faces Flow Call Nodes other than ViewNodes" to find a matching <navigation-case>.
- If none of the above steps found a matching <navigation-case>, if ProjectStage is not Production render a message in the page that explains that there was no match for this outcome.

A rule match always causes a new view to be created, losing the state of the old view. This includes clearing out the view map.

Query string parameters may be contributed by three different sources: the outcome (implicit navigation), a nested <f:param> on the component tag (e.g., <h:link>, <h:button>, <h:commandLink>, <h:commandLink>, <h:commandButton>), and view parameters. When a redirect URL is built, whether it be by the NavigationHandler on a redirect case or a UIOutcomeTarget renderer, the query string parameter sources should be consulted in the following order:

- ? the outcome (implicit navigation)
- ? view parameter
- nested <f:param>

If a query string parameter is found in two or more sources, the latter source must replace all instances of the query string parameter from the previous source(s).

[P1-end]

#### 7.4.2.1 Requirements for Explicit Navigation in Faces Flow Call Nodes other than ViewNodes

[P1-start ExplicitNavigationNonViewFlowNode requirements] These steps must be performed in this order to determine the *vdl view identifier* when navigating to a flow node that is not a view node.

Algorithm for resolving a nodeId to a vdl view identifier.

- If nodeId is a view node, let vdl view identifier be the value of nodeId and exit the algorithm.
- If the node is a SwitchNode, iterate over the NavigationCase instances returned from its getCases() method. For each, one call getCondition(). If the result is true, let nodeId be the value of its fromOutcome property.
- ? If the node is a MethodCallNode, let *nodeId* be the value invoking the value of its methodExpression property. If the result is null, let *nodeId* be the value of the MethodCallNode's outcome property.
- If the node is a FlowCallNode, save it aside as facesFlowCallNode. Let flowId be the value of its calledFlowId property and flowDocumentId be the value of its calledFlowDocumentId property. If no flowDocumentId exists for the node, let it be the string resulting from flowId + "/" + flowId + ".xhtml". Ask the FlowHandler for a Flow for this flowId, flowDocumentId pair. Obtain a reference to the start node and execute this algorithm again, on that start node.
- If the node is a ReturnNode obtain its navigation case and call FlowHandler.pushReturnMode(). This enables the navigation to proceed with respect to the calling flow's navigation rules, or the application's navigation rules if there is no calling flow. Start the navigation algorithm over using it as the basis but pass the value of the symbolic constant javax.faces.flow.FlowHandler.NULL\_FLOW as the value of the toFlowDocumentId argument. If this does not yield a navigation case, call FlowHandler.getLastDisplayedViewId(), which will return the last displayed view id of the calling flow, or null if there is no such flow. In a finally block, when the re-invocation of the navigation algorithms completes, call FlowHandler.popReturnMode().

#### 7.4.2.2 Requirements for Entering a Flow

[P1-start FlowEntryRequirements] If any of the preceding navigation steps cause a flow to be entered, the implementation must perform the following steps, in this order, before continuing with navigation.

- Make it so any @FlowScoped beans for this flow are able to be activated when an EL expression that references them is evaluated.
- ? Call the initializer for the flow, if any.
- ? Proceed to the start node of the flow, which may be any flow node type.

An attempt to navigate into a flow other than via the identified start node of that throw should cause a FacesException.

[P1-end]

#### 7.4.2.3 Requirements for Exiting a Flow

[P1-start FlowExitRequirements] If any of the preceding navigation steps cause a flow to be exited, the implementation must perform the following steps, in this order, before continuing with navigation.

- ? Call the finalizer for the flow, if any.
- ? De-activate any @FlowScoped beans for the current flow.
- ? If exiting via a return node ensure the return parameters are correctly passed back to the caller.

[P1-end]

### 7.4.2.4 Requirements for Calling A Flow from the Current Flow

[P1-start FlowExitRequirements] If any of the preceding navigation steps cause a flow to be called from another flow, the transition() method on FlowHandler will ensure parameters are correctly passed.

[P1-end]

### 7.4.3 Example NavigationHandler Configuration

The following <navigation-rule> elements might appear in one or more application configuration resources (see Section 11.4 "Application Configuration Resources") to configure the behavior of the default NavigationHandler implementation:

```
<navigation-rule>
 <description>
   APPLICATION WIDE NAVIGATION HANDLING
 </description>
 <from-view-id> * </from-view-id>
 <navigation-case>
   <description>
     Assume there is a "Logout" button on every page that
     invokes the logout Action.
   </description>
   <display-name>Generic Logout Button</display-name>
   <from-action>#{userBean.logout}</from-action>
   <to-view-id>/logout.jsp</to-view-id>
 </navigation-case>
 <navigation-case>
   <description>
     Handle a generic error outcome that might be returned
     by any application Action.
   </description>
   <display-name>Generic Error Outcome</display-name>
   <from-outcome>loginRequired</from-outcome>
   <to-view-id>/must-login-first.jsp</to-view-id>
 </navigation-case>
 <navigation-case>
   <description>
     Illustrate paramaters
   </description>
   <from-outcome>redirectPasswordStrength</from-outcome>
   <redirect>
     <view-param><name>userId</name><value>someValue</value>
     </view-param>
     <include-view-params>true</include-view-params>
   </redirect>
 </navigation-case>
</navigation-rule>
```

```
<navigation-rule>
 <description>
   LOGIN PAGE NAVIGATION HANDLING
 </description>
 <from-view-id> /login.jsp </from-view-id>
 <navigation-case>
   <description>
     Handle case where login succeeded.
   </description>
   <display-name>Successful Login</display-name>
   <from-action>#{userBean.login}</from-action>
   <from-outcome>success</from-outcome>
   <to-view-id>/home.jsp</to-view-id>
 </navigation-case>
 <navigation-case>
   <description>
     User registration for a new user succeeded.
   </description>
   <display-name>Successful New User Registration</display-name>
   <from-action>#{userBean.register}</from-action>
   <from-outcome>success</from-outcome>
   <to-view-id>/welcome.jsp</to-view-id>
 </navigation-case>
 <navigation-case>
   <description>
     User registration for a new user failed because of a
     duplicate username.
   </description>
   <display-name>Failed New User Registration</display-name>
   <from-action>#{userBean.register}</from-action>
   <from-outcome>duplicateUserName</from-outcome>
   <to-view-id>/try-another-name.jsp</to-view-id>
 </navigation-case>
</navigation-rule>
```

```
<navigation-rule>
 <description>
   Assume there is a search form on every page. These navigation
   cases get merged with the application-wide rules above because
   they use the same "from-view-id" pattern. The same thing would
   also happen if "from-view-id" was omitted here, because that is
   equivalent to a matching pattern of "\star".
 </description>
 <from-view-id> * </from-view-id>
 <navigation-case>
   <display-name>Search Form Success</display-name>
   <from-action>#{searchForm.go}</from-action>
   <from-outcome>success</from-outcome>
   <to-view-id>/search-results.jsp</to-view-id>
 </navigation-case>
 <navigation-case>
   <display-name>Search Form Failure</display-name>
   <from-action>#{searchForm.go}</from-action>
   <to-view-id>/search-problem.jsp</to-view-id>
 </navigation-case>
</navigation-rule>
```

```
<navigation-rule>
 <description>
   Searching works slightly differently in part of the site.
 </description>
 <from-view-id> /movies/* </from-view-id>
 <navigation-case>
   <display-name>Search Form Success</display-name>
   <from-action>#{searchForm.go}</from-action>
   <from-outcome>success</from-outcome>
   <to-view-id>/movie-search-results.jsp</to-view-id>
 </navigation-case>
 <navigation-case>
   <display-name>Search Form Failure</display-name>
   <from-action>#{searchForm.go}</from-action>
   <to-view-id>/search-problem.jsp</to-view-id>
 </navigation-case>
</navigation-rule>
```

```
public void savePizza();
<navigation-rule>
 <description>
     Pizza topping selection navigation handling
 </description>
 <from-view-id>/selectToppings.xhtml</from-view-id>
 <navigation-case>
   <description>
     Case where pizza is saved but there is additional cost
   </description>
   <display-name>Pizza saved w/ extras</display-name>
   <from-action>#{pizzaBuilder.savePizza}</from-action>
   <if>#{pizzaBuilder.additionalCost}</if>
   <to-view-id>/approveExtras.xhtml</to-view-id>
 </navigation-case>
 <navigation-case>
   <description>
     Case where pizza is saved and additional pizzas are needed
   </description>
   <display-name>
    Pizza saved, additional pizzas needed
   </display-name>
   <from-action>#{pizzaBuilder.savePizza}</from-action>
   <if>#{not order.complete}</if>
   <to-view-id>/createPizza.xhtml</to-view-id>
 </navigation-case>
 <navigation-case>
   <description>
     Handle case where pizza is saved and order is complete
    </description>
   <display-name>Pizza complete</display-name>
   <from-action>#{pizzaBuilder.savePizza}</from-action>
   <if>#{order.complete}</if>
   <to-view-id>/cart.xhtml</to-view-id>
 </navigation-case>
</navigation-rule>
```

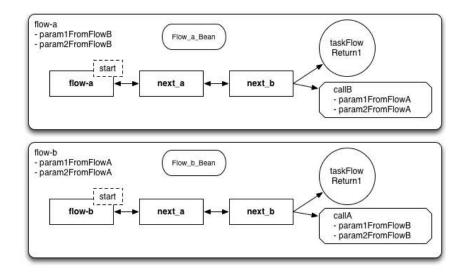
```
public String placeOrder();
<navigation-rule>
 <description>
   Cart navigation handling
 </description>
 <from-view-id>/cart.xhtml</from-view-id>
  <navigation-case>
    <description>
     Handle case where account has one click delivery enabled
   </description>
   <display-name>Place order w/ one-click delivery</display-name>
   <from-action>#{pizzaBuilder.placeOrder}</from-action>
   <if>#{account.oneClickDelivery}</if>
    <to-view-id>/confirmation.xhtml</to-view-id>
 </navigation-case>
 <navigation-case>
    <description>
     Handle case where delivery information is required
   </description>
    <display-name>
     Place order w/o one-click delivery
   </display-name>
   <from-action>#{pizzaBuilder.placeOrder}</from-action>
   <if>#{not account.oneClickDelivery}</if>
    <to-view-id>/delivery.xhtml</to-view-id>
 </navigation-case>
</navigation-rule>
```

# 7.5 FlowHandler

Any JSF application can be modeled as a directed graph where the nodes are views and the edges are transitions between the views. Faces Flows introduces several other kinds of nodes to this directed graph, providing support for encapsulating related views and edges together. Applications can be created as composites of modules of functionality, with each module consisting of well defined entry and exit conditions, and the ability to share state among the nodes within each module. This feature is heavily influenced by the design of ADF Task Flows in Oracle's Fusion Middleware and also by Spring Web Flow and Apache MyFaces CODI. The normative specification for this feature proceeds from the Javadoc for the class javax.faces.flow.FlowHandler, and also from related requirements in Section 7.4 "NavigationHandler". This section provides a non-normative usage example and walkthrough of feature so that all the other parts of the specification that intersect with this feature can be discovered.

# 7.5.1 Non-normative example

Here is a simple example to introduce the feature. It does not touch on all aspects of the feature. The example has two flows, each of which calls the other, passing parameters. Any view outside of a flow may navigate to either of the flows, named flow-a and flow-b.



This diagram uses the following conventions.

- view nodes are boxes
- ? faces flow return nodes are circles
- <sup>?</sup> faces flow call nodes are boxes with the corners chopped off
- ? @FlowScoped beans are rectangles semi-circular short sides
- ? the start node is marked "start"
- ? inbound and outbound parameters are listed by name
- <sup>?</sup> arrows show valid traversals among the nodes.

These flows are identical, except for the names of their constituents, and each has the following properties.

- 7 Three view nodes, one of which is the implicit start node
- ? One faces flow return node, each of which returns the outcome "return1"
- ? One flow call node, which calls the other flow, with two outbound parameters, named to match up with the other flow
- 7 Two inbound parameters, named to match up with the other flow

The different kinds of nodes mentioned in the preceding discussion are defined in the javadoc for class javax.faces.flow.FlowHandler.

Consider this simple web app, called basic\_faces\_flow\_call.war, containing the above mentioned flows. The file layout for of the app is shown next. The example is shown using mayer war packaging

```
basic_faces_flow_call/
  pom.xml
  src/main/webapp/
                 index.xhtml
                 return1.xhtml
                 WEB-INF/beans.xml
                 flow-a/
                         flow-a.xhtml
                         next a.xhtml
                         next b.xhtml
                 flow-b/
                         flow-b-flow.xml
                         next a.xhtml
                         next b.xhtml
  src/main/java/com/sun/faces/basic faces flow call/
                                                 FlowA.java
                                                 Flow_a_Bean.java
                                                 Flow_b_Bean.java
```

To complete the example, the execution of the flows is examined. When the application containing these flows is deployed, the runtime discovers the flow definitions and adds them to the internal flow data structure. One flow is defined in flow-b-flow.xml. This is an XML file conforming to the Application Configuration Resources syntax described in Section 11.4 "Application Configuration Resources". The other flow is defined in flowA.java, a class with a method with the @flowDefinition annotation. When the flow discovery is complete, an application scoped, thread safe data structure containing the flow definitions is available from the javax.faces.flow.FlowHandler singleton. This data structure is navigable by the runtime via the javax.faces.flow.Flow API.

When the user agent visits http://localhost:8080/basic\_faces\_flow\_call/faces/index.xhtml, they see a page with two buttons, the actions of which are flow-a, and flow-b, respectively. Clicking either button causes entry to the corresponding flow. In this case, the user clicks the flow-a button. The @FlowScoped bean Flow\_a\_Bean is instantiated by the container and navigation proceeds immediately to the start node, in this case flow-a.xhtml. The user proceeds directly to click a button taking them to next\_a.xhtml, and then to next\_b.xhtml. On that page there is a button whose action is callB. Clicking this button activates the correspondingly named faces flow call node, which prepares the specified outbound parameters, de-activates Flow a Bean and calls flow-b.

Upon entry to flow-b, the @FlowScoped bean Flow\_b\_Bean is instantiated by the container, the outbound parameters from flow-a are matched up with corresponding inbound parameters on flow-b and navigation proceeds immediately to the start node, in this case flow-b.xhtml. The user proceeds directly to click a button taking them to next\_a.xhtml, and then to next\_b.xhtml. On that page there is a button whose action is taskFlowReturn1. Clicking this button causes Flow\_b\_Bean to be deactivated and navigation to the view named return1 to be performed.

#### 7.5.2 Non-normative Feature Overview

The normative requirements of the feature are stated in the context of the part of the specification impacted. This section gives the reader a non-normative overview of the feature that touches on all the parts of the specification that intersect with this feature.

Startup Time

At startup time, the runtime will discover flows available for this application. This behavior is normatively specified in Section 11.4.3 "Faces Flows" and in the XML schema for the application configuration resources.

Invoke Application Time

The default ActionListener may need to take special action when calling into a flow. This behavior is normatively specified in Section 7.1.1 "ActionListener Property".

The default NavigationHandler implementation must use the FlowHandler during its operation. This behavior is normatively specified in Section 7.4.2 "Default NavigationHandler Algorithm".

#### 7.6 ViewHandler

ViewHandler is the pluggability mechanism for allowing implementations of or applications using the JavaServer Faces specification to provide their own handling of the activities in the Render Response and Restore View phases of the request processing lifecycle. This allows for implementations to support different response generation technologies, as well as different state saving/restoring approaches.

A JSF implementation must provide a default implementation of the ViewHandler interface. See Section 7.1.8 "ViewHandler Property" for information on replacing this default implementation with another implementation.

#### 7.6.1 Overview

ViewHandler defines the public APIs described in the following paragraphs

```
public Locale calculateLocale(FacesContext context);
public String calculateRenderKitId(FacesContext context);
```

These methods are called from createView() to allow the new view to determine the Locale to be used for all subsequent requests, and to find out which renderKitId should be used for rendering the view.

```
public void initView(FacesContext) throws FacesException;
public String calculateCharacterEncoding(FacesContext context);
```

The initView() method must be called as the first method in the implementation of the Restore View Phase of the request processing lifecycle, immediately after checking for the existence of the FacesContext parameter. See the javadocs for this method for the specification..

```
public String deriveViewId(FacesContext context, String input);
```

The deriveViewId() method is an encapsulation of the viewId derivation algorithm in previous versions of the specification. This method looks at the argument input, and the current request and derives the viewId upon which the lifecycle will be run.

```
public UIViewRoot createView(FacesContext context, String viewId);
```

Create and return a new UIViewRoot instance, initialized with information from the specified FacesContext and view identifier parameters.

If the view being requested is a Facelet view, the <code>createView()</code> method must ensure that the <code>UIViewRoot</code> is fully populated with all the children defined in the VDL page before <code>createView()</code> returns.

```
public String getActionURL(FacesContext context, String viewId);
```

Returns a URL, suitable for encoding and rendering, that (if activated) will cause the JSF request processing lifecycle for the specified viewId to be executed

```
public String getBookmarkableURL(FacesContext context, String
viewId, Map<String,List<String>> parameters, boolean
includeViewParams);
```

Return a JSF action URL derived from the viewId argument that is suitable to be used as the target of a link in a JSF response. The URL, if activated, would cause the browser to issue an initial request to the specified viewId

```
public String getRedirectURL(FacesContext context, String viewId,
Map<String, List<String>> parameters, boolean includeViewParams);
```

Return a JSF action URL derived from the viewId argument that is suitable to be used by the NavigationHandler to issue a redirect request to the URL using an initial request.

```
public String getResourceURL(FacesContext context, String path);
```

Returns a URL, suitable for encoding and rendering, that (if activated) will retrieve the specified web application resource.

```
public void renderView(FacesContext context, UIViewRoot
  viewToRender) throws IOException, FacesException;
```

This method must be called during the *Render Response* phase of the request processing lifecycle. It must provide a valid ResponseWriter or ResponseStream instance, storing it in the FacesContext instance for the current request (see Section 6.1.8 "ResponseStream and ResponseWriter"), and then perform whatever actions are required to cause the view currently stored in the viewRoot of the FacesContext instance for the current request to be rendered to the corresponding writer or stream. It must also interact with the associated StateManager (see Section 7.8 "StateManager"), by calling the getSerializedView() and saveView() methods, to ensure that state information for current view is saved between requests.

```
public UIViewRoot restoreView(FacesContext context, String viewId)
throws IOException;
```

This method must be called from the Restore View phase of the request processing lifecycle. It must perform whatever actions are required to restore the view associated with the specified FacesContext and viewId.

It is the caller's responsibility to ensure that the returned UIViewRoot instance is stored in the FacesContext as the new viewRoot property. In addition, if restoreView() returns null (because there is no saved state for this view identifier), the caller must call createView(), and call renderResponse() on the FacesContext instance for this request.

```
public void writeState(FacesContext context) throws IOException;
```

Take any appropriate action to either immediately write out the current view's state information (by calling StateManager.writeState()), or noting where state information may later be written. This method must be called once per call to the encodeEnd() method of any renderer for a UIForm component, in order to provide the ViewHandler an opportunity to cause saved state to be included with each submitted form.

```
public ViewDeclarationLanguage getViewDeclarationLanguage();
```

See the javadocs for this method for the specification.

```
public Set<String> getProtectedViewsUnmodifiable();
public void addProtectedView(String urlPattern);
public boolean removeProtectedView(String urlPattern)
```

See the javadocs for these methods for the specification.

### 7.6.2 Default ViewHandler Implementation

The terms *view identifier* and <code>viewId</code> are used interchangeably below and mean the context relative path to the web application resource that produces the view, such as a JSP page or a Facelets page. In the JSP case, this is a context relative path to the jsp page representing the view, such as <code>/foo.jsp</code>. In the Facelets case, this is a context relative path to the XHTML page representing the view, such as <code>/foo.xhtml</code>.

JSF implementations must provide a default <code>ViewHandler</code> implementation, along with a default <code>ViewDeclarationLanguageFactory</code> implementation that vends <code>ViewDeclarationLanguage</code> implementations designed to support the rendering of JSP pages containing JSF components and Facelets pages containing JSF components. The default <code>ViewHandler</code> is specified in this section and the default <code>ViewDeclarationLanguage</code> implementations are specified in the following section.

### 7.6.2.1 ViewHandler Methods that Derive Information From the Incoming Request

[P1-start ViewHandler.deriveViewId() requirements] The deriveViewId() method must fulfill the following responsibilities:

- ? If the argument input is null, return null.
- If prefix mapping (such as "/faces/\*") is used for FacesServlet, normalize the viewId according to the following algorithm, or its semantic equivalent, and return it.
  - Remove any number of occurrences of the prefix mapping from the viewId. For example, if the incoming value was /faces/faces/view.xhtml the result would be simply view.xhtml.
- If suffix mapping (such as "\*.faces") is used for FacesServlet, the viewId is set using following algorithm.

  Let requestViewId be the value of argument input.

Consult the javadocs for <code>ViewHandler.FACELETS\_VIEW\_MAPPINGS\_PARAM\_NAME</code> and perform the steps necessary to obtain a value for that param (or its alias as in the javadocs). Let this be <code>faceletsViewMappings</code>.

Obtain the value of the context initialization parameter named by the symbolic constant <code>ViewHandler.DEFAULT\_SUFFIX\_PARAM\_NAME</code> (if no such context initialization parameter is present, use the value of the symbolic constant <code>ViewHandler.DEFAULT\_SUFFIX</code>). Let this be <code>jspDefaultSuffixes</code>. For each entry in the list from <code>jspDefaultSuffixes</code>, replace the suffix of <code>requestViewId</code> with the current entry from <code>jspDefaultSuffixes</code>. For discussion, call this <code>candidateViewId</code>. For each entry in <code>faceletsViewMappings</code>, If the current entry is a prefix mapping entry, skip it and continue to the next entry. If <code>candidateViewId</code> is exactly equal to the current entry, consider the algorithm complete with the result being <code>candidateViewId</code>. If the current entry is a wild-card extension mapping,

apply it non-destructively to *candidateViewId* and look for a physical resource with that name. If present, consider the algorithm complete with the result being the name of the physical resource. Otherwise look for a physical resource with the name *candidateViewId*. If such a resource exists, consider the algorithm complete with the result being *candidateViewId*. If there are no entries in *faceletsViewMappings*, look for a physical resource with the name *candidateViewId*. If such a resource exists, *candidateViewId* is the correct viewId.

Otherwise, obtain the value of the context initialization parameter named by the symbolic constant <code>ViewHandler.FACELETS\_SUFFIX\_PARAM\_NAME</code>. (if no such context initialization parameter is present, use the value of the symbolic constant <code>ViewHandler.DEFAULT\_FACELETS\_SUFFIX</code>). Let this be <code>faceletsDefaultSuffix</code>. Replace the suffix of <code>requestViewId</code> with <code>faceletsDefaultSuffix</code>. For discussion, call this <code>candidateViewId</code>. If a physical resource exists with that name, <code>candidateViewId</code> is the correct <code>viewId</code>.

Otherwise, if a physical resource exists with the name requestViewId let that value be viewId.

Otherwise return null.

- 7 If an exact mapping (such as /foo) is used for FacesServlet, the viewId is set using following algorithm.
  - Let requestViewId be the value of the argument input.
  - Obtain the value of the context initialization parameter named by the symbolic constant ViewHandler.FACELETS\_SUFFIX\_PARAM\_NAME. (if no such context initialization parameter is present, use the value of the symbolic constant ViewHandler.DEFAULT\_FACELETS\_SUFFIX). Let this be faceletsDefaultSuffix.
  - Obtain the value of the context initialization parameter named by the symbolic constant ViewHandler.DEFAULT\_SUFFIX\_PARAM\_NAME (if no such context initialization parameter is present, use the value of the symbolic constant ViewHandler.DEFAULT SUFFIX). Let this be *defaultSuffixes*.
  - Add faceletsDefaultSuffix to defaultSuffixes.
  - For each entry in the list from *defaultSuffixes*, add that current entry to the end of *requestViewId*. For discussion, call this *candidateViewId*. Look for a physical resource with the name *candidateViewId*. If such a resource exists, consider the algorithm complete with the result being *candidateViewId*.
  - Otherwise, if a physical resource exists with the name requestViewId let that value be viewId. Otherwise return null.
- ? [P1-end]

The getViewDeclarationLanguage () must fulfill the following responsibilites.

<sup>2</sup> See the javadocs for the normative specification for this method.

[P1-start ViewHandler.deriveLogicalViewId() requirements] The deriveLogicalViewId() method is identical to deriveViewId() except that it does not check for the existence of the resource. [P1-end]

[P1-start ViewHandler.calculateCharacterEncoding() requirements] The calculateCharacterEncoding() method must fulfill the following responsibilities:

- Figure 2 Examine the Content-Type request header. If it has a charset parameter extract it and return it.
- If not, test for the existence of a session by calling getSession(false) on the ExternalContext for this FacesContext. If the session is non-null, look in the Map returned by the getSessionMap() method of the ExternalContext for a value under the key given by the value of the symbolic constant javax.faces.application.ViewHandler.CHARACTER\_ENCODING\_KEY. If a value is found, convert it to a String and return it. [P1-end]

[P1-start calculateLocale() requirements] The calculateLocale() method must fulfill the following responsibilities:

- Attempt to match one of the locales returned by the getLocales() method of the ExternalContext instance for this request, against the supported locales for this application as defined in the application configuration resources. Matching is performed by the algorithm described in Section JSTL.8.3.2 of the JSTL Specification. If a match is found, return the corresponding Locale object.
- Otherwise, if the application has specified a default locale in the application configuration resources, return the corresponding Locale object.
- ? Otherwise, return the value returned by calling Locale.getDefault().[P1-end]

[P1-start calculateRenderKitId() requirements] The calculateRenderKitId() method must fulfill the following responsibilities:

- Return the value of the request parameter named by the symbolic constant ResponseStateManager.RENDER KIT ID PARAM if it is not null.
- 7 Otherwise, return the value returned by Application.getDefaultRenderKitId() if it is not null.
- Otherwise, return the value specified by the symbolic constant RenderKitFactory.HTML BASIC RENDER KIT.

#### 7.6.2.2 ViewHandler Methods that are Called to Fill a Specific Role in the Lifecycle

[P1-start createView() requirements] The createView() method must obtain a reference to the ViewDeclarationLanguage for this viewId and call its ViewDeclarationLanguage.createView() method, returning the result and not swallowing any exceptions thrown by that method.[P1-end]

[P1-start initView() requirements] The initView() method must fulfill the following responsibilities:

? See the javadocs for this method for the specification.[P1-end]

[P1-start renderView() requirements] The renderView() method must obtain a reference to the ViewDeclarationLanguage for the viewId of the argument viewToRender and call its ViewDeclarationLanguage.restoreView() method, returning the result and not swallowing any exceptions thrown by that method.[P1-end]

[P1-start restoreView() requirements] The restoreView() method must obtain a reference to the ViewDeclarationLanguage for the viewId of the argument viewToRender and call its ViewDeclarationLanguage.restoreView() method, returning the result and not swallowing any exceptions thrown by that method.[P1-end]

The writeState() method must fulfill the following responsibilities:

Obtain the saved state stored in a thread-safe manner during the invocation of renderView() and pass it to the writeState() method of the StateManager for this application. [N/T-end]

#### 7.6.2.3 ViewHandler Methods Relating to Navigation

[P1-start getActionURL() requirements] The getActionURL() method must fulfill the following responsibilities:

- 7 If the specified viewId does not start with a "/", throw IllegalArgumentException.
- If exact mapping (such as /foo) is used for FacesServlet, the following algorithm must be followed to derive the result.
  - Retrieve the collection of existing mappings of the FacesServlet, e.g. using ServletRegistration#getMappings(). Let this be facesServletMappings. If the argument viewId has an extension, then obtain the value of the context initialization parameter named by the symbolic constant ViewHandler.FACELETS\_SUFFIX\_PARAM\_NAME. (if no such context initialization parameter is present, use the value of the symbolic constant ViewHandler.DEFAULT\_FACELETS\_SUFFIX). Let this be faceletsDefaultSuffix.
  - Obtain the value of the context initialization parameter named by the symbolic constant ViewHandler.DEFAULT\_SUFFIX\_PARAM\_NAME (if no such context initialization parameter is present, use the value of the symbolic constant ViewHandler.DEFAULT\_SUFFIX). Let this be defaultSuffixes.
  - Add faceletsDefaultSuffix to defaultSuffixes.
  - For each entry in the list from *defaultSuffixes*, if the extension of the argument viewId is equal to this entry, remove the extension from viewId. For discussion, call this *candidateViewId*.
  - Look if the candidateViewId is present in facesServletMappings. If so,the result is contextPath + candidateViewId.
  - If the argument viewId has no extension, then look if the viewId is present in facesServletMappings. If so, the result is contextPath + viewId.
  - If no result has been obtained, pick any prefix mapping or extension mapping from *facesServletMappings*. If no such mapping is found, throw an IllegalStateException.

- If such mapping is found remove the "\*" character from that mapping, take that as the new mapping and continue with evaluating this mapping as specified below for "if prefix mapping [...] is used" and for "if suffix mapping [...] is used
- If prefix mapping (such as "/faces/\*") is used for FacesServlet, prepend the context path of the current application, and the specified prefix, to the specified viewId and return the completed value. For example "/cardemo/faces/chooseLocale.jsp".
- If suffix mapping (such as "\*.faces") is used for FacesServlet, the following algorithm must be followed to derive the result.

If the argument viewId has no extension, the result is contextPath + viewId + mapping, where contextPath is the context path of the current application, viewId is the argument viewId and mapping is the value of the mapping (such as "\*.faces").

If the argument viewId has an extension, and this extension is not mapping, the result is contextPath + viewId.substring(0, period) + mapping.

If the argument viewId has an extension, and this extension is mapping, the result is contextPath + viewId. For example "/cardemo/chooseLocale.faces"

If the current view is one of the views to which view protection must be applied, the returned URL must contain the parameter with a name equal to the value of the constant defined by

ResponseStateManager.NON\_POSTBACK\_VIEW\_TOKEN\_PARAM. The value of this parameter must be the return value from a call to

ResponseStateManager.getCryptographicallyStrongTokenFromSession(). This parameter is inspected during the restore view phase (see Section 2.2.1 "Restore View").

#### [P1-end]

[P1-start getBookmarkableURL() requirements] The getBookmarkableURL() method must fulfill the following responsibilities:

- If argument includeViewParams is true, obtain the view paramaters corresponding to the argument viewId and append them to the Map given in argument parameters. Let the resultant Map be called *paramsToEncode*.
  - If the viewId of the current FacesContext is not equal to the argument viewId, get the ViewDeclarationLanguage for the argument viewId, obtain its ViewMetadata, call createMetadataView() on it, then call ViewMetadata.getViewParameters() passing the return from createMetadataView(). Let the result of this method be toViewParams.
  - If the viewId of the current FacesContext is equal to the argument viewId, call ViewMetadata.getViewParameters() passing the current UIViewRoot. Let the result of this method be toViewParams.
  - If to ViewParams is empty, take no further action to add view parameters to this URL. Iterate over each UIViewParameter element in to ViewParams and take the following actions on each element.
  - If the Map given by parameters has a key equal to the name property of the current element, take no action on the current element and continue iterating.
  - If the current UIViewParameter has a ValueExpression under the key "value" (without the quotes), let value be the result of calling getStringValueFromModel() on the current UIViewParameter.
  - Otherwise, if the current viewId is the same as the argument viewId, let *value* be the result of calling getStringValue() on the current UIViewParameter.
  - Otherwise, if the current viewId is different from the argument viewId, locate the UIViewParameter instance in the current view whose name is equivalent to the current element and let *value* be the result of calling getStringValue() on the located UIViewParameter.
  - If the above steps yielded a non-null *value*, find the List<String> value in the parameters map under the key given by the name property of the current UIViewParameter element. If such a List exists, add *value* to it. Otherwise create a List<String>, add *value* to it, and add it to the parameters map under the appropriate key.

- If argument includeViewParams is false, take no action to add additional entries to paramaters. Let paramsToEncode be parameters.
- ? Call getActionURL() on the argument viewId. Let the result be actionEncodedViewId.
- <sup>2</sup> Call encodeBookmarkableURL() on the current ExternalContext, passing actionEncodedViewId as the first argument and paramsToEncode as the second. Let the result be bookmarkEncodedURL.
- Pass bookmarkEncodedURL to ExternalContext.encodeActionURL() and return the result.[P1-end]

[P1-start getRedirectURL() requirements] The getRedirectURL() method must fulfill the following responsibilities:

- 7 Take exactly the same action as in getBookmarkableURL() up to and including the call to getActionURL(). Thereafter take the following actions.
- ? Call encodeRedirectURL() on the current ExternalContext, passing actionEncodedViewId as the first argument and paramsToEncode as the second. Let the result be redirectEncodedURL.
- Pass redirectEncodedURL to ExternalContext.encodeActionURL() and return the result.[P1-end]

[P1-start getResourceURL() requirements] The getResourceURL() method must fulfill the following responsibilities:

- If the specified path starts with a "/", prefix it with the context path for the current web application, and return the result.
- ? Otherwise, return the specified path value unchanged.[P1-end]

#### 7.6.2.4 ViewHandler Methods that relate to View Protection

- ? [P1-start addProtectedView() requirements] See the javadocs for addProtectedView() for the normative specification. [P1-end]
- ? [P1-start removeProtectedView() requirements] See the javadocs for removeProtectedView() for the normative specification. [P1-end]
- ? [P1-start getProtectedViewsUnmodifiable() requirements] See the javadocs for getProtectedViewsUnmodifiable() for the normative specification. [P1-end]

See the *View Protection* section within Section 2.2.1 "Restore View" Section 2.2.1 "Restore View" for the normative specification of this feature.

# 7.7 ViewDeclarationLanguage

To support the introduction of Facelets into the core specification, whilst preserving backwards compatibility with existing JSP applications, the concept of the *View Declaration Language* was formally introduced in version 2 of the specification. A View Declaration Language (VDL) is a syntax used to declare user interfaces comprised of instances of JSF UIComponents. Under this definition, both JSP and Facelets are examples of an implementation of a VDL. Any of the responsibilities of the ViewHandler that specifically deal with the VDL sub-system are now the domain of the VDL implementation. These responsibilities are defined on the ViewDeclarationLanguage class.

## 7.7.1 ViewDeclarationLanguageFactory

ViewDeclarationLanguageFactory is a factory object that creates (if needed) and returns a new ViewDeclarationLanguage instance based on the VDL found in a specific view.

The factory mechanism specified in Section 11.2.6.1 "FactoryFinder" and the decoration mechanism specified in Section 11.4.7 "Delegating Implementation Support" are used to allow decoration or replacement of the ViewDeclarationLanguageFactory.

 $\verb"public ViewDeclarationLanguage getViewDeclarationLanguage (String viewId)"$ 

Return the <code>ViewDeclarationLanguage</code> instance suitable for handling the VDL contained in the page referenced by the argument viewId. [P1-start\_required\_ViewDeclarationLanguageImpls] The default implementation must return a valid <code>ViewDeclarationLanguage</code> instance for views written in either JSP or Facelets. [P1-end\_required\_ViewDeclarationLanguageImpls] Whether the instance returned is the same for a JSP or a Facelet view is an implementation detail.

### 7.7.2 Default ViewDeclarationLanguage Implementation

For each of the methods on ViewDeclarationLanguage, the required behavior is broken into three segments:

- ? Behavior required of all compliant implementations
- <sup>?</sup> Behavior required of the implementation that handles Facelet views
- <sup>?</sup> Behavior required of the implementation that handles JSP views

Any implementation strategy is valid as long as these requirements are met.

#### 7.7.2.1 ViewDeclarationLanguage.createView()

public UIViewRoot createView(FacesContext context, String viewId)

[P1-start createView() requirements] The createView() method must fulfill the following responsibilities.

All implementations must:

- If there is an existing UIViewRoot available on the FacesContext, this method must copy its locale and renderKitId to this new view root. If not, this method must call calculateLocale() and calculateRenderKitId(), and store the results as the values of the locale and renderKitId, properties, respectively, of the newly created UIViewRoot.
- If no viewId could be identified, or the viewId is exactly equal to the servlet mapping, send the response error code SC NOT FOUND with a suitable message to the client.
- create a new UIViewRoot object instance using
  Application.createComponent(UIViewRoot.COMPONENT\_TYPE).
- Pass the argument viewId to the setViewId() method on the new UIViewRoot instance.
- The new UIViewRoot instance must be passed to FacesContext.setViewRoot(). This enables the broadest possible range of implementations for how tree creation is actually implemented.

The JSP and implementation is not required to take any additional action.

The Facelet implementation must call calculateResourceLibraryContracts(), passing the argument viewId, and unconditionally set the result as the resourceLibraryContracts property on the FacesContext. The implementation must obtain the ViewDeclarationLanguage reference on which to invoke calculateResourceLibraryContracts() from the ViewHandler. This ensures the methods can be correctly decorated.

All implementations must:

? Return the newly created UIViewRoot.

[P1-end]

#### 7.7.2.2 ViewDeclarationLanguage.calculateResourceLibraryContracts()

```
public List<String>
calculateResourceLibraryContracts(FacesContext context, viewId)
```

The JSP implementation must return null.

The Facelet implementation must examine the resource library contracts data structure, which was populated as specified in Section 11.4.2.1 "Resource Library Contracts", and find the <contract-mapping> element that matches the argument viewId. When processing the nested <url-pattern> matches must be made using the following rules in this order.

- 1. An exact match.
- 2. The longest match
- 3. The value \* matches all incoming viewIds

The value returned from this method is the list whose contents are taken from the contracts attribute of the matching <contract-mapping> element.

#### 7.7.2.3 ViewDeclarationLanguage.buildView()

```
public void buildView(FacesContext context, UIComponent root)
```

[P1-start buildView() requirements] The buildView() method must fulfill the following responsibilities.

All implementations must:

- The implementation must guarantee that the page is executed in such a way that the UIComponent tree described in the VDL page is completely built and populated, rooted at the new UIViewRoot instance created previously.
- The runtime must guarantee that the view must be fully populated before the afterPhase() method of any PhaseListeners attached to the application or to the UIViewRoot (via UIViewRoot.setAfterPhaseListener() or UIViewRoot.addPhaseListener()) are called.

The Facelets implementation must guarantee the markup comprising the view is executed with the UIComponent instances in the view being encountered in the same depth-first order as in other lifecycle methods defined on UIComponent, and added to the view (but not rendered at this time), during the traversal.

[P1-end]

### 7.7.2.4 ViewDeclarationLanguage.getComponentMetadata()

```
public BeanInfo getComponentMetadata(FacesContext context,
Resource componentResource)
```

[P1-start getComponentMetaData() requirements] The getComponentMetadata() method must fulfill the following responsibilities:

All implementations must:

Return a reference to the component metadata for the composite component represented by the argument componentResource, or null if the metadata cannot be found. The implementation may share and pool what it ends up returning from this method to improve performance.

The Facelets implementation must

<sup>7</sup> Support argument componentResource being a Facelet markup file that is to be interpreted as a composite component as specified in Section 3.6.2.1 "Composite Component Metadata".

The JSP implementation is not required to support argument componentResource being a JSP markup file. In this case, null must be returned from this method.[P1-end]

#### 7.7.2.5 ViewDeclarationLanguage.getViewMetadata() and getViewParameters()

```
\verb"public ViewMetadata" (FacesContext context, String viewId)
```

[P1-start getViewtMetaData() requirements] The getViewMetadata() method must fulfill the following responsibilities:

All implementations must:

Return a reference to the view metadata for the view represented by the argument viewId, or null if the metadata cannot be found. The implementation may share and pool what it ends up returning from this method to improve performance.

The Facelets implementation must support argument viewId being a Facelet markup file from which the view metadata should be extracted.

The JSP implementation is not required to support argument viewId being a JSP markup file. In this case, null must be returned from this method.[P1-end]

#### ViewMetadata Contract

```
public UIViewRoot createMetadataView()
```

The content of the metadata is provided by the page author as a special <f:facet/> of the UIViewRoot. The name of this facet is given by the value of the symbolic constant UIViewRoot.METADATA\_FACET\_NAME. The UIViewRoot return from this method must have that facet, and its children as its only children. This facet may contain <f:viewParameter> or <f:viewAction> children. Each such element is the metadata will cause a UIViewParameter or UIViewAction (respectively) to be added to the view. Because UIViewParameter extends UIInput it is valid to attach any of the kinds of attached objects to an <f:viewParameter> that are valid for any element that represents any other kind of UIInput in the view. Because UIViewAction> that are valid for any element that represents any other kind of ActionSource2 in the view.

```
public Collection<UIViewParameter> getViewParameters(UIViewRoot)
```

Convenience method that uses the view metadata specification above to obtain the List<UIViewParameter> for the argument viewId.

#### 7.7.2.6 ViewDeclarationLanguage.getScriptComponentResource()

public Resource getScriptComponentResource(FacesContext context, Resource componentResource)

[P1-start getScriptComponentResource() requirements] The getScriptComponentResource() method must fulfill the following responsibilities:

The Facelets implementation must:

Take implementation specific action to discover a Resource given the argument componentResource. The returned Resource if non-null, must point to a script file that can be turned into something that extends UIComponent and implements NamingContainer.

The JSP implementation is not required to support this method. In this case, null must be returned from this method.[P1-end]

#### 7.7.2.7 ViewDeclarationLanguage.renderView()

public void renderView(FacesContext context, String viewId)

[P1-start renderView() requirements] The renderView() method must fulfill the following responsibilities:

All implementations must:

Return immediately if calling isRendered() on the argument UIViewRoot returns false.

The JSP implementation must:

- If the current request is a ServletRequest, call the set () method of the javax.servlet.jsp.jstl.core.Config class, passing the current ServletRequest, the symbolic constant Config.FMT\_LOCALE, and the locale property of the specified UIViewRoot. This configures JSTL with the application's preferred locale for rendering this response.
- Update the JSTL locale attribute in request scope so that JSTL picks up the new locale from the UIViewRoot. This attribute must be updated before the JSTL setBundle tag is called because that is when the new LocalizationContext object is created based on the locale.
- Create a wrapper around the current response from the ExternalContext and set it as the new response in the ExternalContext. Otherwise, omit this step. This wrapper must buffer all content written to the response so that it is ready for output at a later point. This is necessary to allow any content appearing after the <f:view> tag to appear in the proper position in the page.
- Execute the JSP page to build the view by treating the viewId as a context-relative path (starting with a slash character), by passing it to the dispatch() method of the ExternalContext associated with this request. Otherwise, continue to the next step. This causes control to pass to the JSP container, and then to UIComponentClassicTagBase. Please consult the javadocs for that class for the specification of how to handle building the view by executing the JSP page.
- Store the wrapped response in a thread-safe manner for use below. Otherwise, omit this step. The default implementation uses the request scope for this purpose.
- Restore the original response into the ExternalContext.
- If the FacesContext has a non-null ResponseWriter create a new writer using its cloneWithWriter() method, passing the response's Writer as the argument. Otherwise, use the current RenderKit to create a new ResponseWriter.
- Set the new ResponseWriter into the FacesContext, saving the old one aside.

All implementations must:

- Call saveView() on the StateManager for this application, saving the result in a thread-safe manner for use in the writeState() method of ViewHandler.
- ? Call startDocument() on the ResponseWriter.

The Facelets implementation must:

? Call encodeAll() on the UIViewRoot.

The JSP implementation must:

Output any content in the wrapped response from above to the response, removing the wrapped response from the thread-safe storage.

All implementations must:

? Call endDocument() on the ResponseWriter.

The JSP implementation must:

If the old ResponseWriter was not null, place the old ResponseWriter back into the FacesContext.

The Facelets implementation must

<sup>?</sup> Close the writer used to write the response.[P1-end]

#### 7.7.2.8 ViewDeclarationLanguage.restoreView()

public UIViewRoot restoreView(FacesContext context, String viewId)

[P1-start restoreView() requirements] The restoreView() method must fulfill the following responsibilities:

The JSP implementation must:

- ? If no viewId could be identified, return null.
- <sup>?</sup> Call the restoreView() method of the associated StateManager, passing the FacesContext instance for the current request and the calculated viewId, and return the returned UIViewRoot, which may be null.

The Facelets implementation must:

- Call ResponseStateManager.isStateless(). If the result is false, proceed as specified in the JSP implementation. Otherwise, take the following steps and return.
- Obtain a reference to the ViewDeclarationLanguage from the ViewDeclarationLanguageFactory. This is necessary to allow for proper decoration. It is not acceptable to simply use the java language this keyword.
- Call createView() on the ViewDeclarationLanguage instance, passing the context and viewId arguments. Let viewRoot be the result.
- call FacesContext.setViewRoot(viewRoot).
- Call buildView() on the ViewDeclarationLanguage, passing the context and viewRoot.
- Return the viewRoot.

[P1-end]

# 7.8 StateManager

StateManager directs the process of saving and restoring the view between requests. The StateManager instance for an application is retrieved from the Application instance, and therefore cannot know any details of the markup language created by the RenderKit being used to render a view. Therefore, the StateManager utilizes a helper

object (see Section 8.4 "ResponseStateManager"), that is provided by the RenderKit implementation, and is therefore aware of the markup language details. The JSF implementation must provide a default StateManager implementation that supports the behavior described below.

#### 7.8.1 Overview

Conceptually, the state of a view can be divided into two pieces:

- ? Tree Structure. This includes component parent-child relationships, including facets.
- ? Component State. This includes:
  - <sup>2</sup> Component attributes and properties, and
  - Validators, Converters, FacesListeners, and other objects attached to a component. The manner in which these *attached objects* are saved is up to the component implementation. For attached objects that may have state, the StateHolder interface (see Section 3.2.4 "StateHolder") is provided to allow these objects to preserve their own attributes and properties. If an attached object does not implement StateHolder, but does implement Serializable, it is saved using standard serialization. Attached objects that do not implement either StateHolder or Serializable must have a public, zero-arg constructor, and will be restored only to their initial, default object state<sup>6</sup>.

It is beneficial to think of this separation between tree structure and tree state to allow the possibility that implementations can use a different mechanism for persisting the structure than is used to persist the state. For example, in a system where the tree structure is stored statically, as an XML file, for example, the system could keep a DOM representation of the trees representing the webapp UI in memory, to be used by all requests to the application.

#### 7.8.1.1 Stateless Views

Version 2.2 of the specification adds support for stateless views. In such a view, the UIComponent state for the components is not saved. This feature must be used with full awareness of the statefulness requirements of the components in the view. If a component requires state to operate correctly, it must not be used in a stateless view. Furthermore, it is not required that @ViewScoped managed beans work at all with stateless views. This feature only works with Facelet based views, not JSP based views.

To mark a view as stateless, the existing transient property from UIComponent is exposed to the view author by means of the transient attribute on the <f:view> tag from the Faces Core tag library. The following spec sections contain more normative requirements for stateless views.

- ? The vdldocs for the Facelet variant of the <f:view> tag.
- ? The javadocs for ResponseStateManager.writeState(FacesContext, Object)
- ? The javadocs for ResponseStateManager.isStateless (FacesContext)
- ? Section 7.7.2.8 "ViewDeclarationLanguage.restoreView()"
- ? The javadocs for javax.faces.view.ViewScoped
- ? The javadocs for javax.faces.bean.ViewScoped

### 7.8.2 State Saving Alternatives and Implications

JSF implementations support two primary mechanisms for saving state, based on the value of the <code>javax.faces.STATE\_SAVING\_METHOD</code> initialization parameter (see Section 11.1.3 "Application Configuration Parameters"). The possible values for this parameter give a general indication of the approach to be used, while allowing JSF implementations to innovate on the technical details:

<sup>6.</sup> The implementation classes for attached object must include a public zero-arguments constructor.

- client -- Cause the saved state to be included in the rendered markup that is sent to the client (such as in a hidden input field for HTML). The state information must be included in the subsequent request, making it possible for JSF to restore the view without having saved information on the server side. It is advisable that this information be encrypted and tamper evident, since it is being sent down to the client, where it may persist for some time. The default implementation Serializes the view in client mode.
- server -- Cause the saved state to be stored on the server in between requests. Implementations that wish to enable their saved state to fail over to a different container instance must keep this in mind when implementing their server side state saving strategy. Serializing the view in server mode is optional but must be possible by setting the context-param javax.faces.SERIALIZE\_SERVER\_STATE to true. In the server mode, this serialized view is stored in the session and a unique key to retrieve the view is sent down to the client. By storing the serialized view in the session, failover may happen using the usual mechanisms provided by the container.

Serializable in the preceding text means the values of all component attributes and properties (as well as the saved state of attached objects) must implement java.io.Serializable such that if the aggregate saved state were written to an ObjectOutputStream, a NotSerializableException would not be thrown.

### 7.8.3 State Saving Methods.

```
public Object saveView(FacesContext context);
```

[P1-start saveView() requirements] This method causes the tree structure and component state of the view contained in the argument FacesContext to be collected, stored, and returned in a java.lang.Object instance that must implement java.io.Serializable. If null is returned from this method, there is no state to save.[P1-end]

The returned object must represent the entire state of the view, such that a request processing lifecycle can be run against it on postback. Special care must be taken to guarantee that objects attached to component instances, such as listeners, converters, and validators, are also saved. The StateHolder interface is provided for this reason.

This method must also enforce the rule that component ids within a NamingContainer must be unique

```
public void writeState(FacesContext context, Object state) throws
IOException;
```

Save the state represented in the specified Object instance, in an implementation dependent manner.

### 7.8.4 State Restoring Methods

```
public UIViewRoot restoreView(FacesContext context, String
    viewId);
```

Restore the tree structure and the component state of the view for this viewId to be restored, in an implementation dependent manner. If there is no saved state information available for this viewId, this method returns null.

The default implementation of this method calls through to restoreTreeStructure() and, if necessary restoreComponentState().

#### 7.8.5 Convenience Methods

```
public boolean isSavingStateInClient(FacesContext context);
```

[P1-start isSavingStateInClient() requirements] Return true if and only if the value of the ServletContext init parameter named by the value of the constant StateManager.STATE\_SAVING\_METHOD\_PARAM\_NAME is equal to the value of the constant STATE\_SAVING\_METHOD\_CLIENT. Return false otherwise. [P1-end]

```
public String getViewState(FacesContext context);
```

Return the current view state as a String. [P1-start-getViewState] This method must call ResposeStateManger.getViewState.[P1-end] Refer to Section 8.4 "ResponseStateManager" for more details.

### 7.9 ResourceHandler

The normative specification for this class is in the javadoc for javax.faces.application.ResourceHandler. See also Section 2.6 "Resource Handling".

```
public ResourceHandler getResourceHandler();
public void setResourceHandler(ResourceHandler impl);
```

# 7.10 Deprecated APIs

### 7.10.1 PropertyResolver Property

```
public PropertyResolver getPropertyResolver();
[deprecated]

public void setPropertyResolver(PropertyResolver resolver);
[deprecated]
```

[N/T-start getPropertyResolver() requirements] getPropertyResolver() must return a PropertyResolver instance that wraps the ELResolver instance that Faces provides to the unified EL. [N/T-end] The PropertyResolver instance will be utilized to evaluate each . or [] operator when processing value expressions. This method has been deprecated for getELResolver() (see Section 7.1.6 "ELResolver Property").

setPropertyResolver() replaces the PropertyResolver instance that will be utilized to evaluate each . or [] operator when processing a value binding expression. A default implementation must be provided, which operates as described in Section 5.8.2 "PropertyResolver and the Default PropertyResolver". This method has been deprecated. See the Javadocs for setPropertyResolver().

## 7.10.2 VariableResolver Property

```
public VariableResolver getVariableResolver();
[deprecated]

public void setVariableResolver(VariableResolver resolver);
[deprecated]
```

[N/T-start getVariableResolver() requirements] getVariableResolver() must return the VariableResolver that wraps the ELResolver instance that Faces provides to the unified EL. The VariableResolver instance will be utilized to convert the first name in a value expression into a corresponding object. The implementation must pass null as the base argument for any methods invoked on the underlying ELResolver. This method has been **deprecated** for getELResolver(). [N/T-end]

setVariableResolver replaces the VariableResolver instance that will be utilized to resolve method and value bindings. A default implementation must be provided, which operates as described in *Section 5.8.1 "VariableResolver and the Default VariableResolver"*. The method has been **deprecated**. See the Javadocs for setVariableResolver().

# 7.10.3 Acquiring ValueBinding Instances

```
public ValueBinding createValueBinding(String ref);
[deprecated]
```

Create and return a ValueBinding that can be used to evaluate the specified value binding expression. Call through to createValueExpression, passing the argument ref, Object.class for the expectedType, and null for the fnMapper. To avoid nondeterministic behavior, it is recommended that applications (or frameworks) wishing to plug in their own resolver implementations do so before createValueBinding() is called for the first time. This method has been **deprecated** for createValueExpression() (Section 7.1.11 "Programmatically Evaluating Expressions"

# 7.10.4 Acquiring MethodBinding Instances

```
public MethodBinding createMethodBinding(String ref, Class
params[]);
[deprecated]
```

Create and return a MethodBinding that can be used to evaluate the specified method binding expression, and invoke the specified method. The implementation must call through to createMethodExpression, passing the given arguments, and wrap the result in a MethodBinding implementation, returning it. The method that is invoked must have parameter signatures that are compatible with the classes in the params parameter (which may be null or a zero-length array if the method to be called takes no parameters). The actual parameters to be passed when the method is executed are specified on the invoke () call of the returned MethodBinding instance.

To avoid nondeterministic behavior, it is recommended that applications (or frameworks) wishing to plug in their own resolver implementations do so before calling createMethodBinding() for the first time. This method has been deprecated.

<sup>7.</sup> The actual Method selected for execution must be selected as if by calling Class.getMethod() and passing the method name and the parameters signature specified in the createMethodBinding() call.

## 7.10.5 Object Factories

```
public UIComponent createComponent(ValueBinding componentBinding,
FacesContext context, String componentType);
[deprecated]
```

Special version of the factory for UIComponent instances that is used when evaluating component binding expression properties. The implementation of this method must wrap the argument componentBinding in an implementation of ValueExpression and call through to createComponent(javax.el.ValueExpression, javax.faces.FacesContext, java.lang.String). This method has been deprecated for createComponent() using ValueExpression (see Section 7.1.12 "Object Factories")

## 7.10.6 StateManager

This method causes the tree structure and component state of the view contained in the argument FacesContext to be collected, stored, and returned in a StateManager.SerializedView instance. If null is returned from this method, there is no state to save.

This method must also enforce the rule that component ids within a NamingContainer must be unique

```
public void writeState(FacesContext context,
StateManager.SerializedView state) throws IOException;
[deprecated]
```

Save the state represented in the specified SerializedView instance, in an implementation dependent manner.

```
protected Object getTreeStructureToSave(FacesContext context);
[deprecated]
```

This method must create a Serializable object that represents the tree structure of the component tree for this view. Tree structure is comprised of parent-child relationships, including facets. The id of each component and facet must also be saved to allow the naming containers in the tree to be correctly restored when this view is restored.

```
protected Object getComponentStateToSave(FacesContext context);
[deprecated]
```

This method must create a Serializable object representing the component state (attributes, properties, and attached objects) of the component tree for this view. Attached objects that wish to save and restore their own state must implement StateHolder.

# 7.10.7 ResponseStateManager

This method causes the tree structure and component state of the view contained in the argument FacesContext to be collected, stored, and returned in a StateManager.SerializedView instance. If null is returned from this method, there is no state to save.

This method must also enforce the rule that component ids within a NamingContainer must be unique

```
public void writeState(FacesContext context,
StateManager.SerializedView state) throws IOException;
[deprecated]
```

Save the state represented in the specified SerializedView instance, in an implementation dependent manner.

```
protected Object getTreeStructureToRestore(FacesContext context,
String viewId);
[deprecated]
```

The implementation must inspect the current request and return the tree structure Object passed to it on a previous invocation of writeState()..

```
protected Object getComponentStateToRestore(FacesContext context,
String viewId);
[deprecated]
```

The implementation must inspect the current request and return the component state Object passed to it on a previous invocation of writeState().

# Rendering Model

JavaServer Faces supports two programming models for decoding component values from incoming requests, and encoding component values into outgoing responses - the *direct implementation* and *delegated implementation* models. When the *direct implementation* model is utilized, components must decode and encode themselves. When the *delegated implementation* programming model is utilized, these operations are delegated to a Renderer instance associated (via the rendererType property) with the component. This allows applications to deal with components in a manner that is predominantly independent of how the component will appear to the user, while allowing a simple operation (selection of a particular RenderKit) to customize the decoding and encoding for a particular client device or localized application user.

Component writers, application developers, tool providers, and JSF implementations will often provide one or more RenderKit implementations (along with a corresponding library of Renderer instances). In many cases, these classes will be provided along with the UIComponent classes for the components supported by the RenderKit. Page authors will generally deal with RenderKits indirectly, because they are only responsible for selecting a render kit identifier to be associated with a particular page, and a rendererType property for each UIComponent that is used to select the corresponding Renderer.

# 8.1 RenderKit

A RenderKit instance is optionally associated with a view, and supports components using the *delegated implementation* programming model for the decoding and encoding of component values. It also supports Behavior instances for the rendering of client side behavior and decoding for queuing BehaviorEvents. Refer to Section 3.7 "Component Behavior Model" for more details about this feature. [P1-start-renderkit]Each JSF implementation must provide a default RenderKit instance (named by the render kit identifier associated with the String constant RenderKitFactory.HTML\_BASIC\_RENDER\_KIT as described below) that is utilized if no other RenderKit is selected.[P1-end]

```
public Renderer getRenderer(String family, String rendererType);
```

Return the Renderer instance corresponding to the specified component family and rendererType (if any), which will typically be the value of the rendererType property of a UIComponent about to be decoded or encoded

```
public ClientBehaviorRenderer getClientBehaviorRenderer(String
type);
```

Return the ClientBehaviorRenderer instance corresponding to the specified behavior type.

```
public void addRenderer(String family, String rendererType,
Renderer renderer);
```

```
public void addClientBehaviorRenderer(String type,
ClientBehaviorRenderer renderer);
```

```
public Iterator<String> getClientBehaviorRendererTypes();
```

Applications that wish to go beyond the capabilities of the standard RenderKit that is provided by every JSF implementation may either choose to create their own RenderKit instances and register them with the RenderKitFactory instance (see Section 8.5 "RenderKitFactory"), or integrate additional (or replacement) supported Renderer instances into an existing RenderKit instance. For example, it will be common for an application that requires custom component classes and Renderers to register them with the standard RenderKit provided by the JSF implementation, at application startup time See Section 11.4.9 "Example Application Configuration Resource" for an example of a faces-config.xml configuration resource that defines two additional Renderer instances to be registered in the default RenderKit.

```
public ResponseWriter createResponseWriter(Writer writer, String
contentTypeList, String characterEncoding);
```

Use the provided Writer to create a new ResponseWriter instance for the specified character encoding.

The contentTypeList parameter is an "Accept header style" list of content types for this response, or null if the RenderKit should choose the best fit. [P1-start-contentTypeList]The RenderKit must support a value for the contentTypeList argument that comes straight from the Accept HTTP header, and therefore requires parsing according to the specification of the Accept header.[P1-end] Please see Section 14.1 of RFC 2616 (the HTTP 1.1 RFC) for the specification of the Accept header.

Implementors are advised to consult the getCharacterEncoding() method of class javax.faces.servlet.ServletResponse to get the required value for the characterEncoding parameter for this method. Since the Writer for this response will already have been obtained (due to it ultimately being passed to this method), we know that the character encoding cannot change during the rendering of the response. Please see Section 6.5 "ResponseWriter"

```
public ResponseStream createResponseStream(OuputStream out);
```

Use the provided OutputStream to create a new ResponseStream instance.

```
public ResponseStateManager getResponseStateManager();
```

Return an instance of ResponseStateManager to handle rendering technology specific state management decisions..

```
public Iterator<String> getComponentFamilies();
public Iterator<String> getRendererTypes(String componentFamily);
```

The first method returns an Iterator over the component-family entries supported by this RenderKit. The second one can be used to get an Iterator over the renderer-type entries for each of the component-family entries returned from the first method.

# 8.2 Renderer

A Renderer instance implements the decoding and encoding functionality of components, during the *Apply Request Values* and *Render Response* phases of the request processing lifecycle, when the component has a non-null value for the rendererType property.

```
public void decode(FacesContext context, UIComponent component);
```

For components utilizing the *delegated implementation* programming model, this method will be called during the *apply request values* phase of the request processing lifecycle, for the purpose of converting the incoming request information for this component back into a new local value. See the API reference for the Renderer.decode() method for details on its responsibilities.

```
public void encodeBegin(FacesContext context, UIComponent
  component) throws IOException;

public void encodeChildren(FacesContext context, UIComponent
  component) throws IOException;

public void encodeEnd(FacesContext context, UIComponent component)
  throws IOException;
```

For components utilizing the *delegated implementation* programming model, these methods will be called during the *Render Response* phase of the request processing lifecycle. These methods have the same responsibilities as the corresponding encodeBegin(), encodeChildren(), and encodeEnd() methods of UIComponent (described in Section 3.1.13 "Component Specialization Methods" and the corresponding Javadocs) when the component implements the *direct implementation* programming model.

```
public String convertClientId(FacesContext context, String
  clientId);
```

Converts a component-generated client identifier into one suitable for transmission to the client.

```
public boolean getRendersChildren();
```

Return a flag indicating whether this Renderer is responsible for rendering the children of the component it is asked to render.

```
public Object getConvertedValue(FacesContext context,
UIComponent component, Object submittedValue) throws
ConverterException;
```

Attempt to convert previously stored state information into an object of the type required for this component (optionally using the registered Converter for this component, if there is one). If conversion is successful, the new value should be returned from this method; if not, a ConverterException should be thrown.

A Renderer may listen for events using the ListenerFor annotation. Refer to the Javadocs for the ListenerFor class for more details.

# 8.3 ClientBehaviorRenderer

A ClientBehaviorRenderer instance produces client side behavior for components in the form of script content. It also participates in decoding and as such has the ability to enqueue server side BehaviorEvents...

```
public String getScript(ClientBehaviorContext behaviorContext,
   ClientBehavior behavior);
```

Produce the script content that performs the client side behavior. This method is called during the *Render Response* phase of the request processing lifecycle.

```
public void decode(FacesContext context, UIComponent component,
ClientBehavior behavior);
```

This method will be called during the *apply request values* phase of the request processing lifecycle, for the primary purpose of enqueuing BehaviorEvents. All client behavior renderer implementations must extend from the ClientBehaviorRenderer interface.

# 8.3.1 ClientBehaviorRenderer Registration

ClientBehaviorRenderer implementations may be registered in the JSF faces-config.xml or with an annotation.

#### XML Registration

```
<render-kit>
  <render-kit-id>HTML_BASIC</render-kit-id>
  <client-behavior-renderer>
    <client-behavior-renderer-type>custom.behavior.Greet</client-behavior-renderer-type>
    <client-behavior-renderer-class>greet.GreetRenderer</client-behavior-renderer-class>
    </client-behavior-renderer>
    ...
```

#### Registration By Annotation

JSF provides the javax.faces.render.FacesBehaviorRenderer annotation.

```
@FacesClientBehaviorRenderer(value="Hello")
public class MyRenderer extends ClientBehaviorRenderer {
    ...
}
```

# 8.4 ResponseStateManager

ResponseStateManager is the helper class to javax.faces.application.StateManager that knows the specific rendering technology being used to generate the response. It is a singleton abstract class. This class knows the mechanics of saving state, whether it be in hidden fields, session, or some combination of the two.

```
public Object getState(FacesContext context);
```

Please see the javadoc for this method for the normative specification.

```
public void writeState(FacesContext context, Object state) throws
IOException;
```

Please see the javadoc for this method for the normative specification.

```
public boolean isPostback(FacesContext context);
```

Return true if the current request is a postback. The default implementation returns true if this ResponseStateManager instance wrote out state on a previous request to which this request is a postback. Return false otherwise.

Please see Section 7.10.7 "ResponseStateManager" for deprecated methods in ResponseStateManager.

```
public String getViewState(FacesContext context);
```

Return the view state as a String without any markup related to the rendering technology supported by this ResponseStateManager.

# 8.5 RenderKitFactory

[P1-start-renderkitFactory] A single instance of javax.faces.render.RenderKitFactory must be made available to each JSF-based web application running in a servlet or portlet container.[P1-end] The factory instance can be acquired by JSF implementations, or by application code, by executing

```
RenderKitFactory factory = (RenderKitFactory)
FactoryFinder.getFactory(FactoryFinder.RENDER_KIT_FACTORY);
```

The RenderKitFactory implementation class supports the following methods:

```
public RenderKit getRenderKit(FacesContext context, String
renderKitId);
```

Return a RenderKit instance for the specified render kit identifier, possibly customized based on the dynamic characteristics of the specified, (yet possibly null) FacesContext. For example, an implementation might choose a different RenderKit based on the "User-Agent" header included in the request, or the Locale that has been established for the response view. Note that applications which depend on this feature are not guaranteed to be portable across JSF implementations.

[P1-start-renderkitDefault] Every JSF implementation must provide a RenderKit instance for a default render kit identifier that is designated by the String constant RenderKitFactory.HTML\_BASIC\_RENDER\_KIT.[P1-end] Additional render kit identifiers, and corresponding instances, can also be made available.

```
public Iterator<String> getRenderKitIds();
```

This method returns an Iterator over the set of render kit identifiers supported by this factory. [P1-start-renderkitIds] This set must include the value specified by RenderKitFactory. HTML BASIC RENDER KIT.[P1-

public void addRenderKit(String renderKitId, RenderKit renderKit);

#### end]

Register a RenderKit instance for the specified render kit identifier, replacing any previous RenderKit registered for that identifier.

# 8.6 Standard HTML RenderKit Implementation

To ensure application portability, all JSF implementations are required to include support for a RenderKit, and the associated Renderers, that meet the requirements defined in this section, to generate textual markup that is compatible with HTML 4.01. JSF implementors, and other parties, may also provide additional RenderKit libraries, or additional Renderers that are added to the standard RenderKit at application startup time, but applications must ensure that the standard Renderers are made available for the web application to utilize them.

The required behavior of the standard HTML RenderKit is specified in a set of external HTML pages that accompany this specification, entitled "The Standard HTML RenderKit". The behavior described in these pages is normative, and are required to be fulfilled by all implementations of JSF.

# 8.7 The Concrete HTML Component Classes

For each valid combination of UIComponent subclass and standard renderer given in the previous section, there is a concrete class in the package javax.faces.component.html package. Each class in this package is a subclass of an corresponding class in the javax.faces.component package, and adds strongly typed JavaBeans properties for

all of the renderer-dependent properties. These classes also implement the BehaviorHolder interface, enabling them to have Behavior attached to them. Refer to Section 3.7 "Component Behavior Model" for additional details..

 TABLE 8-1
 Concrete HTML Component Classes

javax.faces.component class	renderer-type	javax.faces.component.html class
UICommand	javax.faces.Button	HtmlCommandButton
UICommand	javax.faces.Link	HtmlCommandLink
UIData	javax.faces.Table	HtmlDataTable
UIForm	javax.faces.Form	HtmlForm
UIGraphic	javax.faces.Image	HtmlGraphicImage
UIInput	javax.faces.Hidden	HtmlInputHidden
UIInput	javax.faces.Secret	HtmlInputSecret
UIInput	javax.faces.Text	HtmlInputText
UIInput	javax.faces.Textarea	HtmlInputTextarea
UIMessage	javax.faces.Message	HtmlMessage
UIMessages	javax.faces.Messages	HtmlMessages
UIOutput	javax.faces.Format	HtmlOutputFormat
UIOutput	javax.faces.Label	HtmlOutputLabel
UIOutput	javax.faces.Link	HtmlOutputLink
UIOutput	javax.faces.Text	HtmlOutputText
UIOutcomeTarget	javax.faces.Link	HtmlOutcomeTargetLink
UIOutcomeTarget	javax.faces.Button	HtmlOutcomeTargetButton
UIPanel	javax.faces.Grid	HtmlPanelGrid
UIPanel	javax.faces.Group	HtmlPanelGroup
UISelectBoolean	javax.faces.Checkbox	HtmlSelectBooleanCheckb ox
UISelectMany	javax.faces.Checkbox	HtmlSelectManyCheckbox
UISelectMany	javax.faces.Listbox	HtmlSelectManyListbox
UISelectMany	javax.faces.Menu	HtmlSelectManyMenu
UISelectOne	javax.faces.Listbox	HtmlSelectOneListbox
UISelectOne	javax.faces.Menu	HtmlSelectOneMenu
UISelectOne	javax.faces.Radio	HtmlSelectOneRadio

[P1-start-htmlComponent] As with the standard components in the <code>javax.faces.component</code> package, each HTML component implementation class must define a static public final String constant named <code>COMPONENT\_TYPE</code>, whose value is "<code>javax.faces.</code>" concatenated with the class name. HTML components, however, must not define a <code>COMPONENT\_FAMILY</code> constant, or override the <code>getFamily()</code> method they inherit from their superclass.[P1-end]

# Integration with JSP

Any JavaServer Faces implementations that claims compliance with this specification must include a complete JavaServer Pages implementation, and expose this implementation to the runtime of any JSF application. JSF applications, however, need not use JSP as their View Declaration Language (VDL). In fact, a JSF application is free to use whatever technology it likes for its VDL, as long as that VDL itself complies with the JSF specification.

This version of the specification requires that implementations support two View Declaration Language syntaxes

- ? JSP
- ? Facelets XHTML

This chapter describes the JSP support required by JavaServer Faces. This JSP support is enabled by providing custom actions so that a JSF user interface can be easy defined in a JSP page by adding tags corresponding to JSF UI components. Custom actions provided by a JSF implementation may be mixed with standard JSP actions and custom actions from other libraries, as well as template text for layout, in the same JSP page.

Facelets XHTML is specified in Chapter 10 "Facelets and its use in Web Applications. This chapters builds on the previous one. Facelets relies on concepts specified in JSP.

For JSP version 2.0 and onward, the file extension ".jsf" is reserved, and may optionally be used (typically by authoring tools) to represent VDL pages containing JSF content<sup>1</sup>. When running in a JSP 1.2 environment, JSP authors must give their JSP pages that contain JSF content a filename ending in ".jsp".

# 9.1 UIComponent Custom Actions

A JSP custom action (aka custom tag or tag) for a JSF UIComponent is constructed by combining properties and attributes of a Java UI component class with the rendering attributes supported by a specific Renderer from a concrete RenderKit. For example, assume the existence of a concrete RenderKit, HTMLRenderKit, which supports three Renderer types for the UIInput component:

**TABLE 9-1** Example Renderer Types

RendererType	Render-Dependent Attributes
"Text"	"size"
"Secret"	"size", "secretChar"
"Textarea"	"size", "rows"

<sup>1.</sup> If this extension is used, it must be declared in the web application deployment descriptor, as described in the JSP 2.0 (or later) specification.

The tag library descriptor (TLD) file for the corresponding tag library, then, would define three custom actions—one per Renderer. Below is an example of a portion of the custom action definition for the inputText tag<sup>2</sup>:

```
<tag>
   <name>inputText</name>
   <tag-class>acme.html.tags.InputTag</tag-class>
   <bodycontent>JSP</bodycontent>
   <attribute>
      <name>id</name>
      <required>false</required>
      <rtexprvalue>true</rtexprvalue>
   </attribute>
   <attribute>
      <name>value</name>
      <required>false</required>
      <deferred-value>
        <type>java.lang.Object</type>
      <deferred-value>
   </attribute>
   <attribute>
     <name>size</name>
      <required>false</required>
      <deferred-value>
        <type>java.lang.Integer</type>
      <deferred-value>
   </attribute>
</tag>
```

Note that the size attribute is derived from the Renderer of type "Text", while the id and value attributes are derived from the UIInput component class itself. Also note that the id attribute has rtexprvalue set to true. This is to allow \${} expressions in the id attribute so that <c:forEach> can include faces components that incorporate the index into their id. RenderKit implementors will generally provide a JSP tag library which includes component custom actions corresponding to each of the component classes (or types) supported by each of the RenderKit's Renderers. See Section 8.1 "RenderKit" and Section 8.2 "Renderer" for details on the RenderKit and Renderer APIs. JSF implementations must provide such a tag library for the standard HTML RenderKit (see Section 9.5 "Standard HTML RenderKit Tag Library").

# 9.2 Using UIComponent Custom Actions in JSP Pages

The following subsections define how a page author utilizes the custom actions provided by the RenderKit implementor in the JSP pages that create the user interface of a JSF-based web application.

# 9.2.1 Declaring the Tag Libraries

This specification hereby reserves the following Uniform Resource Identifier (URI) values to refer to the standard tag libraries for the custom actions defined by JavaServer Faces:

http://java.sun.com/jsf/core -- URI for the JavaServer Faces Core Tag Library

<sup>2.</sup> This example illustrates a non-normative convention for naming custom actions based on a combination of the component name and the renderer type. This convention is useful, but not required; custom actions may be given any desired custom action name; however the convention is rigorously followed in the Standard HTML RenderKit Tag Library.

<sup>7</sup> http://java.sun.com/jsf/html -- URI for the JavaServer Faces Standard HTML RenderKit Tag Library

The page author must use the standard JSP taglib directive to declare the URI of each tag library to be utilized, as well as the prefix used (within this page) to identify custom actions from this library. For example,

```
<%@ taglib uri="http://java.sun.com/jsf/core" prefix="f" %>
<%@ taglib uri="http://java.sun.com/jsf/html" prefix="h" %>
```

declares the unique resource identifiers of the tag libraries being used, as well as the prefixes to be used within the current page for referencing actions from these libraries<sup>3</sup>.

## 9.2.2 Including Components in a Page

A JSF UIComponent custom action can be placed at any desired position in a JSP page that contains the taglib directive for the corresponding tag library, subject to the following restrictions:

When using a single JSP page to create the entire view, JSF component custom actions must be nested inside the <f:view> custom action from the JSF Core Tag Library.

The following example illustrates the general use of a UIComponent custom action in a JSP page. In this scenario:

```
<h:inputText id="username" value="#{logonBean.username}"/>
```

represents a UIInput field, to be rendered with the "Text" renderer type, and points to the username property of a backing bean for the actual value. The id attribute specifies the *component id* of a UIComponent instance, from within the component tree, to which this custom action corresponds. If no id is specified, one will be automatically generated by the custom action implementation.

Custom actions that correspond to JSF UIComponent instances must subclass javax.faces.webapp.UIComponentELTag (see Section 11.2.6.3 "UIComponentELTag")

During the *Render Response* phase of the request processing lifecycle, the appropriate encoding methods of the component (or its associated Renderer) will be utilized to generate the representation of this component in the response page. In addition, the first time a particular page is rendered, the component tree may also be dynamically constructed.

All markup other than UIComponent custom actions is processed by the JSP container, in the usual way. Therefore, you can use such markup to perform layout control, or include non-JSF content, in conjunction with the actions that represent UI components.

# 9.2.3 Creating Components and Overriding Attributes

As UIComponent custom actions are encountered during the processing of a JSP page, the custom action implementation must check the component tree for the existence of a corresponding UIComponent, and (if not found) create and configure a new component instance corresponding to this custom action. The details of this process (as implemented in the findComponent() method of UIComponentClassicTagBase, for easy reuse) are as follows:

- 7 If the component associated with this component custom action has been identified already, return it unchanged.
- Identify the *component identifier* for the component related to this UIComponent custom action, as follows:
  - If the page author has specified a value for the id attribute, use that value.

<sup>3.</sup> Consistent with the way that namespace prefixes work in XML, the actual prefix used is totally up to the page author, and has no semantic meaning. However, the values shown above are the suggested defaults, which are used consistently in tag library examples throughout this specification.

- Otherwise, call the createUniqueId() method of the UIViewRoot at the root of the component tree for this view, and use that value.
- If this UIComponent custom action is creating a *facet* (that is, we are nested inside an <f:facet> custom action), determine if there is a facet of the component associated with our parent UIComponent custom action, with the specified facet name, and proceed as follows:
  - <sup>2</sup> If such a facet already exists, take no additional action.
  - If no such facet already exists, create a new UIComponent (by calling the createComponent() method on the Application instance for this web application, passing the value returned by getComponentType(), set the component identifier to the specified value, call setProperties() passing the new component instance, and add the new component as a facet of the component associated with our parent UIComponent custom action, under the specified facet name.
- If this UIComponent custom action is not creating a facet (that is, we are not nested inside an <f:facet> custom action), determine if there is a child component of the component associated with our parent UIComponent custom action, with the specified component identifier, and proceed as follows:
  - <sup>2</sup> If such a child already exists, take no additional action.
  - If no such child already exists, create a new UIComponent (by calling the createComponent() method on the Application instance for this web application, passing the value returned by getComponentType(), set the component identifier to the specified value, call setProperties() passing the new component instance, and add the new component as a child of the component associated with our parent UIComponent custom action.

# 9.2.4 Deleting Components on Redisplay

In addition to the support for dynamically creating new components, as described above, UIComponent custom actions will also *delete* child components (and facets) that are already present in the component tree, but are not rendered on this display of the page. For example, consider a UIComponent custom action that is nested inside a JSTL <c:if> custom action whose condition is true when the page is initially rendered. As described in this section, a new UIComponent will have been created and added as a child of the UIComponent corresponding to our parent UIComponent custom action. If the page is re-rendered, but this time the <c:if> condition is false, the previous child component will be removed.

# 9.2.5 Representing Component Hierarchies

Nested structures of UIComponent custom actions will generally mirror the hierarchical relationships of the corresponding UIComponent instances in the view that is associated with each JSP page. For example, assume that a UIForm component (whose component id is logonForm) contains a UIPanel component used to manage the layout. You might specify the contents of the form like this:

```
<h:form id="logonForm">
 <h:panelGrid columns="2">
   <h:outputLabel for="username">
     <h:outputText value="Username:"/>
   </h:outputLabel>
   <h:inputText id="username"
      value="#{logonBean.username}"/>
   <h:outputLabel for="password">
     <h:outputText value="Password:"/>
   </h:outputLabel>
   <h:inputSecret id="password"
      value="#{logonBean.password}"/>
   <h:commandButton id="submitButton" type="SUBMIT"
      action="#{logonBean.logon}"/>
   <h:commandButton id="resetButton" type="RESET"/>
 </h:panelGrid>
</h:form>
```

# 9.2.6 Registering Converters, Event Listeners, and Validators

Each JSF implementation is required to provide the core tag library (see Section 9.4 "JSF Core Tag Library"), which includes custom actions that (when executed) create instances of a specified Converter, ValueChangeListener, ActionListener or Validator implementation class, and register the created instance with the UIComponent associated with the most immediately surrounding UIComponent custom action.

Using these facilities, the page author can manage all aspects of creating and configuring values associated with the view, without having to resort to Java code. For example:

```
<h:inputText id="username" value="#{logonBean.username}">
    <f:validateLength minimum="6"/>
    </h:inputText>
```

associates a validation check (that the value entered by the user must contain at least six characters) with the username UIInput component being described.

Following are usage examples for the valueChangeListener and actionListener custom actions.

```
<h:inputText id="maxUsers">
    <f:convertNumber integerOnly="true"/>
    <f:valueChangeListener
        type="custom.MyValueChangeListener"/>
    </h:inputText>
<h:commandButton label="Login">
        <f:actionListener type="custom.MyActionListener"/>
    </h:commandButton>
```

This example causes a Converter and a ValueChangeListener of the user specified type to be instantiated and added as to the enclosing UIInput component, and an ActionListener is instantiated and added to the enclosing UICommand component. If the user specified type does not implement the proper listener interface a JSPException must be thrown.

# 9.2.7 Using Facets

A Facet is a subordinate UIComponent that has a special relationship to its parent UIComponent, as described in Section 3.1.9 "Facet Management". Facets can be defined in a JSP page using the <f:facet> custom action. Each facet action must have one and only one child UIComponent custom action<sup>4</sup>. For example:

# 9.2.8 Interoperability with JSP Template Text and Other Tag Libraries

It is permissible to use other tag libraries, such as the JSP Standard Tag Library (JSTL) in the same JSP page with UIComponent custom actions that correspond to JSF components, subject to certain restrictions. When JSF component actions are nested inside custom actions from other libraries, or combined with template text, the following behaviors must be supported:

- JSF component custom actions nested inside a custom action that conditionally renders its body (such as JSTL's <c:if> or <c:choose>) must contain a manually assigned id attribute.
- Interoperation with the JSTL Internationalization-Capable Formatting library (typically used with the "fmt" prefix) is restricted as follows:
  - The <fmt:parseDate> and <fmt:parseNumber> custom actions should not be used. The corresponding JSF facility is to use an <h:inputText> component custom action with an appropriate DateTimeConverter or NumberConverter.
  - The <fmt:requestEncoding> custom action should not be used. By the time it is executed, the request parameters will have already been parsed, so any change in the setting here will have no impact. JSF handles character set issues automatically in most cases. To use a fixed character set in exceptional circumstances, use the a "<%@ page contentType="[content-type]; [charset]" %>" directive.
  - The <fmt:setLocale/> custom action should not be used. Even though it might work in some circumstances, it would result in JSF and JSTL assuming different locales. If the two locales use different character sets, the results will be undefined. Applications should use JSF facilities for setting the locale property on the UIViewRoot component to change locales for a particular user.

9-6

<sup>4.</sup> If you need multiple components in a facet, nest them inside a <h:panelGroup< custom action that is the value of the facet.

## 9.2.9 Composing Pages from Multiple Sources

JSP pages can be composed from multiple sources using several mechanisms:

- The <%@include%> directive performs a compile-time inclusion of a specified source file into the page being compiled<sup>5</sup>. From the perspective of JSF, such inclusions are transparent—the page is compiled as if the inclusions had been performed before compilation was initiated.
- Several mechanisms (including the <jsp:include> standard action, the JSTL <c:import> custom action when referencing a resource in the same webapp, and a call to RequestDispatcher.include() for a resource in the same webapp) perform a runtime dynamic inclusion of the results of including the response content of the requested page resource in place of the include action. Any JSF components created by execution of JSF component custom actions in the included resource will be grafted onto the component tree, just as if the source text of the included page had appeared in the calling page at the position of the include action.
- For mechanisms that aggregate content by other means (such as use of an HttpURLConnection, a RequestDispatcher.include() on a resource from a different web application, or accessing an external resource with the JSTL <c:import> custom action on a resource from a different web application, only the response content of the aggregation request is available. Therefore, any use of JSF components in the generation of such a response are not combined with the component tree for the current page.

# 9.3 UIComponent Custom Action Implementation Requirements

The custom action implementation classes for UIComponent custom actions must conform to all of the requirements defined in the JavaServer Pages Specification. In addition, they must meet the following JSF-specific requirements:

- Extend the UIComponentELTag or UIComponentELBodyTag base class, so that JSF implementations can recognize UIComponent custom actions versus others.
- Provide a public getComponentType() method that returns a String-valued component type registered with the Application instance for this web application. The value returned by this method will be passed to Application.createComponent() when a new UIComponent instance associated with this custom action is to be created.
- Provide a public getRendererType() method that returns a String-valued renderer type registered with the RenderKit instance for the currently selected RenderKit, or null if there should be no associated Renderer. The value returned by this method will be used to set the rendererType property of any UIComponent created by this custom action.
- Provide setter methods taking a javax.el.ValueExpression or javax.el.MethodExpression parameter for all set-able (from a custom action) properties of the corresponding UIComponent class, and all additional setable (from a custom action) attributes supported by the corresponding Renderer.
- On the method that causes a UIComponent instance to be added to the tree, verify that the component id of that UIComponent is unique within the scope of the closest ancestor component that is a NamingContainer. If this constraint is not met, throw JspException.
- Provide a protected setProperties () method of type void that takes a UIComponent instance as parameter. The implementation of this method must perform the following tasks:
  - call super.setProperties(), passing the same UIComponent instance received as a parameter.

<sup>5.</sup> In a JSP 2.0 or later environment, the same effect can be accomplished by using <include-prelude> and <include-coda> elements in the <jsp-config> element in the web application deployment descriptor.

For each non-null custom action attribute that corresponds to a property based attribute to be set on the underlying component, call either setValueExpression() or getAttributes().put(), depending on whether or not a value expression was specified as the custom action attribute value (performing any required type conversion). For example, assume that title is the name of a render-dependent attribute for this component:

```
public void setTitle(javax.el.ValueExpression title) {
   this.title = title;
}

protected void setProperties(UIComponent component) throws
   JspException {
    super.setProperties(component);
    if (title != null) {
       try {
          component.setValueExpression("title", title);
      }
      catch (ELException e) {
        throw new JspException(e);
      }
      ...
}
```

For each non-null custom action attribute that corresponds to a method based attribute to be set on the underlying component, the value of the attribute must be a method reference expression. We have a number of wrapper classes to turn a MethodExpression into the appropriate listener. For example, assume that valueChangeListener is the name of an attribute for this component:

```
public void setValueChangeListener(javax.el.MethodExpression me)
{
  valueChangeListener = me;
}

protected void setProperties(UIComponent component) {
  super.setProperties(component);
  MethodExpressionValueChangeListener listener =
    new MethodExpressionValueChangeListener(valueChangeListener);
  input.addValueChangeListener(listener);
  ...
}
```

Non-null custom action attributes that correspond to a writable property to be set on the underlying component are handled in a similar fashion. For example, assume a custom action for the UIData component is being created that needs to deal with the rows property (which is of type int):

```
public void setRows(javax.el.ValueExpression rows) {
   this.rows = rows;
}

protected void setProperties(UIComponent component) {
   super.setProperties(component);
   if (rows != null) {
      try {
        component.setValueExpression("rows", rows);
    } catch (ELException e) {
      throw new JspException(e);
    }
   }
}
...
}
```

- optionally, provide a public release () method of type void, taking no parameters, to be called when the JSP page handler releases this custom action instance. If implemented, the method must perform the following tasks:
  - <sup>2</sup> Call super.release() to invoke the superclass's release functionality.
  - Clear the instance variables representing the values for set-able custom action attributes (for example, by setting String values to null).
- Optionally provide overridden implementations for the following method to fine tune the behavior of your UIComponent custom action implementation class: encodeComponent().

It is technically possible to override other public and protected methods of the <code>UIComponentELTag</code> or <code>UIComponentBodyELTag</code> base class; however, it is likely that overriding these methods will interfere with the functionality that other portions of the JSF implementation are assuming to be present, so overriding these methods is strongly discouraged.

The definition of each UIComponent custom action in the corresponding tag library descriptor (TLD) must conform to the following requirements:

- ? The <body-content> element for the custom action itself must specify JSP.
- For each attribute that is intended to be passed on to the underlying faces component:
  - ? The attribute may not be named id. This name is reserved for Faces use.
  - If the attribute represents a method expression, it must have a <deferred-method> element containing a <method-signature> element that describes the signature of the method pointed to by the expression, as described in section JSP.C.1 in the JSP 2.1 specification.
  - Otherwise, the attribute must be a value based attribute, and must have a <deferred-value> element containing a <type> element which describes the expected type to which the expression will evaluate. Please see section JSP.C.1 in the JSP 2.1 specification for details.

# 9.3.1 Considerations for Custom Actions written for JavaServer Faces 1.1 and 1.0

Versions 1.0 and 1.1 of the JavaServer Faces spec included their own EL that happend to have similar semantics to the JSP EL, but the implementation was bundled into the Faces implementation. This version leverages a new Unified EL facility provided by JSP. This change has necessitated deprecating some methods and classes, including the classes Custom Actions as their base class for tags that expose Faces components to the JSP page. This section explains how custom actions built for Faces 1.0 and 1.1 can continue to run Faces 1.2.

#### 9.3.1.1 Past and Present Tag constraints

Faces 1.0 and 1.1 were targeted at JSP version 1.2 and Servlet version 2.3. This decision brought about several constraints for faces tag attributes:

- ? all tag attributes had to declare rtexprvalue to be false.
- ? all tag attributes had to take the type java.lang.String.
- Faces had to choose a new expression delimiter, #{}, to prevent the JSP container from prematurely evaluating the expression. This became known as deferred evaluation.
- Because Faces had introduced its own version of the EL, the custom tag action layer had to do a lot of extra work to "value binding enable" its attributes, calling Faces EL APIs to turn the String attribute value into an instance of ValueBinding or MethodBinding.
- Faces provided the UIComponentTag and UIComponentBodyTag base classes that were designed to adhere to the above rules.

Tags that use the Unified EL have the following constraints:

- ? all tag attributes must not have an rtexprvalue attribute
- all tag attributes must accept javax.el.ValueExpression or javax.el.MethodExpression as their type (depending on if the attribute refers to a method or a value).
- all tag attributes (except for id) must have a <deferred-value> or <deferred-method> element. See Section 9.4 "JSF Core Tag Library" in the description for the Attributes column.
- The JSP Container will hand the tag setter a javax.el.ValueExpression or javax.el.MethodExpression directly, so there is no need to use the Faces API to create them.
- The UIComponentTag and UIComponentBodyTag classes are deprecated and Faces provides new base class, UIComponentELTag to the new rules for taglibs in Faces.

It's very important to note that we still are using #{} as the delimiters for expressions that appear in a JSP page in the value of a tag attribute, but when the Java API is used, either \${} may be used for delimiters.

### 9.3.1.2 Faces 1.0 and 1.1 Taglib migration story

It is imperitive that applications written for Faces 1.0 and 1.1 continue to run on Faces 1.2. From the JSP perspective, this means

- 1. that JSP pages using the standard h: and f: tags must work without change
- 2. that JSP pages using custom faces taglibs must work without change

The first item is enabled by re-writing the h: and f: taglibs which must be provided by the Faces implementor.

The second item is enabled as follows. For discussion the term <code>jsp-version</code> is used to denote the <code>jsp-version</code> element in a JSP 1.2 (and earlier) TLD, as well as the <code>version</code> element in a JSP 2.0 (and later) TLD. The JSP container must examine the <code>jsp-version</code> element of the TLD for a taglib. If the <code>jsp-version</code> is less than 2.1, the taglib is deemed to be a Faces 1.0 or 1.1 taglib and the container must ignore all expressions that use <code>#{}</code> as delimiters, except for those appearing in tag attribute with a property setter that takes a <code>javax.el.ValueExpression</code> or <code>javax.el.MethodExpression</code>. If the <code>jsp-version</code> is 2.1 or greater, the taglib is deemed to be a Faces 1.2 or later taglib and the JSP container is aware of <code>#{}</code> expressions.

# 9.4 JSF Core Tag Library

[P1-start jsf\_core taglib requirements] All JSF implementations must provide a tag library containing core actions (described below) that are independent of a particular RenderKit. The corresponding tag library descriptor must meet the following requirements:

- Must declare a tag library version (<tlib-version>) value of 1.2.
- ? Must declare a URI (<uri>) value of http://java.sun.com/jsf/core.
- Must be included in the META-INF directory of a JAR file containing the corresponding implementation classes, suitable for inclusion with a web application, such that the tag library descriptor will be located automatically by the algorithm described in Section 7.3 of the *JavaServer Pages Specification* (version 2.1). [P1-end]

[P1-start no javascript in jsf\_core taglib] The tags in the implementation of this tag library must not cause JavaScript to be rendered to the client. Doing so would break the requirement that the JSF Core Tag library is independent of any specific RenderKit. [P1-end]

Each custom action included in the JSF Core Tag Library is documented in a subsection below, with the following outline for each action:

- ? Name—The name of this custom action, as used in a JSP page.
- <sup>2</sup> Short Description—A summary of the behavior implemented by this custom action.
- Syntax—One or more examples of using this custom action, with the required and optional sets of attributes that may be used together. If the tag may have an *id* attribute, its value may be a literal string, or an immediate, non-defferd expression, such as "userName" or "user\${i}" without the quotes.
- **Body Content**—The type of nested content for this custom action, using one of the standard values empty, JSP, or tagdependent as described in the JSP specification. This section also describes restrictions on the types of content (template text, JSF core custom actions, JSF UIComponent custom actions, and/or other custom actions) that can be nested in the body of this custom action.
- <sup>?</sup> **Attributes**—A table containing one row for each defined attribute for this custom action. The following columns provide descriptive information about each attribute:
  - Name—Name of this attribute, as it must be used in the page. If the name of the attribute is in *italics*, it is required.
  - Expr—The type of dynamic expression (if any) that can be used in this attribute value. Legal values are VE (this may be a literal or a value expression), ME (this may be a method expression), or NONE (this attribute accepts literal values only). If the Expr column is VE, the corresponding <attribute> declaration in the TLD must contain a <deferred-value> element, optionally containing a <type> element that contains the fully qualified java class name of the expected type of the expression. If <type> is omitted, Object.class is assumed. If the Expr column is ME, the corresponding <attribute> declaration in the TLD must contain a <deferred-method> element, containing a <method-signature> element that describes the exact method signature for the method. In this case, the Description column the description column contains the method signature.
  - <sup>2</sup> Type—Fully qualified Java class or primitive type of this attribute.
  - ? Description—The functional meaning of this attribute's value.
- Constraints—Additional constraints enforced by this action, such as combinations of attributes that may be used together.
- Pescription—Details about the functionality provided by this custom action.

#### <f:actionListener> 9.4.1

Register an ActionListener instance on the UIComponent associated with the closest parent UIComponent custom action.

#### **Syntax**

<f:actionListener type="fully-qualified-classname" binding="value Expression"/>

#### **Body Content**

empty.

#### **Attributes**

Name	Expr	Туре	Description
type	VE	String	Fully qualified Java class name of an ActionListener to be created and registered
binding	VE	ValueEx pressio n	A ValueExpression expression that evaluates to an object that implements javax.faces.event.ActionListener

#### **Constraints**

- ? Must be nested inside a UIComponent custom action.
- 7 The corresponding UIComponent implementation class must implement ActionSource, and therefore define a public addActionListener() method that accepts an ActionListener parameter.
- The specified listener class must implement javax.faces.event.ActionListener.
- type and/or binding must be specified.

[P1-start f:actionListener constraints] If this tag is not nested inside a UIComponent custom action, or the UIComponent implementation class does not correctly implement ActionSource, or the specified listener class does not implement javax.faces.event.ActionListener, throw a JspException. [P1-end] Note that if the binding attribute is used, the scope of the ValueExpression must be chosen carefully so as not to introduce undesireable results. In general, when using the binding attribute, do not point to beans in request or narrower scope.

#### Description

Locate the closest parent UIComponent custom action instance by calling UIComponentClassicTagBase.getParentUIComponentClassicTagBase(). If the getCreated() method of this instance returns true, check the binding attribute.

If binding is set, create a ValueExpression by invoking Application.createValueExpression() with binding as the expression argument, and Object.class as the expectedType argument. Use the ValueExpression to obtain a reference to the ActionListener instance. If there is no exception thrown, and ValueExpression.getValue() returned a non-null object that implements javax.faces.event.ActionListener,

register it by calling addActionListener(). If there was an exception thrown, rethrow the exception as a JspException.

If the listener instance could not be created, check the type attribute. If the type attribute is set, instantiate an instance of the specified class, and register it by calling addActionListener(). If the binding attribute was also set, evaluate the expression into a ValueExpression and store the listener instance by calling setValue() on the ValueExpression. If there was an exception thrown, rethrow the exception as a JspException.

As an alternative to using the binding and/or type attributes, you may also register a method in a backing bean class to receive ActionEvent notifications, by using the actionListener attribute on the corresponding UIComponent custom action.

## 9.4.2 <f:attribute>

Add an attribute or ValueExpression on the UIComponent associated with the closest parent UIComponent custom action.

#### **Syntax**

<f:attribute name="attribute-name" value="attribute-value"/>

#### **Body Content**

empty.

#### **Attributes**

Name	Expr	Туре	Description
name	VE	String	Name of the component attribute to be set
value	VE	Object	Value of the component attribute to be set

#### **Constraints**

? Must be nested inside a UIComponent custom action.

#### **Description**

Locate the closest parent UIComponent custom action instance by calling

UIComponentClassicTagBase.getParentUIComponentClassicTagBase(). Call the getValue() method on the argument name to obtain the name of the attribute. If the associated component already has a component attribute with that name, take no action. Otherwise, call the isLiteralText() method on the argument value. If it returns true, store the value in the component's attribute Map under the name derived above. If it returns false, store the ValueExpression in the component's ValueExpression Map under the name derived above.

There is no standard implementation class for this action. It must be provided by the implementation.

#### <f:convertDateTime> 9.4.3

Register a DateTimeConverter instance on the UIComponent associated with the closest parent UIComponent custom action.

#### **Syntax**

```
<f:convertDateTime
   [\texttt{dateStyle="}\{\underline{\texttt{default}}|\texttt{short}|\texttt{medium}|\texttt{long}|\texttt{full}\}"]
   [locale="{locale" | string}]
   [pattern="pattern"]
   [\texttt{timeStyle="}\{\underline{\texttt{default}}\,|\,\texttt{short}\,|\,\texttt{medium}\,|\,\texttt{long}\,|\,\texttt{full}\,\}\,"]
   [timeZone="{timeZone| string}"]
   [type="{date|time|both|localDate|localDateTime|offsetTime|offsetDateTime|
    zonedDateTime}"]
   [binding="Value Expression"]/>
```

#### **Body Content**

empty.

#### **Attributes**

Name	Expr	Туре	Description
date- Style	VE	String	Predefined formatting style which determines how the date component of a date string is to be formatted and parsed. Applied only if type is "date", "both", "localDate", "localDateTime", or "zonedDateTime". Valid values are "default", "short", "medium", "long", and "full". Default value is "default". If a java.time formatter is being used, yet the dateStyle is set to "default", the value "medium" is assumed.
locale	VE	Locale or String	Locale whose predefined styles for dates and times are used during formatting or parsing. If not specified, the Locale returned by FacesContext.getViewRoot().getLocal e() will be used. Value must be either a VE expression that evaluates to a java.util.Locale instance, or a String that is valid to pass as the first argument to the constructor java.util.Locale(String language, String country). The empty string is passed as the second argument.
pattern	VE	String	Custom formatting pattern which determines how the date/time string should be formatted and parsed.
time- Style	VE	String	Predefined formatting style which determines how the time component of a date string is to be formatted and parsed. Applied only if type is "time", "both", "localTime" or "offsetTime". Valid values are "default", "short", "medium", "long", and "full". Default value is "default". If a java.time formatter is being used, yet the timeStyle is set to "default", the value "medium" is assumed.

Name	Expr	Туре	Description
time- Zone	VE	timezon e or String	Time zone in which to interpret any time information in the date string. Value must be either a VE expression that evaluates to a java.util.TimeZone instance, or a String that is a timezone ID as described in the javadocs for java.util.TimeZone.getTimeZone().
type	VE	String	Specifies what contents the string value will be formatted to include, or parsed expecting. Valid values are "date", "time", "both", "localDate", "localDateTime", "localTime", "offsetDateTime", and "zonedDateTime". The values starting with "local", "offset" and "zoned" correspond to Java SE 8 Date Time API classes in package java.time with the name derived by upper casing the first letter. For example, java.time.LocalDate for the value "localDate". Default value is "date".
binding	VE	ValueEx pressio n	A ValueExpression expression that evaluates to an object that implements javax.faces.convert.Converter

#### **Constraints**

- Must be nested inside a UIComponent custom action whose component class implements ValueHolder, and whose value is a java.util.Date (or appropriate subclass).
- If pattern is specified, the pattern syntax must use the pattern syntax specified by java.text.SimpleDateFormat or java.time.format.DateTimeFormatter depending on the value of type.
- If pattern is not specified, formatted strings will contain a date value, a time value, or both depending on the specified type. When date or time values are included, they will be formatted according to the specified dateStyle and timeStyle, respectively.
- ? if type is not specified:
  - if dateStyle is set and timeStyle is not, type defaults to date
  - if timeStyle is set and dateStyle is not, type defaults to time
  - ? if both dateStyle and timeStyle are set, type defaults to both

[P1-start f:convertDateTime constraints] If this tag is not nested inside a UIComponent custom action, or the UIComponent implementation class does not correctly implement ValueHolder, throw a JspException [P1-end]

#### **Description**

Locate the closest parent UIComponent custom action instance by calling

UIComponentClassicTagBase.getParentUIComponentClassicTagBase(). If the getCreated() method of this instance returns true, create, call createConverter() and register the returned Converter instance on the associated UIComponent.

[P1-start f:convertDateTime implementation requirements ]The implementation class for this action must meet the following requirements:

- ? Must extend javax.faces.webapp.ConverterELTag.
- ? The createConverter() method must:

- If binding is non-null, call <code>getValue()</code> on it to obtain a reference to the <code>Converter</code> instance. If there is no exception thrown, and <code>binding.getValue()</code> returned a non-null object that implements <code>javax.faces.convert.Converter</code>, it must then cast the returned instance to <code>javax.faces.convert.DateTimeConverter</code> and configure its properties based on the specified attributes for this custom action, and return the configured instance. If there was an exception thrown, rethrow the exception as a <code>JspException</code>.
- use the converterId if the converter instance could not be created from the binding attribute. Call the createConverter() method of the Application instance for this application, passing converter id "javax.faces.DateTime". If the <code>binding</code> attribute was also set, store the converter instance by calling binding.setValue(). It must then cast the returned instance to <code>javax.faces.convert.DateTimeConverter</code> and configure its properties based on the specified attributes for this custom action, and return the configured instance. If there was an exception thrown, rethrow the exception as a <code>JspException</code>.
- ? If the type attribute is not specified, it defaults as follows:
  - <sup>2</sup> If dateStyle is specified but timeStyle is not specified, default to date.
  - <sup>2</sup> If dateStyle is not specified but timeStyle is specified, default to time.
  - If both dateStyle and timeStyle are specified, default to both. [P1-end]

#### <f:convertNumber> 9.4.4

Register a NumberConverter instance on the UIComponent associated with the closest parent UIComponent custom action.

#### **Syntax**

```
<f:convertNumber
 [currencyCode="currencyCode"]
 [currencySymbol="currencySymbol"]
 [groupingUsed="{true|false}"]
 [locale="locale"]
 [maxFractionDigits="maxFractionDigits"]
  [maxIntegerDigits="maxIntegerDigits"]
  [minFractionDigits="minFractionDigits"]
  [minIntegerDigits="minIntegerDigits"]
  [pattern="pattern"]
  [type="{number|currency|percent}"]
  [binding="Value Expression"]/>
```

#### **Body Content**

empty.

#### **Attributes**

Name	Expr	Туре	Description
currenc yCode	VE	String	ISO 4217 currency code, applied only when formatting currencies.
currenc ySymbol	VE	String	Currency symbol, applied only when formatting currencies.
groupin gUsed	VE	boolean	Specifies whether formatted output will contain grouping separators.
integer Only	VE	boolean	Specifies whether only the integer part of the value will be parsed.
locale	VE	java.ut il.Loca le	Locale whose predefined styles for numbers are used during formatting or parsing. If not specified, the Locale returned by FacesContext.getViewRoot().getLocal e() will be used.
maxFrac tionDig its	VE	int	Maximum number of digits that will be formatted in the fractional portion of the output.
<pre>maxInte gerDigi ts</pre>	VE	int	Maximum number of digits that will be formatted in the integer portion of the output
minFrac tionDig its	VE	int	Minimum number of digits that will be formatted in the fractional portion of the output.
minInte gerDigi ts	VE	int	Minimum number of digits that will be formatted in the integer portion of the output.
pattern	VE	String	Custom formatting pattern which determines how the number string should be formatted and parsed.
type	VE	String	Specifies whether the value will be parsed and formatted as a number, currency, or percentage.
binding	VE	ValueEx pressio n	A ValueExpression expression that evaluates to an object that implements javax.faces.convert.Converter

#### Constraints

- ? Must be nested inside a UIComponent custom action whose component class implements ValueHolder, and whose value is a numeric wrapper class or primitive.
- If pattern is specified, the pattern syntax must use the pattern syntax specified by java.text.DecimalFormat.
- ? If pattern is not specified, formatting and parsing will be based on the specified type.

[P1-start f:convertNumber constraints] If this tag is not nested inside a UIComponent custom action, or the UIComponent implementation class does not correctly implement ValueHolder, throw a JspException. [P1-end]

#### Description

Locate the closest parent UIComponent custom action instance by calling UIComponentClassicTagBase.getParentUIComponentClassicTagBase(). If the getCreated() method of this instance returns true, create, call createConverter() and register the returned Converter instance on the associated UIComponent.

[P1-start f:convertNumber implementation] The implementation class for this action must meet the following requirements:

- ? Must extend javax.faces.webapp.ConverterELTag.
- ? The createConverter() method must:
- If binding is non-null, call binding.getValue() to obtain a reference to the Converter instance. If there is no exception thrown, and binding.getValue() returned a non-null object that implements javax.faces.convert.Converter, it must then cast the returned instance to javax.faces.convert.NumberConverter and configure its properties based on the specified attributes for this custom action, and return the configured instance. If there was an exception thrown, rethrow the exception as a JspException.
- use the converterId if the converter instance could not be created from the binding attribute. Call the createConverter() method of the Application instance for this application, passing converter id "javax.faces.Number". If the binding attribute was also set, store the converter instance by calling binding.setValue(). It must then cast the returned instance to javax.faces.convert.NumberConverter and configure its properties based on the specified attributes for this custom action, and return the configured instance. If there was an exception thrown, rethrow the exception as a JspException. [P1-end]

### 9.4.5 <f:converter>

Register a named Converter instance on the UIComponent associated with the closest parent UIComponent custom action.

#### **Syntax**

<f:converter converterId="converterId" binding="Value Expression"/>

#### **Body Content**

empty

#### **Attributes**

Name	Expr	Туре	Description
convert erId	VE	String	Converter identifier of the converter to be created.
binding	VE	ValueExpr ession	A ValueExpression expression that evaluates to an object that implements javax.faces.convert.Converter

#### **Constraints**

- 7 Must be nested inside a UIComponent custom action whose component class implements ValueHolder.
- ? converterId and/or binding must be specified.

[P1-start f:converter constraints] If this tag is not nested inside a UIComponent custom action, or the UIComponent implementation class does not correctly implement ValueHolder, throw a JspException. [P1-end]

#### Description

Locate the closest parent UIComponent custom action instance by calling

UIComponentClassicTagBase.getParentUIComponentClassicTagBase(). If the getCreated() method of this instance returns true, create, call createConverter() and register the returned Converter instance on the associated UIComponent.

[P1-start f:converter implementation] The implementation class for this action must meet the following requirements:

- ? Must extend javax.faces.webapp.ConverterJspTag.
- ? The createConverter() method must:
  - If binding is non-null, call binding.getValue() to obtain a reference to the Converter instance. If there is no exception thrown, and binding.getValue() returned a non-null object that implements javax.faces.convert.Converter, register it by calling setConverter(). If there was an exception thrown, rethrow the exception as a JspException.Use the converterId attribute if the converter instance could not be created from the binding attribute. If the converterId attribute is set, call the createConverter() method of the Application instance for this application, passing converter id specified by their converterId attribute. If the binding attribute was also set, store the converter instance by calling binding.setValue(). Register the converter instance by calling setConverter(). If there was an exception thrown, rethrow the exception as a JspException. [P1-end]

#### <f:facet> 9.4.6

Register a named facet (see Section 3.1.9 "Facet Management") on the UIComponent associated with the closest parent UIComponent custom action.

#### **Syntax**

<f:facet name="facet-name"/>

#### **Body Content**

JSP. However, only a single UIComponent custom action (and any related nested JSF custom actions) is allowed; no template text or other custom actions may be present.

#### **Attributes**

Name	Expr	Туре	Description
name	NONE	String	Name of the facet to be created

#### **Constraints**

- ? [P1-start f:facet constraints] Must be nested inside a UIComponent custom action.
- 2 Exactly one UIComponent custom action must be nested inside this custom action (although the nested component custom action could itself have nested children). [P1-end]

#### Description

Locate the closest parent UIComponent custom action instance by calling

UIComponentClassicTagBase.getParentUIComponentClassicTagBase(). If the associated component does not already have a facet with a name specified by this custom action's name attribute, create a facet with this name from the UIComponent custom action that is nested within this custom action.

[P1-start f:facet implementation] The implementation class must be, or extend, javax.faces.webapp.FacetTag. [P1-end]

## 9.4.7 <f:loadBundle>

Load a resource bundle localized for the locale of the current view, and expose it (as a Map) in the request attributes for the current request.

#### **Syntax**

<f:loadBundle basename="resource-bundle-name" var="attributeKey"/>

#### **Body Content**

empty

#### **Attributes**

Name	Expr	Туре	Description
basenam e	VE	String	Base name of the resource bundle to be loaded.
var	NONE	String	Name of a request scope attribute under which the resource bundle will be exposed as a Map.

#### **Constraints**

P1-start f:loadBundle constraints] Must be nested inside an <f:view> custom action. [P1-end]

#### **Description**

Load the resource bundle specified by the basename attribute, localized for the Locale of the UIViewRoot component of the current view, and expose its key-values pairs as a Map under the attribute key specified by the var attribute. In this way, value binding expressions may be used to conveniently retrieve localized values. If the named bundle is not found, throw JspException.

If the get () method for the Map instance exposed by this custom action is passed a key value that is not present (that is, there is no underlying resource value for that key), the literal string "???foo???" (where "foo" is replaced by the key the String representation of the key that was requested) must be returned, rather than the standard Map contract return value of null.

#### <f:param> 9.4.8

Add a child UIParameter component to the UIComponent associated with the closest parent UIComponent custom action.

#### **Syntax**

#### Syntax 1: Unnamed value

```
<f:param [id="componentIdOrImmediateExpression"] value="parameter-value"</pre>
  [binding="componentReference"]/>
```

#### Syntax 2: Named value

```
<f:param [id="componentIdOrImmediateExpression"]
  [binding="componentReference"]
 name="parameter-name" value="parameter-value"/>
```

#### **Body Content**

empty.

#### **Attributes**

Name	Expr	Туре	Description
binding	VE	ValueExpr ession	ValueExpression expression to a backing bean property bound to the component instance for the UIComponent created by this custom action
id	NONE	String	Component identifier of a UIParameter component
name	VE	String	Name of the parameter to be set
value	VE	String	Value of the parameter to be set

#### **Constraints**

P1-start f:param constraints] Must be nested inside a UIComponent custom action. [P1-end]

#### Description

Locate the closest parent UIComponent custom action instance by calling

UIComponentClassicTagBase.getParentUIComponentClassicTagBase(). If the getCreated() method of this instance returns true, create a new UIParameter component, and attach it as a child of the associated UIComponent. It is up to the parent UIComponent to determine how it will handle its UIParameter children.

[P1-start f:param implementation] The implementation class for this action must meet the following requirements:

- ? Must extend javax.faces.UIComponentELTag.
- ? The getComponentType() method must return "Parameter".
- ? The getRendererType() method must return null. [P1-end]

# 9.4.9 <f:phaseListener>

Register a PhaseListener instance on the UIViewRoot associated with the closest parent UIViewRoot custom action.

#### **Syntax**

<f:phaseListener type="fully-qualified-classname" binding="Value expression"/>

#### **Body Content**

empty.

#### **Attributes**

Name	Expr	Туре	Description
type	VE	String	Fully qualified Java class name of an PhaseListener to be created and registered
binding	VE	ValueEx pressio n	A ValueExpression expression that evaluates to an object that implements javax.faces.event.PhaseListener

#### **Constraints**

- ? [P1-start f:phaseListener constraints] Must be nested inside a UIViewRoot custom action.
- ? The specified listener class must implement javax.faces.event.PhaseListener.
- ? type and/or binding must be specified. [P1-end]

#### Description

Locate the one and only UIViewRoot custom action instance by walking up the tag tree until you find a UIComponentTagBase instance that has no parent. If the getCreated() method of this instance returns true, check the <code>binding</code> attribute.

If binding is set, call binding.getValue() to obtain a reference to the PhaseListener instance. If there is no exception thrown, and binding.getValue() returned a non-null object that implements javax.faces.event.PhaseListener, register it by calling addPhaseListener(). If there was an exception thrown, rethrow the exception as a JspException.

If the listener instance could not be created, check the type attribute. If the type attribute is set, instantiate an instance of the specified class, and register it by calling addPhaseListener(). If the binding attribute was also set, store the listener instance by calling binding.setValue(). If there was an exception thrown, rethrow the exception as a JspException.

#### <f:selectItem> 9.4.10

Add a child UISelectItem component to the UIComponent associated with the closest parent UIComponent custom action.

#### **Syntax**

#### Syntax 1: Directly Specified Value

```
<f:selectItem [id="componentIdOrImmediateExpression"]</pre>
  [binding="componentReference"]
  [itemDisabled="{true|false}"]
  itemValue="itemValue"
  itemLabel="itemLabel"
  [itemDescription="itemDescription"]/>
```

## Syntax 2: Indirectly Specified Value

```
<f:selectItem [id="componentIdOrImmediateExpression"]</pre>
  [binding="componentReference"]
  value="selectItemValue"/>
```

#### **Body Content**

empty

#### **Attributes**

Name	Expr	Туре	Description
binding	VE	ValueEx pressio n	ValueExpression expression to a backing bean property bound to the component instance for the UIComponent created by this custom action.
id	NONE	String	Component identifier of a UISelectItem component.
itemDes criptio n	VE	String	Description of this option (for use in development tools).
itemDisab led	VE	boolean	Flag indicating whether the option created by this component is disabled.
itemLabel	VE	String	Label to be displayed to the user for this option.
itemValue	VE	Object	Value to be returned to the server if this option is selected by the user.
value	VE	javax.faces .model.Sel ectItem	Value binding pointing at a SelectItem instance containing the information for this option.
escape	VE	boolean	ValueExpression pointing to a boolean that tells whether or not the label of this selectItem should be escaped per HTML rules. Default is true.

#### **Constraints**

? [P1-start f:selectItem constraints] Must be nested inside a UIComponent custom action that creates a UISelectMany or UISelectOne component instance.[P1-end]

#### Description

Locate the closest parent UIComponent custom action instance by calling UIComponentClassicTagBase.getParentUIComponentClassicTagBase(). If the getCreated() method of this instance returns true, create a new UISelectItem component, and attach it as a child of the associated UIComponent.

[P1-start f:selectItem implementation] The implementation class for this action must meet the following requirements:

- ? Must extend javax.faces.UIComponentELTag.
- ? The getComponentType() method must return "SelectItem".
- ? The getRendererType() method must return null.[P1-end]

#### 9.4.11 <f:selectItems>

Add a child UISelectItems component to the UIComponent associated with the closest parent UIComponent custom action.

#### **Syntax**

```
<f:selectItems [id="componentIdOrImmediateExpression"]</pre>
  [binding="componentReference"]
  value="selectItemsValue"/>
```

#### **Body Content**

empty

#### **Attributes**

Name	Expr	Туре	Description
binding	VE	ValueEx pressio n	ValueExpression expression to a backing bean property bound to the component instance for the UIComponent created by this custom action.
id	NONE	String	Component identifier of a UISelectItem component.
value	VE	javax.faces .model.Sel ectItem, see description for specific details	Value binding expression pointing at one of the following instances:  1. an individual javax.faces.model.SelectItem  2. a java language array of javax.faces.model.SelectItem  3. a java.util.Collection of javax.faces.model.SelectItem  4. A java.util.Map where the keys are converted to Strings and used as labels, and the corresponding values are converted to Strings and used as values for newly created javax.faces.model.SelectItem instances. The instances are created in the order of the iterator over the keys provided by the Map.

#### **Constraints**

7 Must be nested inside a UIComponent custom action that creates a UISelectMany or UISelectOne component instance.

#### **Description**

Locate the closest parent UIComponent custom action instance by calling UIComponentClassicTagBase.getParentUIComponentClassicTagBase(). If the getCreated() method of this instance returns true, create a new UISelectItems component, and attach it as a child of the associated UIComponent.

[P1-start f:selectItems implementation] The implementation class for this action must meet the following requirements:

- ? Must extend javax.faces.UIComponentELTag.
- ? The getComponentType() method must return "javax.faces.SelectItems".
- ? The getRendererType() method must return null. [P1-end]

# 9.4.12 <f:setPropertyActionListener>

Tag implementation that creates a special ActionListener instance and registers it on the ActionSource associated with our most immediate surrounding instance of a tag whose implementation class is a subclass of UIComponentTag. This tag creates no output to the page currently being created. This tag is useful for pushing a specific value into a managed bean on page submit.

#### **Syntax**

<f:setPropertyActionListener target="Value Expression" value="value Expression"/>

#### **Body Content**

empty.

#### **Attributes**

Name	Expr	Туре	Description
value	VE	ValueEx pressio n	The ValueExpression from which the value is taken.
target	VE	ValueEx pressio n	The ValueExpression into which the evaluated value from the "value" attribute is stored when the listener executes.

#### **Constraints**

- ? Must be nested inside a UIComponent custom action.
- The corresponding UIComponent implementation class must implement ActionSource, and therefore define a public addActionListener() method that accepts an ActionListener parameter.
- ? The tag implementation must only create and register the ActionListener instance the first time the component for this tag is created
- ? When the listener executes:
  - ? Call getValue() on the "value" ValueExpression.
  - If value of the "value" expression is null, call setValue() on the "target" ValueExpression with the null value.
  - If the value of the "value" expression is not null, call getType () on the "value" and "target" ValueExpressions to determine their property types.
  - Coerce the value of the "value" expression to the "target" expression value type following the Expression Language coercion rules. Call setValue() on the "target" ValueExpression with the resulting value.
  - <sup>7</sup> If either conversion or the execution of setValue() fails throw an AbortProcessingException.
- ? This tag creates no output to the page currently being created. It is used solely for the side effect of ActionListener creation and addition.

[P1-start f:setPropertyActionListener constraints] If this tag is not nested inside a UIComponent custom action, or the UIComponent implementation class does not correctly implement ActionSource, or the specified listener class does not implement javax.faces.event.ActionListener, throw a JspException. [P1-end]

#### Description

Locate the closest parent UIComponent custom action instance by calling UIComponentClassicTagBase.getParentUIComponentClassicTagBase(). If the getCreated() method of this instance returns true return SKIP BODY.

Create an instance of ActionListener that implements StateHolder and stores the target and value ValueExpression instances as instance variables included in the state saving contract. The processAction() method of the listener must call getValue() on the value ValueExpression and convert the value before passing the result to a call to setValue() on the target ValueExpression.

## 9.4.13 <f:subview>

Container action for all JSF core and component custom actions used on a nested page included via <jsp:include> or any custom action that dynamically includes another page from the same web application, such as JSTL's <c:import>.

#### **Syntax**

#### **Body Content**

JSP. May contain any combination of template text, other JSF custom actions, and custom actions from other custom tag libraries.

#### **Attributes**

Name	Expr	Туре	Description
binding	VE	ValueEx pressio n	ValueExpression expression to a backing bean property bound to the component instance for the UIComponent created by this custom action.
id	NONE	String	$Component\ identifier\ of\ a\ {\tt UINamingContainer}\\ component$
rendere d	VE	Boolean	Whether or not this subview should be rendered.

#### Constraints

- P1-start f:subview constraints] Must be nested inside a <f:view> custom action (although this custom action might be in a page that is including the page containing the <f:subview> custom action.
- ? Must not contain an <f:view> custom action.
- Must have an id attribute whose value is unique within the scope of the parent naming container. If this constraint is not met, the action taken regarding id uniqueness in section Section 9.3 "UIComponent Custom Action Implementation Requirements" must be taken
- May be placed in a parent page (with <jsp:include> or <c:import> nested inside), or within the nested page.
  [P1-end]

#### **Description**

Locate the closest parent UIComponent custom action instance by calling UIComponentClassicTagBase.getParentUIComponentClassicTagBase(). If the getCreated() method of this instance returns true, create a new UINamingContainer component, and attach it as a child of the

associated UIComponent. Such a component provides a scope within which child component identifiers must still be unique, but allows child components to have the same simple identifier as child components nested in some other naming container. This is useful in several scenarios:

```
"main.jsp"
<f:view>
  <c:import url="foo.jsp"/>
  <c:import url="bar.jsp"/>
</f:view>
"foo.jsp"
<f:subview id="aaa">
  ... components and other content ...
</f:subview>
"bar.jsp"
<f:subview id="bbb">
  ... components and other content ...
</f:subview>
```

In this scenario, <f:subview> custom actions in imported pages establish a naming scope for components within those pages. Identifiers for <f:subview> custom actions nested in a single <f:view> custom action must be unique, but it is difficult for the page author (and impossible for the JSP page compiler) to enforce this restriction.

```
"main.jsp"
<f:view>
  <f:subview id="aaa">
   <c:import url="foo.jsp"/>
  </f:subview>
  <f:subview id="bbb">
   <c:import url="bar.jsp"/>
  </f:subview>
</f:view>
"foo.jsp"
... components and other content ...
"bar.jsp"
... components and other content ...
```

In this scenario, the <f:subview> custom actions are in the including page, rather than the included page. As in the previous scenario, the "id" values of the two subviews must be unique; but it is much easier to verify using this style.

It is also possible to use this approach to include the same page more than once, but maintain unique identifiers:

In all of the above examples, note that foo.jsp and bar.jsp may not contain <f:view>.

The implementation class for this action must meet the following requirements:

- ? [P1-start f:subview implementation] Must extend javax.faces.UIComponentELTag.
- ? The getComponentType() method must return "NamingContainer".
- ? The getRendererType() method must return null. [P1-end]

#### 9.4.14 <f:validateDoubleRange>

Register a DoubleRangeValidator instance on the UIComponent associated with the closest parent UIComponent custom action.

#### **Syntax**

#### Syntax 1: Maximum only specified

<f:validateDoubleRange maximum="543.21" binding="VB Expression"/>

#### Syntax 2: Minimum only specified

<f:validateDoubleRange minimum="123.45" binding="VB Expression"/>

#### Syntax 3: Both maximum and minimum are specified

<f:validateDoubleRange maximum="543.21" minimum="123.45" binding="VB Expression"/>

#### **Body Content**

empty.

#### **Attributes**

Name	Expr	Туре	Description
maximum	VE	double	Maximum value allowed for this component
minimum	VE	double	Minimum value allowed for this component
binding	VE	ValueEx pressio n	A ValueExpression expression that evaluates to an object that implements javax.faces.convert.Validator
for	VE	ValueEx pressio n	A ValueExpression expression that evaluates to String referring to the value of one of the exposed attached objects within the composite component inside of which this tag is nested.

#### **Constraints**

- Must be nested inside a EditableValueHolder custom action whose value is (or is convertible to) a double.
- Must specify either the maximum attribute, the minimum attribute, or both.
- <sup>7</sup> If both limits are specified, the maximum limit must be greater than the minimum limit.

[P1-start f:validateDoubleRange constraints] If this tag is not nested inside a UIComponent custom action, or the UIComponent implementation class does not correctly implement EditableValueHolder throw a JspException. [P1-end]

#### Description

Locate the closest parent UIComponent custom action instance by calling

UIComponentClassicTagBase.getParentUIComponentClassicTagBase(). If the getCreated() method of this instance returns true, create, call createValidator() and register the returned Validator instance on the associated UIComponent.

[P1-start f:validateDoubleRange implementation] The implementation class for this action must meet the following requirements:

- ? Must extend javax.faces.webapp.ValidatorELTag.
- ? The createValidator() method must:
  - If binding is non-null, create a ValueBinding by invoking Application.createValueExpression() with binding as the expression argument, and Validator.class as the expectedType argument.use the ValueBinding to obtain a reference to the Validator instance. If there is no exception thrown, and ValueExpression.getValue() returned a non-null object that implements javax.faces.validator.Validator, it must then cast the returned instance to javax.faces.validator.DoubleRangeValidator and configure its properties based on the specified attributes for this custom action, and return the configured instance. If there was an exception thrown, rethrow the exception as a JspException.
- use the validatorId if the validator instance could not be created from the binding attribute. Call the createValidator() method of the Application instance for this application, passing validator id "javax.faces.DoubleRange". If the binding attribute was also set, evaluate the expression into a ValueExpression and store the validator instance by calling setValue() on the ValueExpression. It must then cast the returned instance to javax.faces.validator.DoubleRangeValidator and configure its properties based on the specified attributes for this custom action, and return the configured instance. If there was an exception thrown, rethrow the exception as a JspException. [P1-end]

# 9.4.15 <f:validateLength>

Register a LengthValidator instance on the UIComponent associated with the closest parent UIComponent custom action.

#### **Syntax**

#### Syntax 1: Maximum length only specified

<f:validateLength maximum="10" binding="VB Expression"/>

#### Syntax 2: Minimum only specified

<f:validateLength minimum="1" binding="VB Expression"/>

#### Syntax 3: Both maximum and minimum are specified

<f:validateLength maximum="10" minimum="1" binding="VB Expression"/>

#### **Body Content**

empty.

#### **Attributes**

Name	Expr	Туре	Description
maximum	VE	double	Maximum value allowed for this component
minimum	VE	double	Minimum value allowed for this component
binding	VE	ValueEx pressio n	A ValueExpression expression that evaluates to an object that implements javax.faces.convert.Validator

#### **Constraints**

- ? Must be nested inside a EditableValueHolder custom action whose value is (or is convertible to) a double.
- ? Must specify either the maximum attribute, the minimum attribute, or both.
- 7 If both limits are specified, the maximum limit must be greater than the minimum limit.

[P1-start f:validateDoubleRange constraints] If this tag is not nested inside a UIComponent custom action, or the UIComponent implementation class does not correctly implement EditableValueHolder throw a JspException. [P1-end]

#### Description

Locate the closest parent UIComponent custom action instance by calling

UIComponentClassicTagBase.getParentUIComponentClassicTagBase(). If the getCreated() method of this instance returns true, create, call createValidator() and register the returned Validator instance on the associated UIComponent.

[P1-start f:validateDoubleRange implementation] The implementation class for this action must meet the following requirements:

- ? Must extend javax.faces.webapp.ValidatorELTag.
- ? The createValidator() method must:

- If binding is non-null, create a ValueBinding by invoking Application.createValueExpression() with binding as the expression argument, and Validator.class as the expectedType argument.use the ValueBinding to obtain a reference to the Validator instance. If there is no exception thrown, and ValueExpression.getValue() returned a non-null object that implements javax.faces.validator.Validator, it must then cast the returned instance to javax.faces.validator.DoubleRangeValidator and configure its properties based on the specified attributes for this custom action, and return the configured instance. If there was an exception thrown, rethrow the exception as a JspException.
- use the validatorId if the validator instance could not be created from the binding attribute. Call the createValidator() method of the Application instance for this application, passing validator id "javax.faces.DoubleRange". If the binding attribute was also set, evaluate the expression into a ValueExpression and store the validator instance by calling setValue() on the ValueExpression. It must then cast the returned instance to javax.faces.validator.DoubleRangeValidator and configure its properties based on the specified attributes for this custom action, and return the configured instance. If there was an exception thrown, rethrow the exception as a JspException. [P1-end]

#### <f:validateRegex> 9.4.16

Register a RegexValidator instance on the UIComponent associated with the closest parent UIComponent custom action.

#### **Syntax**

<f:validateRegex pattern="a\*b"/>

#### **Body Content**

empty.

#### **Attributes**

Name	Expr	Туре	Description
pattern	VE	String	The string to be interpreted as a java.util.regex.Pattern
binding	VE	ValueEx pressio n	A ValueExpression expression that evaluates to an object that implements javax.faces.convert.Validator

#### **Constraints**

- Must be nested inside a Editable Value Holder custom action whose value is a String.
- ? Must specify either the pattern attribute.

[P1-start f:validateLength constraints] If this tag is not nested inside a UIComponent custom action, or the UIComponent implementation class does not correctly implement EditableValueHolder, throw a JspException. [P1-end]

#### Description

Locate the closest parent UIComponent custom action instance by calling UIComponentClassicTagBase.getParentUIComponentClassicTagBase(). If the getCreated() method of this instance returns true, create, call createValidator() and register the returned Validator instance on the associated UIComponent.

[P1-start f:validateLength implementation] The implementation class for this action must meet the following requirements:

- ? Must extend javax.faces.webapp.ValidatorELTag.
- ? The createValidator() method must:
  - 7 If binding is non-null, create a ValueExpression by invoking Application.createValueExpression() with binding as the expression argument, and Validator.class as the expectedType argument.use the ValueExpression to obtain a reference to the Validator instance. If there is no exception thrown, and ValueExpression.getValue() returned a non-null object that implements javax.faces.validator.Validator, it must then cast the returned instance to javax.faces.validator.ReqexValidator and configure its properties based on the specified attributes for this custom action, and return the configured instance. If there was an exception thrown, rethrow the exception as a JspException.
  - ve use the validatorId if the validator instance could not be created from the binding attribute. Call the createValidator() method of the Application instance for this application, passing validator id "javax.faces.RegularExpression". If the binding attribute was also set, evaluate the expression into a ValueExpression and store the validator instance by calling setValue() on the ValueExpression. It must then cast the returned instance to javax.faces.validator.RegexValidator and configure its properties based on the specified attributes for this custom action, and return the configured instance. If there was an exception thrown, rethrow the exception as a JspException.[P1-end]

# 9.4.17 <f:validateLongRange>

Register a LongRangeValidator instance on the UIComponent associated with the closest parent UIComponent custom action.

#### **Syntax**

#### Syntax 1: Maximum only specified

<f:validateLongRange maximum="543" binding="VB Expression"/>

#### Syntax 2: Minimum only specified

<f:validateLongRange minimum="123" binding="VB Expression"/>

### Syntax 3: Both maximum and minimum are specified

<f:validateLongRange maximum="543" minimum="123" binding="VB Expression"/>

#### **Body Content**

empty.

#### **Attributes**

Name	Expr	Туре	Description
maximum	VE	long	Maximum value allowed for this component
minimum	VE	long	Minimum value allowed for this component
binding	VE	ValueEx pressio n	A ValueExpression expression that evaluates to an object that implements javax.faces.convert.Validator

#### **Constraints**

- Must be nested inside a EditableValueHolder custom action whose value is (or is convertible to) a long.
- ? Must specify either the maximum attribute, the minimum attribute, or both.
- If both limits are specified, the maximum limit must be greater than the minimum limit.

[P1-start f:validateLongeRange constraints] If this tag is not nested inside a UIComponent custom action, or the UIComponent implementation class does not correctly implement EditableValueHolder, throw a JspException. [P1-end]

#### Description

Locate the closest parent UIComponent custom action instance by calling

 $\label{thm:componentClassicTagBase.getParentUIComponentClassicTagBase(). If the \ getCreated() \\ method \ of this instance \ returns \ true, \ create, \ call \ createValidator() \ and \ register \ the \ returned \ Validator \ instance \ on the \ associated \ UIComponent.$ 

The implementation class for this action must meet the following requirements:

- ? Must extend javax.faces.webapp.ValidatorELTag.
- ? The createValidator() method must:

- If binding is non-null, create a ValueExpression by invoking Application.createValueExpression() with binding as the expression argument, and Validator.class as the expectedType argument. Use the ValueExpression to obtain a reference to the Validator instance. If there is no exception thrown, and ValueExpression.getValue() returned a non-null object that implements javax.faces.validator.Validator, it must then cast the returned instance to javax.faces.validator.LongRangeValidator and configure its properties based on the specified attributes for this custom action, and return the configured instance. If there was an exception thrown, rethrow the exception as a JspException.
- use the validatorId if the validator instance could not be created from the binding attribute. Call the createValidator() method of the Application instance for this application, passing validator id "javax.faces.LongRange". If the binding attribute was also set, evaluate the expression into a ValueExpression and store the validator instance by calling setValue() on the ValueExpression. It must then cast the returned instance to javax.faces.validator.LongRangeValidator and configure its properties based on the specified attributes for this custom action, and return the configured instance. If there was an exception thrown, rethrow the exception as a JspException.

## 9.4.18 <f:validator>

Register a named Validator instance on the UIComponent associated with the closest parent UIComponent custom action.

#### **Syntax**

<f:validator validatorId="validatorId" binding="VB Expression"/>

#### **Body Content**

empty

#### **Attributes**

Name	Expr	Туре	Description
validat orId	VE	String	Validator identifier of the validator to be created.
binding	VE	ValueEx pressio n	A ValueExpression expression that evaluates to an object that implements javax.faces.convert.Validator

#### **Constraints**

- Must be nested inside a UIComponent custom action whose component class implements EditableValueHolder.
- ? validatorId and/or binding must be specified.

[P1-start f:validator constraints 2] If this tag is not nested inside a UIComponent custom action, or the UIComponent implementation class does not correctly implement EditableValueHolder throw a JspException. [P1-end]

#### Description

Locate the closest parent UIComponent custom action instance by calling UIComponentClassicTagBase.getParentUIComponentClassicTagBase(). If the getCreated() method of this instance returns true, create, call createValidator() and register the returned Validator instance on the associated UIComponent.

The implementation class for this action must meet the following requirements:

- ? Must extend javax.faces.webapp.ValidatorJspTag.
- ? The createValidator() method must:
  - If binding is non-null, call binding.getValue() to obtain a reference to the Validator instance. If there is no exception thrown, and binding.getValue() returned a non-null object that implements javax.faces.validator.Validator, register it by calling addValidator(). If there was an exception thrown, rethrow the exception as a JspException.
  - use the validatorId attribute if the validator instance could not be created from the binding attribute. If the validatorId attribute is set, call the createValidator() method of the Application instance for this application, passing validator id specified by their validatorId attribute. If the binding attribute was also set, store the validator instance by calling binding.setValue(). Register the validator instance by calling addValidator(). If there was an exception thrown, rethrow the exception as a JspException.

#### <f:valueChangeListener> 9.4.19

Register a ValueChangeListener instance on the UIComponent associated with the closest parent UIComponent custom action.

#### **Syntax**

<f:valueChangeListener type="fully-qualified-classname" binding="VB Expression"/>

#### **Body Content**

empty.

#### **Attributes**

Name	Expr	Туре	Description
type	VE	String	Fully qualified Java class name of a ValueChangeListener to be created and registered
binding	VE	ValueEx pressio n	A ValueExpression expression that evaluates to an object that implements javax.faces.event.ValueChangeListen er

#### **Constraints**

- Must be nested inside a UIComponent custom action.
- The corresponding UIComponent implementation class must implement EditableValueHolder, and therefore define a public addValueChangeListener() method that accepts an ValueChangeListener parameter.
- The specified listener class must implement javax.faces.event.ValueChangeListener.
- type and/or binding must be specified.

[P1-start f:valueChangeListener constraints] If this tag is not nested inside a UIComponent custom action, or the UIComponent implementation class does not correctly implement EditableValueHolder, or the specified listener class does not implement javax.faces.event.ValueChangeListener, throw a JspException. [P1-end] Note that if the binding attribute is used, the scope of the ValueExpression must be chosen carefully so as not to introduce undesireable results. In general, when using the binding attribute, do not point to beans in request or narrower scope.

#### **Description**

Locate the closest parent UIComponent custom action instance by calling UIComponentClassicTagBase.getParentUIComponentClassicTagBase(). If the getCreated() method of this instance returns true, check the binding attribute.

If binding is non-null, call binding.getValue() to obtain a reference to the ValueChangeListener instance. If there is no exception thrown, and ValueExpression.getValue() returned a non-null object that implements javax.faces.event.ValueChangeListener, register it by calling addValueChangeListener(). If there was an exception thrown, rethrow the exception as a JspException.

If the listener instance could not be created, check the type attribute. If the type attribute is set, instantiate an instance of the specified class, and register it by calling addValueChangeListener(). If the binding attribute was also set, store the listener instance by calling binding.setValue(). If there was an exception thrown, rethrow the exception as a JspException.

As an alternative to using the <code>binding</code> and/or <code>type</code> attributes, you may also register a method in a backing bean class to receive <code>ValueChangeEvent</code> notifications, by using the <code>valueChangeListener</code> attribute on the corresponding <code>UIComponent</code> custom action.instantiate an instance of the specified class, and register it by calling <code>addValueChangeListener()</code>.

#### 9.4.20 <f:verbatim>

Register a child UIOutput instance on the UIComponent associated with the closest parent UIComponent custom action which renders nested body content.

#### **Syntax**

<f:verbatim [escape="{true|false}" rendered="{true|false"]/>

#### **Body Content**

JSP. However, no UIComponent custom actions, or custom actions from the JSF Core Tag Library, may be nested inside this custom action.

#### **Attributes**

Name	Expr	Туре	Description
escape	VE	boolean	If true, generated markup is escaped in a manner appropriate for the markup language being rendered. Default value is false.
rendere d	VE	boolean	Flag indicating whether or not this component should be rendered (during Render Response Phase), or processed on any subsequent form submit. Default value is true.

#### **Constraints**

P1-start f:verbatim constraints] Must be implemented as a UIComponentBodyTag.[P1-end]

#### Description

Locate the closest parent UIComponent custom action instance by calling

 ${\tt UIComponentClassicTagBase.getParentUIComponentClassicTagBase ().} \ If \ the \ {\tt getCreated ()}$ method of this instance returns true, creates a new UIOutput component, and add it as a child of the UIComponent associated with the located instance. The rendererType property of this UIOutput component must be set to "javax.faces.Text", and the transient property must be set to true. Also, the value (or value binding, if it is an expression) of the escape attribute must be passed on to the renderer as the value the escape attribute on the UIOutput component.

## 9.4.21 <f:view>

Container for all JSF core and component custom actions used on a page.

#### **Syntax**

#### **Body Content**

JSP. May contain any combination of template text, other JSF custom actions, and custom actions from other custom tag libraries.

#### **Attributes**

Name	Expr	Туре	Description
renderKitId	VE	String	The identifier for the render kit to use for rendering this page.
locale	VE	String or Locale	Name of a Locale to use for localizing this page (such as en_uk), or value binding expression that returns a Locale instance
beforePhase	ME	String	MethodExpression expression that points to a method whose signature is that of javax.faces.event.PhaseListener.beforePhase()
afterPhase	ME	String	MethodExpression expression that points to a method whose signature is that of javax.faces.event.PhaseListener.afterPhase()

#### **Constraints**

- <sup>2</sup> [P1-start f:view constraints] Any JSP-created response using actions from the JSF Core Tag Library, as well as actions extending javax.faces.webapp.UIComponentELTag from other tag libraries, must be nested inside an occurrence of the <f:view> action.
- JSP page fragments included via the standard <%@ include %> directive need not have their JSF actions embedded in a <f:view> action, because the included template text and custom actions will be processed as part of the outer page as it is compiled, and the <f:view> action on the outer page will meet the nesting requirement.
- If the renderKitId attribute is present, its value is stored in UIViewRoot. If the renderKitId attribute is not present, then the default render kit identifier as returned by Application.getDefaultRenderKitId() is stored in UIViewRoot if it is not null. Otherwise, the render kit identifier as specified by the constant RenderKitFactory.HTML\_BASIC\_RENDER\_KIT is stored in UIViewRoot. Specifying a renderKitId for the current view also affects all subsequent views, unless overridden by another use of the renderKitId attribute. Please refer to Section 7.6 "ViewHandler" for more information.
- If the locale attribute is present, its value overrides the Locale stored in UIViewRoot, normally set by the ViewHandler, and the doStartTag() method must store it by calling UIViewRoot.setLocale().

7 The doStartTag() method must call javax.servlet.jsp.jstl.core.Config.set(), passing the ServletRequest instance for this request, the constant javax.servlet.jsp.jstl.core.Config.FMT LOCALE, and the Locale returned by calling UIViewRoot.getLocale().[P1-end]

#### Description

Provides the JSF implementation a convenient place to perform state saving during the render response phase of the request processing lifecycle, if the implementation elects to save state as part of the response.

The implementation class for this action must meet the following requirements:

- ? Must extend javax.faces.UIComponentELTag.
- ? The getComponentType() method must return "ViewRoot".
- ? The getRendererType() method must return null.

Please refer to the javadocs for javax.faces.application.StateManager for details on what the tag handler for this tag must do to implement state saving.

# 9.5 Standard HTML RenderKit Tag Library

All JSF implementations must provide a tag library containing actions that correspond to each valid combination of a supported component class (see Chapter 4 "Standard User Interface Components") and a Renderer from the Standard HTML RenderKit (see Section 8.6 "Standard HTML RenderKit Implementation") that supports that component type. [P1-start html\_basic taglib requirements] The tag library descriptor for this tag library must meet the following requirements:

- Must declare a tag library version (<tlib-version>) value of 1.2.
- ? Must declare a URI (<uri>) value of http://java.sun.com/jsf/html.
- Must be included in the META-INF directory of a JAR file containing the corresponding implementation classes, suitable for inclusion with a web application, such that the tag library descriptor will be located automatically by the algorithm described in Section 7.3 of the *JavaServer Pages Specification* (version 1.2).[P1-end]

[P1-start html\_basic return values] The custom actions defined in this tag library must specify the following return values for the getComponentType() and getRendererType() methods, respectively:.

TABLE 9-2 Standard HTML RenderKit Tag Library

getComponentType()	getRendererType()	custom action name	
javax.faces.Column	(null)*	column	
javax.faces.HtmlCommand Button	javax.faces.Button	commandButton	
javax.faces.HtmlCommand Link	javax.faces.Link	commandLink	
javax.faces.HtmlDataTable	javax.faces.Table	dataTable	
javax.faces.HtmlForm	javax.faces.Form	form	
javax.faces.HtmlGraphicIm age	javax.faces.Image	graphicImage	
javax.faces.HtmlInputHidd en	javax.faces.Hidden	inputHidden	
javax.faces.HtmlInputSecre t	javax.faces.Secret	inputSecret	
javax.faces.HtmlInputText	javax.faces.Text	inputText	
javax.faces.HtmlInputTexta rea	javax.faces.Textarea	inputTextarea	
javax.faces.HtmlMessage	javax.faces.Message	message	
javax.faces.HtmlMessages	javax.faces.Messages	messages	
javax.faces.HtmlOutputFor mat	javax.faces.Format	outputFormat	
javax.faces.HtmlOutputLab el	javax.faces.Label	outputLabel	
javax.faces.HtmlOutputLin k	javax.faces.Link	outputLink	
javax.faces.Output	javax.faces.Body	body	
javax.faces.Output	javax.faces.Head	head	
javax.faces.Output	javax.faces.resource.Script	outputScript	

**TABLE 9-2** Standard HTML RenderKit Tag Library

getComponentType()	getRendererType()	custom action name
javax.faces.Output	javax.faces.resource.Styles heet	outputStylesheet
javax.faces.HtmlOutputTex t	javax.faces.Text	outputText
javax.faces.HtmlPanelGrid	javax.faces.Grid	panelGrid
javax.faces.HtmlPanelGrou p	javax.faces.Group	panelGroup
javax.faces.HtmlSelectBool eanCheckbox	javax.faces.Checkbox	selectBooleanCheckbox
javax.faces.HtmlSelectMan yCheckbox	javax.faces.Checkbox	selectManyCheckbox
javax.faces.HtmlSelectMan yListbox	javax.faces.Listbox	selectManyListbox
javax.faces.HtmlSelectMan yMenu	javax.faces.Menu	selectManyMenu
javax.faces.HtmlSelectOne Listbox	javax.faces.Listbox	selectOneListbox
javax.faces.HtmlSelectOne Menu	javax.faces.Menu	selectOneMenu
javax.faces.HtmlSelectOne Radio	javax.faces.Radio	selectOneRadio

<sup>\*</sup> This component has no associated Renderer, so the getRendererType() method must return null instead of a renderer type

Note, to avoid confusion between JSP and Facelets, any Renderers that are only supported in Facelets are specified in Section 10.4.2 "Standard HTML RenderKit Tag Library".

[P1-end] [P1-start html\_basic taglibrary requirements 2] The tag library descriptor for this tag library (and the corresponding tag handler implementation classes) must meet the following requirements:

- The attributes for the tags, both in the TLD and in the associated tag handlers, must conform exactly to the type, name, and description given in the VDLDocs for the html basic tag library.
- If the type of the attribute is <code>javax.el.ValueExpression</code>, the TLD for the attribute must contain a <code>deferred-value</code> with a nested <code>deferred-value</code> with a nested <code>deferred-value</code> with a nested <code>deferred-value</code> as given in the VDLDocs. The JavaBeans setter method in the tag handler for the tag must be of type <code>javax.el.ValueExpression</code>.
- If the type of the attribute is <code>javax.el.MethodExpression</code>, the TLD for the attribute must contain a <code>deferred-method></code> with a nested <code>deferred-method></code> with a nested <code>deferred-method-signature></code>, inside of which is the method signature for that <code>MethodExpression</code>, as given in the VDLDocs. The actual name of the method in the signature declaration is immaterial and unspecified. The JavaBeans setter method in the tag handler for the tag must be of type <code>javax.el.MethodExpression</code>.
- Any attributes listed in the VDLDocs with a request-time value of true must specify an <rtexprvalue> of true in the TLD.
- The following action must be taken to handle the value of the converter property. If <code>isLiteralText()</code> on the converter property returns true, get the value of the property and treat it as a <code>converterId</code> by passing it as the argument to the <code>createConverter()</code> method of the <code>Application</code> instance for this webapp, then pass the created <code>Converter</code> to the <code>setConverter()</code> method of the component for this tag. If <code>isLiteralText()</code> on the <code>converter</code> property returns <code>false</code>, <code>call setValueExpression()</code> on the component, passing "converter" as the name of the <code>ValueExpression</code> and the <code>ValueExpression</code> instance as the value.

- For a non-null action attribute on custom actions related to ActionSource2 components (commandButton, commandLink), the setProperties() method of the tag handler implementation class must pass the value of the action attribute, which is a MethodExpression, to the component's setActionExpression() method.
- For other non-null attributes that correspond to MethodExpression attributes on the underlying components (actionListener, validator, valueChangeListener), the setProperties() method of the tag handler implementation class must store that instance as the value of the corresponding component property.
- For any non-null id, scope, or var attribute, the setProperties () method of the tag handler implementation class must simply set the value of the corresponding component attribute.
- 7 For all other non-null attributes, the setProperties () of the tag handler implementation class method must:
  - If the attribute.isLiteralText() returns true, set the corresponding attribute on the underlying component (after performing any necessary type conversion).
  - Otherwise, call the setValueExpression() method on the underlying component, passing the attribute name and the ValueExpression' instance as parameters.[P1-end]

# Facelets and its use in Web Applications

As of version 2 of this specification, JavaServer Faces implementations must support (although JSF-based applications need not utilize) using Facelets as the view declaration language for JSF pages. Facelets technology was created by JSR-252 EG Member Jacob Hookom.

# 10.1 Non-normative Background

To aid implementors in providing a spec compliant runtime for Facelets, this section provides a non-normative background to motivate the discussion of the Facelets feature. Facelets is a replacement for JSP that was designed from the outset with JSF in mind. New features introduced in version 2 and later are only exposed to page authors using Facelets. JSP is retained for backwards compatibility.

# 10.1.1 Differences between JSP and Facelets

Facelets was the first non-JSP view declaration language designed for JavaServer Faces. As such, Facelets was able to provide a simpler and more powerful programming model to JSF developers than that provided by JSP, largely by leveraging JSF as much as possible without carrying backwards compatibility with JSP. The following table lists some of the differences between Facelets and JSP

TABLE 10-1 Comparison of Facelets and JSP

Feature Name	JSP	Facelets	
Pages are compiled to	A Servlet that gets executed each time the page renders. The UIComponent hierarchy is built by the presence of custom tags in the page.	An abstract syntax tree that, when executed, builds a UIComponent hierarchy.	
Handling of tag attributes	All tag attributes must be declared in a TLD file. Conformance instances of components in a page with the expected attributes can be enforced with a taglibrary validator.	Tag attributes are completely dynamic and automatically map to properties, attributes and ValueExpressions on UIComponent instances	
Page templating	Not supported, must go outside of core JSP	Page templating is a core feature of Facelets	

**TABLE 10-1** Comparison of Facelets and JSP

Feature Name	JSP	Facelets	
Performance	Due to the common implementation technique of compiling a JSP page to a Servlet, performance can be slow	Facelets is simpler and faster than JSP	
EL Expressions	Expressions in template text cause unexpected behavior when used in JSP	Expressions in template text operate as expected.	
JCP Standard Yes, the specification is separate from the implementation for JSP		No, the specification is defined by and is one with the implementation.	

#### 10 1 2 Differences between Pre JSF 2.0 Facelets and Facelets in JSF 2.0

The work of taking a snapshot of a version of Facelets and producing the specification for Facelets in JSF 2.0 consists of extracting the parts of Facelets that are intended to be "public" and leaving the rest as implementation details. A decision was made early in this process to strive for backwards compatibility between the latest popular version of Facelets and Facelets in JSF 2.0. The sole determinant to backwards compatibility lies in the answer to the question, "is there any Java code in the application, or in libraries used by the application, that extends from or depends on any class in package com.sun.facelets and/or its sub-packages?"

- <sup>7</sup> If the answer to this question is "yes", Facelets in JSF 2.0 is not backwards compatibile with Facelets and such an application must continue to bundle the Facelets jar file along with the application, continue to set the Facelets  $configuration\ parameters,\ and\ also\ set\ the\ \verb"javax.faces.DISABLE"\ FACELET\ \texttt{JSF}\ VIEWHANDLER$ <context-param> to true. Please see Section 11.1.3 "Application Configuration Parameters" for details on this option. Any code that extends or depends on any class in package com.sun.facelets and/or its sub-packages must be modified to depend on the appropriate classes in package javax.faces.webapp.vdl and/or its subpackages.
- If the answer to this question is "no", Facelets in JSF 2.0 is backwards compatible with pre-JSF 2.0 Facelets and such an application must not continue to bundle the Facelets jar file along with the application, and must not continue to set the Facelets configuration parameters.

Thankfully, most applications that use Facelets fall into the latter category, or, if they fall in the former, their dependence will easily be migrated to the new public classes.

Facelets in JSF 2.0 provides tag libraries that are compatible with the following libraries already found in pre JSF 2.0 Facelets.

TABLE 10-2 Taglibs in pre JSF 2.0 Facelets that are available in Facelets in JSF 2.0

Common prefix	n prefix Namespace URI	
h	http://java.sun.com/jsf/html	
f	http://java.sun.com/jsf/core	
c	http://java.sun.com/jsp/jstl/core	
fn	http://java.sun.com/jsp/jstl/functions	
ui	http://java.sun.com/jsf/facelets	

Naturally, new features built on Facelets in JSF 2.0 are not available in pre JSF 2.0 Facelets and will only work in JSF 2.0 or later.

# 10.1.3 Resource Library Contracts Background

JSF defines a system called "resource library contracts" for applying facelet templates to an entire application in a reusable and interchangeable manner. The feature is built on top of the resource library facility described in Section 2.6.1.4 "Libraries of Localized and Versioned Resources". A configurable set of Facelet VDL views in the application will be able to declare themselves to be template-clients of any template in a resource library contract. Facelet VDL views in the application can also make use of resources contained in a resource library contract, but the feature has ample value when only used with templates.

### 10.1.3.1 Non-normative Example

Consider this resource library contract, called siteLayout.

```
siteLayout/
topNav_template.xhtml
leftNav_foo.xhtml
styles.css
script.js
background.png
```

This simple example takes advantage of several conventions built into the feature, most notably the default application of all available contracts in the application to all views in the application. It is possible to customize how resource library contracts are applied to the application, including using several different contracts in the same or different parts of the application. Such customizing is accomplished by including a <resource-library-contracts> element within the <application> element of the faces-config.xml (or similar) file. Because this example is designed with the convention in mind, it does not need a faces-config.xml file.

The siteLayout contract offers two templates: topNav\_template.xhtml and leftNav\_foo.xhtml. For discussion, these are known as "declared templates". When used by a template client, they will lay out the template client's contents with a navigation menu on the top or the left side of the page, respectively. In siteLayout, each of the templates has <ui:insert> tags named "title", "content", and "nav". For discussion, these are knows as "declared insertion points". Furthermore, each of the templates uses the CSS styles declared in styles.css, some scripts defined in script.js, and the background image background.png. For discussion, these are known as "declared resources". In order to use a resource library contract, one must know its declared templates, their declared insertion points, and, optionally, their declared resources. No constraint is placed on the naming and arrangement of declared templates, insertion points, or resources, but all three concepts together can informally be thought of as the declaration of the resource library contract. The contract declaration of siteLayout can be stated as follows.

siteLayout provides two declared templates, topNav\_template.xhtml and leftNav\_foo.xhtml. Each templates offers declared insertion points "title", "content", and "nav".

In this case, the css, script, and image are left out of the contract declaration but this distinction is completely arbitrary. The important content of topNav template.xhtml is shown next.

```
<?xml version='1.0' encoding='UTF-8' ?>
<!DOCTYPE html>
<html xmlns="http://www.w3.org/1999/xhtml"</pre>
     xmlns:ui="http://java.sun.com/jsf/facelets"
     xmlns:h="http://java.sun.com/jsf/html">
<h:head>
 <h:outputStylesheet id="default" name="default.css"
 <h:outputStylesheet name="cssLayout.css" />
 <title><ui:insert name="title"></ui:insert></title>
</h:head>
<h:body>
 <div id="top" class="top">
   Top Navigation Menu
   <ui:insert name="nav">Nav content</ui:insert>
 <div id="content" class="center content">
   <ui:insert name="content">Content</ui:insert>
 </div>
</h:body>
</html>
```

This example packages the entire siteLayout directory and its contents into the META-INF/contracts entry of a JAR file named siteLayout.jar. The simplest possible way to use siteLayout is to drop siteLayout.jar into WEB-INF/lib and apply the knowledge of the resource library contract declaration to the facelet views in the app.

Consider this simple web app, called useContract, the file layout for which is shown next. The example is shown using a simplified maven war packaging.

```
useContract/
 pom.xml
  src/main/webapp/
                 /WEB-INF/lib/siteLayout.jar
                 index.xhtml
                 page2.xhtml
```

Notice the absence of a faces-config.xml file. Because this example is content to let all the contracts in siteLayout.jar be applied to all views in the app, this file is not necessary. The two pages are shown next. index.xhtml.

#### page2.xhtml

To complete the example, the execution of the useContract app is illustrated.

When useContract.war is deployed, the runtime will discover that siteLayout.jar is a resource library contract and make its contents available for template clients.

When the user agent visits http://localhost:8080/useContract/faces/index.xhtml, because the siteLayout resource library contract provides /topNav\_template.xhtml, that file will be loaded as the template. Likewise, when the next button is pressed, /leftNav\_foo.xhtml, also from siteLayout, will be loaded as the template.

Now, consider there is an alternate implementation of the siteLayout contract, packaged as newSiteLayout.jar. This implementation doesn't change the contract declaration, but completely changes the arrangement and style of the views. As long as the contract declaration does not change, useContract can take advantage of newSiteLayout simply by replacing one JAR in WEB-INF/lib.

#### 10.1.3.2 Non-normative Feature Overview

The normative requirements of the feature are stated in the context of the part of the specification impacted. This section gives the reader a non-normative overview of the feature that touches on all the parts of the specification that intersect with this feature.

Design Time

At design time, the developer has packaged any resource library contracts to be used in the application in the right place in the web application, or JAR file classpath. *This behavior is normatively specified in Section 2.7 "Resource Library Contracts"*.

#### Startup Time

At startup time, the runtime will discover the set of resource library contracts available for this application. If there is one or more <resource-library-contracts> element, only those contracts explicitly named will be made available for use in the application. If there is no such element, all of the discovered contracts are made available for use in the application. This behavior is normatively specified in Section 11.4.2.1 "Resource Library Contracts" and in the XML schema for the application configuration resources.

#### Facelet Processing Time

The specification for <code>ViewDeclarationLanguage.createView()</code> requires a call to <code>ViewDeclarationLanguage.calculateResourceLibraryContracts()</code>, passing the current <code>viewId</code>. This method will examine the data structure assembled at startup and return a <code>List<String></code> representing the resource library contracts eligible for use in this view. This value is set as the value of the <code>resourceLibraryContracts</code> property on the <code>FacesContext</code>. This behavior is normatively specified in Section 7.7.2.1 "ViewDeclarationLanguage.createView()".

The specification of the tag handler for <f:view> is the one other place where the resourceLibraryContracts property may be set. This behavior is normatively specified in the tag handler for <f:view>.

In any <ui:composition> or <ui:decorate> tag reached from that view, it is valid to use any of the templates in any of the listed contracts as the value of the template attribute. This behavior happens naturally as a side effect of the requirements of ResourceHandler.createViewResource(), where the implementation of that method is required to first consult the resourceLibraryContracts property of the current FacesContext. If the value of the property is non-null and non empty, the implementation must first look for the named view resource within each of the contracts in the list, and return the first matching one found. Otherwise, the implementation just returns the matching resource, if found. This behavior is normatively specified in the javadoc for ResourceHandler.createViewResource().

#### View Rendering Time

When the view is being rendered, any resources that reside in a resource library contract will have additional metadata so that a subsequent request from the user agent is able to quickly find the resource inside the named contract. *This behavior is normatively specified in the javadoc for Resource.getRequestPath()*.

#### User-Agent Rendering Time

By the point in time that the User-Agent is rendering the view, all of the work related to resource library contracts will have been completed, but it is worth mentioning that any resources in the page that originate from within resource library contracts will be correctly fetched.

# 10.1.4 HTML5 Friendly Markup

Prior to version 2.2 of this specification, the view authoring model relied entirely on the concept of a JSF UI component in a view as a means to encapsulate arbitrarily complex web user interface code behind a simple UI component tag in a page. For example, the act of including <my:datePicker value="#{user.dob}" /> in a view could cause a large amount of HTML, CSS, JavaScript, and images to be delivered to the user agent. This abstraction is very appropriate when the view author is content to delegate the work of designing the user experience for such components to a component author. As web designer skills have become more widespread, the need has arisen to expose the hitherto hidden complexity so the view author has near total control on the user experience of each individual element in the view. The HTML5 Friendly Markup feature addresses this requirement, as well as providing access to the loosened attribute syntax also present in HTML5.

This feature is only available to views written in Facelets. It is not available to views written in JSP.

#### 10.1.4.1 Non-normative Feature Overview

The normative requirements of the feature are stated in the context of the part of the specification impacted. This section gives the reader a non-normative overview of the feature that touches on all the parts of the specification that intersect with this feature. There are two main aspects to the feature, pass through attributes and pass through elements.

#### Pass Through Attributes

For any given JSF component tag in a view, the set of available attributes that component supports is determined by a combination of the UIComponent and Renderer for that tag. In some cases the value of the attribute is interpreted by the UIComponent or Renderer (for example, the columns attribute of h:panelGrid) and in others the value is passed straight through to the user agent (for example, the lang attribute of h:inputText). In both cases, the UIComponent/Renderer has a priori knowledge of the set of allowable attributes. Pass Through Attributes allows the view author to list arbitrary name value pairs that are passed straight through to the user agent without interpretation by the UIComponent/Renderer. This behavior is normatively specified in the "Rendering Pass Through Attributes" section of the overview of the standard HTML BASIC render kit.

The view author may specify pass through attributes in three ways.

? Nesting the <f:passThroughAttributes> tag within a UIComponent tag, For example,

```
<h:inputText value="#{user.name">
  <f:passThroughAttributes value="#{service.nameValuePairs}" />
</h:inputText>
```

The EL expression must point to a Map<String, Object>. If the value is a ValueExpresison call getValue() the value first. Whether the value is a ValueExpression or not, the value must have its toString() called on it.

Prefixing the attribute with the shortname assigned to the http://java.sun.com/jsf/passthrough XML namespace. For example

This behavior is normatively specified in the VDLdoc for <f:passthroughAttribute>, <f:passThroughAttributes> tags in the "Faces Core" tag library, and the "Pass Through Attributes" tag library.

#### Pass Through Elements

This feature circumvents the traditional component abstraction model of JSF, allowing the page author nearly complete control of the rendered markup, without sacrificing any of the server side lifecycle offered by JSF. This is accomplished by means of enhancements to the Facelet TagDecorator API. This API describes a mapping from the common markup elements to target tags in the HTML\_BASIC RenderKit such that the actual markup specified by the view author is what gets rendered, but the server side component is an actual component from the HTML\_BASIC RenderKit. A special Renderer is provided to cover cases when none of the mappings specified in TagDecorator fit the incoming markup. To allow further flexibility, the existing Facelets TagDecorator mechanism allows complete control of the mapping process. This behavior is normatively specified in the javadocs for class javax.faces.view.facelets.TagDecorator and in the section "Rendering Pass Through Attributes" in the "General Notes On Encoding" in the Standard HTML\_BASIC RenderKit.

An example will illustrate the mapping process.

As required in Section 10.2.1 "Specification of the ViewDeclarationLanguage Implementation for Facelets for JSF 2.0" TagDecorator is called during the facelet processing. Because the <input> element has an attribute from the http://java.sun.com/jsf namespace, the system treats the element as a pass through element. The table listed in the javadocs for TagDecorator is consulted and it is determined that this component should act as an <h:inputText> component for the purposes of postback processing. However, the rendering is entirely taken from the markup in the facelet view. Another example illustrates the special Renderer that is used when no mapping can be found in the table in the javadocs for TagDecorator.

As in the preceding example, the TagDecorator mechanism is activated but it is determined that this component should act as a <jsf:element> component for the purposes of postback processing. The behavior of the <jsf:element> is normatively specified in the VDLdoc for that tag. The behavior of the javax.faces.passthrough.Element renderer is normatively specified in the RenderKitDoc for that renderer.

# Java Programming Language Specification for Facelets in JSF 2.0

The subsections within this section specify the Java API requirements of a Facelets implementation. Adherence to this section and the next section, which specifies the XHTML specification for Facelets in JSF 2.0, will ensure applications and JSF component libraries that make use of Facelets are portable across different implementations of JavaServer Faces.

The original Facelet project did not separate the API and the implementation into separate jars, as is common practice with JCP specifications. Thus, a significant task for integrating Facelets into JSF 2 was deciding which classes to include in the public Java API, and which to keep as an implementation detail.

There were two guiding principles that influenced the task of integrating Facelets into JSF 2.

- The original decision in JSF 1.0 to allow the ViewHandler to be pluggable enabled the concept of a View Declaration Language for JSF. The two most popular ones were Facelets and JSFTemplating. The new integration should preserve this pluggability, since it is still valuable to be able to replace the View Declaration Language.
- After polling users of Facelets, the expert group decided that most of them were only using the markup based API and were not extending from the Java classes provided by the Facelet project. Therefore, we decided to keep the Java API for Facelets in JSF 2 as small as possible, only exposing classes where absolutely necessary.

The application of these principles produced the classes in the package javax.faces.view.facelets. Please consult the Javadocs for that package, and the classes within it, for additional normative specification.

# 10.2.1 Specification of the ViewDeclarationLanguage Implementation for Facelets for JSF 2.0

As normatively specified in the javadocs for

ViewDeclarationLanguageFactory.getViewDeclarationLanguage(), a JSF implementation must guarantee that a valid and functional ViewDeclarationLanguage instance is returned from this method when the argument is a refrence to either a JSP view, a Faces XML View or a Facelets View. This section describes the specification for the Facelets implementation.

The argument root will have been created with a call to either createView() or

ViewMetadata.createMetadataView(). If the root already has non-metadata children, the view must still be rebuilt, but care must be taken to ensure that the existing components are correctly paired up with their VDL counterparts in the VDL page. The implementation must examine the viewId of the argument root, which must resolve to an entity written in Facelets for JSF 2 markup language. Because Facelets for JSF 2.0 views are written in XHTML, an XML parser is well suited to the task of processing such an entity. Each element in the XHTML view falls into one of the following categories, each of which corresponds to an instance of a Java object that implements

javax.faces.view.facelets.FaceletHandler, or a subinterface or subclass thereof, and an instance of javax.faces.view.facelets.TagConfig, or a subinterface or subclass thereof, which is passed to the constructor of the object implementing FaceletHandler.

When constructing the TagConfig implementation to be passed to the FaceletHandler implementation, the runtime must ensure that the instance returned from TagConfig.getTag() has been passed through the tag decoration process as described in the javadocs for javax.faces.view.facelets.TagDecorator prior to the TagConfig being passed to the FaceletHandler implementation.

The mapping between the categories of elements in the XHTML view and the appropriate sub-interface or subclass of FaceletHandler is specified below. Each FaceletHandler instance must be traversed and its apply() method called in the same depth-first order as in the other lifecycle phase methods in jsf. Each FaceletHandler instance must use the getNextHandler() method of the TagConfig instance passed to its constructor to perform the traversal starting from the root FaceletHandler.

? Standard XHTML markup elements

These are declared in the XHTML namespace http://www.w3.org/1999/xhtml. Such elements should be passed through as is to the rendered output.

These elements correspond to instances of javax.faces.view.facelets.TextHandler. See the javadocs for that class for the normative specification.

? Markup elements that represent UIComponent instance in the view.

These elements can come from the Standard HTML Renderkit namespace http://java.sun.com/jsf/html, or from the namespace of a custom tag library (including composite components) as described in Section 10.3.2 "Facelet Tag Library mechanism".

These elements correspond to instances of javax.faces.view.facelets.ComponentHandler. See the javadocs for that class for the normative specification.

Markup elements that take action on their parent or children markup element(s). Usually these come from the JSF Core namespace http://java.sun.com/jsf/core, but they can also be provided by a custom tag library.

Such elements that represent an attached object must correspond to an appropriate subclass of javax.faces.view.facelets.FaceletsAttachedObjectHandler. The supported subclasses are specified in the javadocs.

Such elements that represent a facet component must correspond to an instance of javax.faces.component.FacetHandler.

Such elements that represent an attribute that must be pushed into the parent UIComponent element must correspond to an instance of javax.facelets.view.facelets.AttributeHandler.

Markup Elements that indicate facelet templating, as specified in the VDL Docs for the namespace http://java.sun.com/jsf/facelets.

Such elements correspond to an instance of javax.faces.view.facelets.TagHandler.

Markup elements from the Facelet version of the JSTL namespaces http://java.sun.com/jsp/jstl/core or http://java.sun.com/jsp/jstl/functions, as specified in the VDL Docs for those namespaces.

Such elements correspond to an instance of javax.faces.view.facelets.TagHandler.

# 10.3 XHTML Specification for Facelets for JSF 2.0

# 10.3.1 General Requirements

[P1-start\_facelet\_xhtml]Facelet pages are authored in XHTML. The runtime must support all XHTML pages that conform to the XHTML-1.0-Transitional DTD, as described at http://www.w3.org/TR/xhtml1/#a dtd XHTML-1.0-Transitional.

The runtime must ensure that EL expressions that appear in the page without being the right-hand-side of a tag attribute are treated as if they appeared on the right-hand-side of the value attribute of an <h:outputText /> element in the http://java.sun.com/jsf/html namespace. This behavior must happen regardless of whether or not the http://java.sun.com/jsf/html namespace has been declared in the page.

#### 10.3.1.1 DOCTYPE and XML Declaration

When processing Facelet VDL files, the system must ensure that at most one XML declaration and at most one DOCTYPE declaration appear in the rendered markup, if and only if there is corresponding markup in the Facelet VDL files for those elements. If multiple occurrences of XML declaration and DOCTYPE declaration are encountered when processing Facelet VDL files, the "outer-most" occurrence is the one that must be rendered. If an XML declaration is present, it must be the very first markup rendered, and it must precede any DOCTYPE declaration (if present). The output of the XML and DOCTYPE declarations are subject to the configuration options listed in the table titled "Valid rocess-as> values and their implications on the processing of Facelet VDL files" in Section 1.1.1.1 "The facelets-processing element".

[P1-end facelet xhtml]

# 10.3.2 Facelet Tag Library mechanism

Facelets leverages the XML namespace mechanism to support the concept of a "tag library" analogous to the same concept in JSP. However, in Facelets, the role of the tag handler java class is greatly reduced and in most cases is unnecessary. The tag library mechanism has two purposes.

Allow page authors to access tags declared in the supplied tag libraries declared in Section 10.4 "Standard Facelet Tag Libraries", as well as accessing third-party tag libraries developed by the application author, or any other third party

Define a framework for component authors to group a collection of custom UIComponents into a tag library and expose them to page authors for use in their pages.

[P1\_start\_facelet\_taglib\_decl]The runtime must support the following syntax for making the tags in a tag library available for use in a Facelet page.

```
<html xmlns="http://www.w3.org/1999/xhtml"
    xmlns:prefix="namespace_uri">
```

Where <code>prefix</code> is a page author chosen arbitrary string used in the markup inside the <a href="http://java.sun.com/jsf/html" within the facelet tag library descriptor. For example, declaring xmlns:h="http://java.sun.com/jsf/html" within the <a href="httml">httml> element in a Facelet XHTML page would cause the runtime to make all tags declared in Section 10.4.2 "Standard HTML RenderKit Tag Library" to be available for use in the page using syntax like: <a href="http://inputText">h:inputText</a>.

The unprefixed namespace, also known as the root namespace, must be passed through without modification or check for validity. The passing through of the root namespace must occur on any non-prefixed element in a facelet page. For example, the following markup declaration:

would be rendered as

[P1 end facelet taglib decl]

[P1 start facelet taglib discovery] The run time must support two modes of discovery for Facelet tag library descriptors

- <sup>7</sup> Via declaration in the web.xml, as specified in Section 11.1.3 "Application Configuration Parameters"
- <sup>7</sup> Via auto discovery by placing the tag library discriptor file within a jar on the web application classpath, naming the file so that it ends with ".taglib.xml", without the quotes, and placing the file in the META-INF directory in the jar file.

The discovery of tag library files must happen at application startup time and complete before the application is placed in service. Failure to parse, process and otherwise interpret any of the tag library files discovered must cause the application to fail to deploy and must cause an informative error message to be logged.[P1\_end\_facelet\_taglib\_discovery]

The specification for how to interpret a facelet tag library descriptor is included in the documentation elements of the schema for such files, see Section 1.2 "XML Schema Definition For Facelet Taglib".

#### 10.3.3 Requirements specific to composite components

The text in this section makes use of the terms defined in Section 3.6.1.6 "Composite Component Terms". When such a term appears in this section, it will be in emphasis font face.

#### 10.3.3.1 Declaring a composite component library for use in a Facelet page

[P1 start composite library decl] The runtime must support the following two ways of declaring a composite component library.

7 If a facelet taglibrary is declared in an XHTML page with a namespace starting with the string "http://java.sun.com/jsf/composite/" (without the quotes), the remainder of the namespace declaration is taken as the name of a resource library as described in Section 2.6.1.4 "Libraries of Localized and Versioned Resources", as shown in the following example:

```
<html xmlns="http://www.w3.org/1999/xhtml"</pre>
      xmlns:ez="http://java.sun.com/jsf/composite/ezcomp">
```

The runtime must look for a resource library named ezcomp. If the substring following "http://java.sun.com/jsf/composite/" contains a "/" character, or any characters not legal for a library name the following action must be taken. If application.getProjectStage() is Development an informative error message must be placed in the page and also logged. Otherwise the message must be logged only.

As specified in facelet taglibrary schema, the runtime must also support the <composite-library-name> element. The runtime must interpret the contents of this element as the name of a resource library as described in Section 2.6.1.4 "Libraries of Localized and Versioned Resources". If a facelet tag library descriptor file is encountered that contains this element, the runtime must examine the <namespace> element in that same tag library descriptor and make it available for use in an XML namespace declaration in facelet pages.[P1 end composite library decl]

#### 10.3.3.2 Creating an instance of a top level component

[P1 start top level component creation] If, during the process of building the view, the facelet runtime encounters an element in the page using the prefix for the namespace of a composite component library, the runtime must create a Resource instance with a library property equal to the library name derived in Section 10.3.3.1 "Declaring a composite component library for use in a Facelet page"and call the variant of application.createComponent() that takes a Resource

After causing the top level component to be instantiated, the runtime must create a UIComponent with component-family of javax.faces.Panel and renderer-type javax.faces.Group to be installed as a facet of the top level component under the facet name UIComponent.COMPOSITE FACET NAME.[Pl end top level component creation]

### 10.3.3.3 Populating a *top level component* instance with children

[P1\_start\_top\_level\_component\_population] As specified in Section 3.6.1.3 "How does one make a composite component?" the runtime must support the use of composite: tag library in the defining page pointed to by the Resource derived as specified in Section 10.3.3.2 "Creating an instance of a top level component". [P1\_start\_top\_level\_component\_population] The runtime must ensure that all UIComponent children in the composite component definition within the defining page are placed as children of the UIComponent.COMPOSITE FACET NAME facet of the top level facet. [P1\_end\_top\_level\_component\_population]

Please see the tag library documentation for the <composite:insertChildren> and <composite:insertFacet> tags for details on these two tags that are relevant to populating a *top level component* instance with children.

Special handling is required for attributes declared on the *composite component tag* instance in the *using page*. [P1\_start\_composite\_component\_tag\_attributes]The runtime must ensure that all such attributes are copied to the attributes map of the *top level component* instance in the following manner.

- ? Obtain a reference to the ExpressionFactory, for discussion called *expressionFactory*.
- ? Let the value of the attribute in the using page be value.
- ? If value is "id" or "binding" without the quotes, skip to the next attribute.
- ? If the value of the attribute starts with "#{" (without the quotes) call
   expressionFactory.createValueExpression(elContext, value, Object.class)
- ? If the value of the attribute does not start with "#{", call expressionFactory.createValueExpression(value, Object.class)
- If there already is a key in the map for *value*, inspect the type of the value at that key. If the type is MethodExpression take no action. [Pl\_end\_composite\_component\_tag\_attributes]

For code that handles tag attributes on <code>UIComponent XHTML</code> elements special action must be taken regarding composite components. [Pl\_start\_composite\_component\_method\_expression] If the type of the attribute is a <code>MethodExpression</code>, the code that takes the value of the attribute and creates an actual <code>MethodExpression</code> instance around it must take the following special action. Inspect the value of the attribute. If the EL expression string starts with the <code>cc</code> implicit object, is followed by the special string "attrs" (without the quotes), as specified in Section 5.6.2.2 "Composite Component Attributes ELResolver", and is followed by a single remaining expression segment, let the value of that remaining expression segment be <code>attrName</code>. In this case, the runtime must guarantee that the actual <code>MethodExpression</code> instance that is created for the tag attribute have the following behavior in its <code>invoke()</code> method.

- Obtain a reference to the current composite component by calling UIComponent.getCurrentCompositeComponent().
- 2 Look in the attribute of the component for a key under the value attrName.
- ? There must be a value and it must be of type MethodExpression. If either of these conditions are false allow the ensuing exception to be thrown.
- ? Call invoke() on the discovered MethodExpression, passing the arguments passed to our invoke() method.[Pl\_end\_composite\_component\_method\_expression]

[P1\_start\_composite\_component\_retargeting]Once the composite component has been populated with children, the runtime must ensure that ViewHandler.retargetAttachedObjects() and then ViewHandler.retargetMethodExpressions() is called, passing the *top level component*.[P1\_end\_composite\_component\_retargeting] The actions taken in these methods set the stage for the tag attribute behavior and the special MethodExpression handling behavior described previously.

[P1\_start\_nested\_composite\_components] The runtime must support the inclusion of composite components within the composite component definition. [P1\_end\_nested\_composite\_components].

# 10.4 Standard Facelet Tag Libraries

This section specifies the tag libraries that must be provided by an implementation.

## 10.4.1 JSF Core Tag Library

This tag library must be equivalent to the one specified in Section 9.4 "JSF Core Tag Library".

For all of the tags that correspond to attached objects, the Facelets implementation supportes an additional attribute, for, which is intended for use when the attached object tag exists within a composite component. If present, this attribute refers to the value of one of the exposed attached objects within the composite component inside of which this tag is nested.

The following additional tags apply to the Facelet Core Tag Library only.

### 10.4.1.1 <f:ajax>

This tag serves two roles depending on its placement. If this tag is nested within a single component, it will associate an Ajax action with that component. If this tag is placed around a group of components it will associate an Ajax action with all components that support the "events" attribute. In there is an outer

#### Syntax

<f:ajax [event="Literal"] [execute="Literal | Value Expression"] [render="Literal | Value Expression"] [onevent="Literal | Value Expression"] [disabled="Literal|Value Expression"] [istener="Method Expression"] [disabled="Literal|Value Expression"] [immediate="Literal|ValueExpression"]</p>

**Body Content** 

empty.

### Attributes

The following optional attributes are available:

**TABLE 10-3** 

Name	Expr	Туре	Description
event	String	String	A String identifying the type of event the Ajax action will apply to. If specified, it must be one of the events supported by the component the Ajax behavior is being applied to. If not specified, the default event is determined for the component. The default event is "action" for ActionSource components and "valueChange" for EditableValueHolder components.
execute	VE	Collection <s tring&gt;</s 	If a literal is specified, it must be a space delimited String of component identifiers and/or one of the keywords outlined in Section 14.2.2 "Keywords". If not specified, then @this is the default. If a ValueExpression is specified, it must refer to a property that returns a Collection of Strings. Each String in the Collection must not contain spaces.
render	VE	Collection <s tring=""></s>	If a literal is specified, it must be a space delimited String of component identifiers and/or one of the keywords outlined in Section 14.2.2 "Keywords". If not specified, then @none is the default. If a ValueExpression is specified, it must refer to a property that returns a Collection of Strings. Each String in the Collection must not contain spaces.
onevent	VE	String	The name of a JavaScript function that will handle events
onerror	VE	String	The name of a JavaScript function that will handle errors.
disabled	VE	boolean	"false" indicates the Ajax behavior script should be rendered; "true" indicates the Ajax behavior script should not be rendered. "false" is the default.
listener	ME	MethodExpr ession	The listener method to execute when Ajax requests are processed on he server.
immediate	VE	boolean	If "true" behavior events generated from this behavior are broadcast during Apply Request Values phase. Otherwise, the events will be broadcast during Invoke Aplications phase.

### Specifying "execute"/"render" Identifiers

The String value for identifiers specified for execute and render may be specified as a search expression as outlined in the JavaDocs for UIComponent.findComponent. [P1\_start\_execrenderIds] The implementation must resolve these identifiers as specified for UIComponent.findComponent.[P1\_end]

#### Constraints

This tag may be nested within any of the standard HTML components. It may also be nested within any custom component that implements the ClientBehaviorHolder interface. Refer to Section 3.7 "Component Behavior Model" for more information about this interface. [P1 start ajaxtag events] A TagAttibuteException must be thrown if an "event" attribute value is specified that does not match the events supported by the component type. [P1 end ajaxtag events] For example:

```
<h:commandButton ..>
 <f:ajax event="valueChange"/>
</h:commandButton id="button1" ...>
```

An attempt is made to apply a "valueChange" Ajax event to an "action" component. This is invalid and the Ajax behavior will not be applied. [P1 start bevent] The event attribute that is specified, must be one of the events returned from the ClientBehaviorHolder component implementation of ClientBehaviorHolder.getEventNames. If an event is not specified the value returned from the component implementation of ClientBehaviorHolder.getDefaultEventName must be used. If the event is still not determined, a TagAttributeException must be thrown.[P1 end]

This tag may also serve to "ajaxify" regions of a page by nesting a group of components within it:

```
<f:ajax>
 <h:panelGrid>
   <h:inputText id="text1"/>
   <h:commandButton id="button1"/>
 </h:panelGrid>
</f:ajax>
```

From this example, "text1" and "button1" will have ajax behavior applied to them. The default events for these components would cause Ajax requests to fire. For "text1" a "valueChange" event would apply and for "button1" an "action" event would apply. <h:panelGrid> has no default event so in this case a behavior would not be applied.

```
<f:ajax event="click">
 <h:panelGrid id="grid1">
   <h:inputText id="text1"/>
   <h:commandButton id="button1">
     <f:ajax event="mouseover"/>
   </h:commandButton>
 </h:panelGrid>
</f:ajax>
```

From this example, "grid1" and "text1" would have ajax behavior applied for an "onclick" event. "button1" would have ajax behavior applied for both "mouseover" and "onclick" events. The "oncick" event is a supported event type for PanelGrid components.

```
<f:ajax>
   <h:commandButton id="button1">
     <f:ajax/>
   </h:commandButton>
</f:ajax>
```

For this example, the inner <f:ajax/> would apply to "button1". The outer (wrapping) <f:ajax> would not be applied, since it is the same type of submitting behavior (AjaxBehavior) and the same event type (action).

```
<f:ajax event="click">
    <h:inputText id="text1">
        <f:ajax event="click"/>
        </h:inputText>
    </f:ajax>
```

For this example, since the event types are the same, the inner <f:ajax> event overrides the outer one.

Here, there is a custom behavior "greet" attached to "button1". the outer <f:ajax> Ajax behavior will also get applied to "button1". But it will be applied \*after\* the "greet" behavior.

#### Description

Enable one or more components in the view to perform Ajax operations. This tag handler must create an instance of javax.faces.component.behavior.AjaxBehavior instance using the tag attribute values. If this tag is nested within a single ClientBehaviorHolder component:

- If the event attribute is not specified, determine the event by calling the component's getDefaultEventName method. If that returns null, throw an exception.
- ? If the event attribute is specified, ensure that it is a valid event that is one of the events contained in the Collection returned from getEventNames method. If it does not exist in this Collection, throw an exception.
- Add the AjaxBehavior to the component by calling the addBehavior method, passing the event and AjaxBehavior instance.

If this tag is wrapped around component children add the AjaxBehavior instance to the data structure holding the behaviors for that component. As subsequent child components that implement the BehaviorHolder interface are evaluated, this AjaxBehavior instance must be added as a Behavior to the component. Please refer to the Javadocs for the core tag handler AjaxHandler for additional requirements.

#### **Examples**

Apply Ajax to "button1" and "text1":

```
<f:ajax>
  <h:form>
    <h:commandButton id="button1" ...>
    <h:inputText id="text1" ..>
    </h:form>
  </f:ajax>
```

Apply Ajax to "text1":

Apply Ajax to "button1":

```
<f:ajax event="action">
    <h:form>
    <h:commandButton id="button1" ...>
    <h:inputText id="text1" ..>
    </h:form>
    </f:ajax>
```

Override default Ajax action. "button1" is associated with the Ajax "execute='cancel'" action:

#### 10.4.1.2 <f:event>

Allow JSF page authors to install ComponentSystemEventListener instances on a component in a page. Because this tag is closely tied to the event system, please see section Section 3.4.3.4 "Declarative Listener Registration" for the normative specification.

#### 10.4.1.3 <f:metadata>

Register a facet on the parent component, which must be the UIViewRoot. This must be a child of the <f:view>. This tag must reside within the top level XHTML file for the given viewId, not in a template. The implementation must ensure that the direct child of the facet is a UIPanel, even if there is only one child of the facet. The implementation must set the id of the UIPanel to be the value of the UIViewRoot.METADATA\_FACET\_NAME symbolic constant.

#### 10.4.1.4 <f:validateBean>

Register a BeanValidator instance on the parent EditableValueHolder UIComponent or the EditableValueHolder UIComponent whose client id matches the value of the "for" attribute when used within a composite component. If neither criteria is satisfied, save the validation groups in an attribute on the parent UIComponent to be used as defaults inherited by any BeanValidator in that branch of the component tree. Don't save the validation groups string if it is null or empty string. If the validationGroups attribute is not defined on this tag when used in an EditableValueHolder, or the value of the attribute is empty string, attempt to inherit the validation groups from the nearest parent component on which a set of validation groups is stored. If no validation groups are inherited, assume the Default validation group,

javax.validation.groups.Default. If the BeanValidator is one of the default validators, then this tag simply specializes the validator by providing the list of validation groups to be used. There are two usage patterns for this tag, both shown below. The tags surrounding and nested within the <f:validateBean> tag, as well as the attributes of the tag itself, are show for illustrative purposes only.

#### **Syntax**

```
<h:inputText value="#{model.property}">
    <f:validateBean validationGroups=
    "javax.validation.groups.Default,app.validation.groups.Order"/>
</h:inputText>

or
<h:form>
    <f:validateBean>
         <h:inputText value="#{model.property}" />
         <h:selectOneRadio value="#{model.radioProperty}" > ... </h:selectOneRadio>
         <!-- other input components here -->
         </f:validateBean>
</h:form>
```

#### **Body Content**

Empty in the case when the Bean Validator is to be registered on a parent component.

Filled with input components when the Bean Validator is to be set on all of the ensclosing input components.

#### Attributes

Name	Exp	Type	Description
binding	VE	ValueEx pressio n	A ValueExpression that evaluates to an object that implements javax.faces.validate.BeanValidat or
disabled	VE	Boolean	A flag which indicates whether this validator, or a default validator with the id "javax.faces.Bean", should be permitted to be added to this component
validation Groups	VE	String	A comma-delimited of type-safe validation groups that are passed to the Bean Validation API when validating the value

#### Constraints

Must be nested in an EditableValueHolder or nested in a composite component and have a for attribute. Otherwise, it simply defines enables or disables the validator as a default for the branch of the component tree under the parent component and/or sets the validation group defaults for the branch. No exception is thrown if one of the first two conditions are not met, unlike other standard validators.

#### Description

Must use or extend the javax.faces.view.facelets.ValidatorHandler class

- If not within an Editable Value Holder or composite component, store the validation groups as defaults for the current branch of the component tree, but only if the value is a non-empty string.
- If the disabled attribute is true, the validator should not be added. In addition, the validatorId, if present, should be added to an exclusion list on the parent component to prevent a default validator with the same id from being registered on the component.
- The createValidator() method must:
  - <sup>7</sup> If binding is non-null, create a ValueExpression by invoking Application.createValueExpression() with binding as the expression argument, and Validator.class as the expectedType argument. Use the ValueExpression to obtain a reference to the Validator instance. If there is no exception thrown, and ValueExpression.getValue() returned a nonnull object that implements javax.faces.validator.Validator, it must then cast the returned instance to javax.faces.validator.BeanValidator, configure its properties based on the specified attributes, and return the configured instance. If there was an exception thrown, rethrow the exception as a TagException.
  - Use the validatorId if the validator instance could not be created from the binding attribute. Call the create Validator() method of the Application instance for this application, passing validator id "javax.faces.Bean". If the binding attribute was also set, evaluate the expression into a ValueExpression and store the validator instance by calling setValue() on the ValueExpression. It must then cast the returned instance to javax.faces.validator.BeanValidator, configure its properties based on the specified attributes, and return the configured instance. If there was an exception thrown, rethrow the exception as a TagException.

#### 10.4.1.5 <f:validateRequired>

Register a RequiredValidator instance on the parent EditableValueHolder UIComponent or the EditableValueHolder UIComponent whose client id matches the value of the "for" attribute when used within a composite component.

#### **Syntax**

<f:validateRequired/>

#### **Body Content**

empty

#### Attributes

Name	Exp	Туре	Description
binding	VE	ValueEx pressio n	A ValueExpression that evaluates to an object that implements javax.faces.validate.RequiredVal idator
disabled	VE	Boolean	A flag which indicates whether this validator, or a default validator with the id "javax.faces.Required", should be permitted to be added to this component

#### Constraints

Must be nested in an EditableValueHolder or nested in a composite component and have a for attribute (Facelets only). Otherwise, it simply enables or disables the use of the validator as a default for the branch of the component tree under the parent. No exception is thrown if one of the first two conditions are not met, unlike other standard validators.

#### Description

- Must use or extend the javax.faces.view.facelets.ValidatorHandler class
- <sup>7</sup> If the disabled attribute is true, the validator should not be added. In addition, the validatorId, if present, should be added to an exclusion list on the parent component to prevent a default validator with the same id from being registered on the component
- ? The createValidator() method must:
  - If binding is non-null, create a ValueExpression by invoking Application.createValueExpression() with binding as the expression argument, and Validator.class as the expectedType argument. Use the ValueExpression to obtain a reference to the Validator instance. If there is no exception thrown, and ValueExpression.getValue() returned a non-null object that implements javax.faces.validator.Validator, it must then cast the returned instance to javax.faces.validator.RequiredValidator, configure its properties based on the specified attributes, and return the configured instance. If there was an exception thrown, rethrow the exception as a TagException..
  - Use the validatorId if the validator instance could not be created from the binding attribute. Call the createValidator() method of the Application instance for this application, passing validator id "javax.faces.Required". If the binding attribute was also set, evaluate the expression into a ValueExpression and store the validator instance by calling setValue() on the ValueExpression. It must then cast the returned instance to javax.faces.validator.RequiredValidator, configure its properties based on the specified attributes, and return the configured instance. If there was an exception thrown, rethrow the exception as a TagException.

#### 10.4.1.6 <f:validateWholeBean>

Support multi-field validation by enabling class-level bean validation on CDI based backing beans.

#### *Syntax*

```
<!-- one or more components validated by <f:validateBean />
    precede this tag in the tree, with each one using the same
    validationGroups value and referencing properties on the same
    model object -->

<f:validateWholeBean value="#{model}"
    validationGroups="fully.qualified.class.Name"/>
```

#### **Body Content**

empty

#### Attributes

Name	Exp	Туре	Description
disabled	VE	Boolean	A flag which indicates whether this validator, or a default validator with the id "javax.faces.Required", should be permitted to be added to this component
validation Groups	VE	String	A comma-delimited of type-safe validation groups that are passed to the Bean Validation API when validating the value
value	VE	Object	A ValueExpression referencing the bean to be validated.

#### Constraints

This tag must be placed in the component tree after all of the fields that are to be included in the multi-field validation. If this precondition is not met, the results of applying this tag are unspecified.

#### Description

See the VDLDoc for <f:validateWholeBean /> for the normative specification and a usage example.

#### 10.4.1.7 <f:websocket>

This tag registers a websocket push connection at the client side by rendering the necessary scripts. Push messages can be sent from server side via javax.faces.push.PushContext interface which is injected into a using class with the @javax.faces.push.Push CDI qualifier.

#### **Tip -** <f:websocket> is desgined for push from server to client

Although W3C WebSocket supports two-way communication, the <f:websocket> push is designed for one-way communication, from server to client. In case you intend to send some data from client to server, continue using JSF ajax the usual way. This has among others the advantage of maintaining the JSF view state, the HTTP session and, critically, all security constraints on business service methods.

#### Syntax

```
<f:websocket [binding="ValueExpression"] [id="Literal|ValueExpression"]</pre>
channel="Literal" [scope="Literal"] [user="Literal|ValueExpression"]
[onopen="Literal|ValueExpression"] [onmessage="Literal|ValueExpression"]
[onclose="Literal|ValueExpression"] [connected="Literal|ValueExpression"]
[rendered="Literal|ValueExpression"] />
```

## Body Content

Empty, or one or more <f:ajax> tags with the event attribute set to exactly the push message content.

### Attributes

The following required attribute must be set:

**TABLE 10-4** 

Name	Expr	Туре	Description
channel	String	String	The name of the websocket channel. It may not be an EL expression and it may only contain alphanumeric characters, hyphens, underscores and periods. All open websockets on the same channel name will receive the same push notification from the server.

The following optional attributes are available:

TABLE 10-5

Name	Exp	Туре	Description
id	VE	String	Component identifier of the UIWebSocket component to be created.
scope	Str ing	String	The scope of the websocket channel. It may not be an EL expression and allowed values are application, session and view, case insensitive. When the value is application, then all channels with the same name throughout the application will receive the same push message. When the value is session, then only the channels with the same name in the current user session will receive the same push message. When the value is view, then only the channel in the current view will receive the push message. The default scope is application. When the user attribute is specified, then the default scope is session.
user	VE	Seriali zable	The user identifier of the websocket channel, so that user-targeted push messages can be sent. It must implement Serializable and preferably have low memory footprint. Suggestion: use #{request.remoteUser} or #{someLoggedInUser.id}. All open websockets on the same channel and user will receive the same push message from the server.
onopen	VE	String	The JavaScript event handler function that is invoked when the websocket is opened. The function will be invoked with one argument: the channel name.

Name	Exp	Туре	Description
onmessage	VE	String	The JavaScript event handler function that is invoked when a push message is received from the server. The function will be invoked with three arguments: the push message, the channel name and the raw MessageEvent itself.
onclose	VE	String	The JavaScript event handler function that is invoked when the websocket is closed. The function will be invoked with three arguments: the close reason code, the channel name and the raw CloseEvent itself. Note that this will also be invoked on errors and that you can inspect the close reason code if an error occurred and which one (i.e. when the code is not 1000). See also RFC 6455 section 7.4.1 and javax.websocket.CloseReason.CloseCodes API for an elaborate list of all close codes.
connected	VE	Boolean	Whether to (auto)connect the websocket or not. Defaults to true. It's interpreted as a JavaScript instruction whether to open or close the websocket push connection. This attribute is implicitly re-evaluated on every ajax request by a PreRenderViewEvent listener on the UIViewRoot. You can also explicitly set it to false and then manually control in JavaScript by jsf.push.open(clientId) and jsf.push.close(clientId).
rendered	VE	Boolean	Whether to render the websocket scripts or not. Defaults to true. This attribute is implicitly reevaluated on every ajax request by a PreRenderViewEvent listener on the UIViewRoot. If the value changes to false while the websocket is already opened, then the websocket will implicitly be closed.
binding	VE	UICompo nent	Value binding expression to a backing bean property bound to the component instance for the UIComponent created by this tag.

### Configuration

First, enable the websocket endpoint using the context parameter:

```
<context-param>
 <param-name>javax.faces.ENABLE_WEBSOCKET_ENDPOINT</param-name>
 <param-value>true</param-value>
</context-param>
```

In case your server is configured to run a WebSocket container on a different TCP port than the HTTP container, then you can use the optional <code>javax.faces.websocket\_endpoint\_port</code> integer context parameter in web.xml to explicitly specify the port.

```
<context-param>
     <param-name>javax.faces.WEBSOCKET_ENDPOINT_PORT</param-name>
     <param-value>8000</param-value>
     </context-param>
```

### Usage (client)

Declare <f:websocket> tag in the JSF view with at least a channel name and an onmessage JavaScript listener function. The channel name may not be an EL expression and it may only contain alphanumeric characters, hyphens, underscores and periods.

Here's an example which refers an existing JavaScript listener function.

Here's an example which declares an inline JavaScript listener function.

The onmessage JavaScript listener function will be invoked with three arguments:

- 1. message: the push message as JSON object.
- 2. channel: the channel name.
- 3. event: the raw **MessageEvent** instance.

When successfully connected, the websocket is by default open as long as the document is open, and it will auto-reconnect at increasing intervals when the connection is closed/aborted as result of e.g. a network error or server restart. It will not auto-reconnect when the very first connection attempt already fails. The websocket will be implicitly closed once the document is unloaded.

#### Usage (server)

On the Java programming side, you can inject a PushContext via @Push annotation on the given channel name in any CDI/container managed artifact, such as @Named, @WebServlet, wherever you'd like to send a push message and then invoke PushContext.send(Object) with any Java object representing the push message.

```
@Inject @Push
private PushContext someChannel;
public void sendMessage(Object message) {
    someChannel.send(message);
```

By default the name of the channel is taken from the name of the variable into which injection takes place.

The channel name can be optionally specified via the channel attribute. The example below injects the push context for channel name foo into a variable named bar.

```
@Inject @Push(channel="foo")
private PushContext bar;
```

The message object will be encoded as JSON and be delivered as message argument of the onmessage JavaScript listener function associated with the channel name. It can be a plain vanilla String, but it can also be a collection, map and even a Java bean.

### Scopes and Users

By default the websocket is application scoped, i.e. any view/session throughout the web application having the same websocket channel open will receive the same push message. The push message can be sent by all users and the application itself.

The optional scope attribute can be set to session to restrict the push messages to all views in the current user session only. The push message can only be sent by the user itself and not by the application.

```
<f:websocket channel="someChannel" scope="session" ... />
```

The scope attribute can also be set to view to restrict the push messages to the current view only. The push message will not show up in other views in the same session even if it's the same URL. The push message can only be sent by the user itself and not by the application..

```
<f:websocket channel="someChannel" scope="view" ... />
```

The scope attribute may not be an EL expression and allowed values are application, session and view, case insensitive.

Additionally, the optional user attribute can be set to the unique identifier of the logged-in user, usually the login name or the user ID. This way the push message can be targeted to a specific user and can also be sent by other users and the application itself. The value of the user attribute must at least implement Serializable and have a low memory footprint, so an entire user entity is not recommended.

E.g. when you're using container managed authentication or a related framework/library:.

```
<f:websocket channel="someChannel"
            user="#{request.remoteUser}" ... />
```

Or when you have a custom user entity accessible via EL, such as as #{someloggedInUser} which has an id property representing its identifier:.

```
<f:websocket channel="someChannel"
            user="#{someLoggedInUser.id}" ... />
```

When the user attribute is specified, then the scope defaults to session and cannot be set to application.

On the server side, the push message can be targeted to the user specified in the user attribute via PushContext.send(Object, Serializable). The push message can be sent by all users and the application itself...

```
@Inject @Push
private PushContext someChannel;
public void sendMessage(Object message, User recipientUser) {
   Long recipientUserId = recipientUser.getId();
   someChannel.send(message, recipientUserId);
```

Multiple users can be targeted by passing a collection holding user identifiers to PushContext.send(Object, Collection)..

```
public void sendMessage(Object message, Group recipientGroup) {
   Collection<Long> recipientUserIds =
     recipientGroup.getUserIds();
   someChannel.send(message, recipientUserIds);
}
```

#### Conditionally Connecting

You can use the optional connected attribute to control whether to auto-connect the websocket or not...

```
<f:websocket ... connected="#{bean.pushable}" />
```

The connected attribute defaults to true and is interpreted as a JavaScript instruction whether to open or close the websocket push connection. If the value is an EL expression and it becomes false during an ajax request, then the push connection will explicitly be closed during oncomplete of that ajax request.

You can also explicitly set it to false and manually open the push connection in client side by invoking jsf.push.open(clientId), passing the component's client ID.

```
<h:commandButton ... onclick="jsf.push.open('foo')">
    <f:ajax ... />
</h:commandButton>
<f:websocket id="foo" channel="bar" scope="view" ...
             connected="false" />
```

In case you intend to have an one-time push and don't expect more messages, you can optionally explicitly close the push connection from client side by invoking jsf.push.close(clientid), passing the component's client ID. For example, in the onmessage JavaScript listener function as below:.

```
function someWebsocketListener(message) {
   // ...
    jsf.push.close('foo');
}
```

#### Events (client)

The optional onopen JavaScript listener function can be used to listen on open of a websocket in client side. This will be invoked on the very first connection attempt, regardless of whether it will be successful or not. This will not be invoked when the websocket auto-reconnects a broken connection after the first successful connection.

```
<f:websocket ... onopen="websocketOpenListener" />
function websocketOpenListener(channel) {
   // ...
```

The onopen JavaScript listener function will be invoked with one argument:

1. channel: the channel name, useful in case you intend to have a global listener.

The optional onclose JavaScript listener function can be used to listen on a normal or abnormal close of a websocket. This will be invoked when the very first connection attempt fails, or the server has returned close reason code 1000 (normal closure) or 1008 (policy violated), or the maximum reconnect attempts has been exceeded. This will not be invoked when the websocket can make an auto-reconnect attempt on a broken connection after the first successful connection

```
<f:websocket ... onclose="websocketCloseListener" />
function websocketCloseListener(code, channel, event) {
   if (code == -1) {
   // Websockets not supported by client.
   } else if (code == 1000) {
    // Normal close (as result of expired session or view).
    } else {
    // Abnormal close reason (as result of an error).
```

The onclose JavaScript listener function will be invoked with three arguments:

- 1. code: the close reason code as integer. If this is -1, then the websocket is simply not supported by the client. If this is 1000, then it was normally closed. Otherwise, if this is not 1000, then there may be an error. See also RFC 6455 section 7.4.1 and javax.websocket.CloseReason.CloseCodes API for an elaborate list of all close codes.
- 2. channel: the channel name.
- 3. event: the raw CloseEvent instance.

When a session or view scoped socket is automatically closed with close reason code 1000 by the server (and thus not manually by the client via jsf.push.close(clientId)), then it means that the session or view has expired.

#### Events (server)

When a session or view scoped socket is automatically closed with close reason code 1000 by the server (and thus not manually by the client via jsf.push.close(clientId)), then it means that the session or view has expired.

```
@ApplicationScoped
public class WebsocketObserver {
 public void onOpen(@Observes @Opened WebsocketEvent event) {
   String channel = event.getChannel();
   // Returns <f:websocket channel>.
   Long userId = event.getUser();
   // Returns <f:websocket user>, if any.
   // ...
 }
 public void onClose(@Observes @Closed WebsocketEvent event) {
   String channel = event.getChannel();
   // Returns <f:websocket channel>.
   Long userId = event.getUser();
   // Returns <f:websocket user>, if any.
   CloseCode code = event.getCloseCode();
    // Returns close reason code.
    // ...
```

#### Security Considerations

If the socket is declared in a page which is only restricted to logged-in users with a specific role, then you may want to add the URL of the push handshake request URL to the set of restricted URLs.

The push handshake request URL is composed of the URI prefix /javax.faces.push/, followed by channel name. In the example of container managed security which has already restricted an example page /user/foo.xhtml to logged-in users with the example role USER on the example URL pattern /user/\* in web.xml like below,

```
<security-constraint>
    <web-resource-collection>
        <web-resource-name>Restrict access to role USER.
        </web-resource-name>
        <url-pattern>/user/*</url-pattern>
   </web-resource-collection>
    <auth-constraint>
        <role-name>USER</role-name>
    </auth-constraint>
</security-constraint>
```

and the page /user/foo.xhtml in turn contains a <f:websocket channel="foo">, then you need to add a restriction on push handshake request URL pattern of /javax.faces.push/foo as shown next.

```
<security-constraint>
   <web-resource-collection>
       <web-resource-name>Restrict access to role USER.
          </web-resource-name>
       <url-pattern>/user/*</url-pattern>
        <url-pattern>/javax.faces.push/foo</url-pattern>
   </web-resource-collection>
   <auth-constraint>
        <role-name>USER</role-name>
   </auth-constraint>
</security-constraint>
```

As extra security, particularly for those public channels which can't be restricted by security constraints, the <f:websocket> will register all so previously declared channels in the current HTTP session, and any incoming websocket open request will be checked whether they match these channels in the current HTTP session. In case the channel is unknown (e.g. randomly guessed or spoofed by end users or manually reconnected after the session is expired), then the websocket will immediately be closed with close reason code CloseCodes. VIOLATED POLICY (1008). Also, when the HTTP session gets destroyed, all session and view scoped channels which are still open will explicitly be closed from server side with close reason code CloseCodes. NORMAL CLOSURE (1000). Only application scoped sockets remain open and are still reachable from server end even when the session or view associated with the page in client side is expired.

### Ajax Support

In case you'd like to perform complex UI updates depending on the received push message, then you can nest <f:ajax> inside <f:websocket>. Here's an example:

```
<h:panelGroup id="foo">
   ... (some complex UI here) ...
</h:panelGroup>
<h:form>
   <f:websocket channel="someChannel" scope="view">
        <f:ajax event="someEvent"
                listener="#{bean.pushed}" render=":foo" />
   </f:websocket>
</h:form>
```

Here, the push message simply represents the ajax event name. You can use any custom event name.

```
someChannel.send("someEvent");
```

An alternative is to combine <f:websocket> with <h:commandScript>. The <f:websocket onmessage> can reference exactly the <h:commandScript name>. For example,

```
<h:panelGroup id="foo">
   ... (some complex UI here) ...
</h:panelGroup>
<f:websocket channel="someChannel" scope="view"
            onmessage="pushed" />
<h:form>
   <h:commandScript name="pushed"
                    action="#{bean.pushed}" render=":foo" />
</h:form>
```

If you pass a Map<String, V> or a JavaBean as push message object, then all entries/properties will transparently be available as request parameters in the command script method #{bean.pushed}.

#### 10.4.2 Standard HTML RenderKit Tag Library

This tag library must be equivalent to the one specified in Section 9.5 "Standard HTML RenderKit Tag Library".

The following additional renderers are added to the ones defined in the other section.

**TABLE 10-6** Renderers Unique to Facelets

getComponentType()	getRendererType()	custom action name
javax.faces.Command	javax.faces.Script	commandScript
javax.faces.Script	javax.faces.Websocket	does not apply

#### 10.4.3 Facelet Templating Tag Library

This tag library is the specified version of the ui: tag library found in pre JSF 2.0 Facelets. The specification for this library can be found in the VDLDocs for the ui: library.

#### 10.4.4 Composite Component Tag Library

This tag library is used to declare composite components. The specification for this tag library can be found in the VDLDocs for the composite: library.

#### 10.4.5 JSTL Core and Function Tag Libraries

Facelets exposes a subset of the JSTL Core tag library and the entirety of the JSTL Function tag library. Please see the VDLDocs for the JSTL Core and JSTL Functions tag libraries for the normative specification.

### 10.5 Assertions relating to the construction of the view hierarchy

[P1-start processListenerForAnnotation] When the VDL calls for the creation of a UIComponent instance, after calling Application.createComponent() to instantiate the component instance, and after calling setRendererType () on the newly instantiated component instance, the following action must be taken.

- Obtain the Renderer for this component. If no Renderer is present, ignore the following steps.
- Call getClass() on the Renderer instance and inspect if the ListenerFor annotation is present. If so, inspect if the Renderer instance implements ComponentSystemEventListener. If neither of these conditions are true, ignore the following steps.
- Obtain the value of the systemEventClass() property of the ListenerFor annotation on the Renderer instance.
- Call subscribeToEvent() on the UIComponent instance from which the Renderer instance was obtained, using the systemEventClass from the annotation as the second argument, and the Renderer instance as the third argument.

[P1-end]

# Using JSF in Web Applications

This specification provides JSF implementors significant freedom to differentiate themselves through innovative implementation techniques, as well as value-added features. However, to ensure that web applications based on JSF can be executed unchanged across different JSF implementations, the following additional requirements, defining how a JSF-based web application is assembled and configured, must be supported by all JSF implementations.

# 11.1 Web Application Deployment Descriptor

JSF-based applications are web applications that conform to the requirements of the Java Servlet Specification (version 2.3 or later), and also use the facilities defined in this specification. Conforming web applications are packaged in a web application archive (WAR), with a well-defined internal directory structure. A key element of a WAR is the web application deployment descriptor, an XML document that describes the configuration of the resources in this web application. This document is included in the WAR file itself, at resource path /WEB-INF/web.xml.

Portable JSF-based web applications must include the following configuration elements, in the appropriate portions of the web application deployment descriptor. Element values that are rendered in *italics* represent values that the application developer is free to choose. Element values rendered in **bold** represent values that must be utilized exactly as shown.

Executing the request processing lifecycle via other mechanisms is also allowed (for example, an MVC-based application framework can incorporate calling the correct phase implementations in the correct order); however, all JSF implementations must support the functionality described in this chapter to ensure application portability.

### 11.1.1 Servlet Definition

JSF implementations must provide request processing lifecycle services through a standard servlet, defined by this specification. [P1-start-servlet]This servlet must be defined, in the deployment descriptor of an application that wishes to employ this portable mechanism, as follows:

```
<servlet>
    <servlet-name> faces-servlet-name </servlet-name>
    <servlet-class>
        javax.faces.webapp.FacesServlet
    </servlet-class>
    </servlet>
```

The servlet name, denoted as faces-servlet-name above, may be any desired value; however, the same value must be used in the servlet mapping (see Section 11.1.2 "Servlet Mapping").[P1-end]

In addition to FacesServlet, JSF implementations may support other ways to invoke the JavaServer Faces request processing lifecycle, but applications that rely on these mechanisms will not be portable.

#### 11.1.2 Servlet Mapping

All requests to a web application are mapped to a particular servlet based on matching a URL pattern (as defined in the Java Servlet Specification) against the portion of the request URL after the context path that selected this web application. [P1-start-mapping]JSF implementations must support web application that define a <servlet-mapping> that maps any valid url-pattern to the FacesServlet. [Pl-end]Prefix or extension mapping may be used. When using prefix mapping, the following mapping is recommended, but not required:

```
<servlet-mapping>
  <servlet-name> faces-servlet-name </servlet-name>
  <url-pattern>/faces/*</url-pattern>
</servlet-mapping>
```

When using extension mapping the following mapping is recommended, but not required:

```
<servlet-mapping>
  <servlet-name> faces-servlet-name </servlet-name>
   <url-pattern>*.faces</url-pattern>
</servlet-mapping>
```

In addition to FacesServlet, JSF implementations may support other ways to invoke the JavaServer Faces request processing lifecycle, but applications that rely on these mechanisms will not be portable.

#### 11.1.3 **Application Configuration Parameters**

Servlet containers support application configuration parameters that may be customized by including <contextparam> elements in the web application deployment descriptor. [P1-start-configParams] All JSF implementations are required to support the following application configuration parameter names:

- javax.faces.ALWAYS PERFORM VALIDATION WHEN REQUIRED IS TRUE -- See the javadocs for the javax.faces.component.UIInput.ALWAYS PERFORM VALIDATION WHEN REQUIRED IS TRUE for the specification of this feature.
- javax.faces.CLIENT WINDOW MODE -- The context-param that controls the operation of the ClientWindow feature. See the javadocs for the constant javax.faces.lifecycle.ClientWindow.CLIENT WINDOW MODE PARAM NAME for the specification of this feature.
- javax.faces.CONFIG FILES -- Comma-delimited list of context-relative resource paths under which the JSF implementation will look for application configuration resources (see Section 11.4.5 "Application Configuration Resource Format"), before loading a configuration resource named "/WEB-INF/faces-config.xml" (if such a resource exists). If "/WEB-INF/faces-config.xml" is present in the list, it must be ignored.
- javax.faces.DATETIMECONVERTER DEFAULT TIMEZONE IS SYSTEM TIMEZONE -- If this param is set, and calling toLowerCase () .equals ("true") on a String representation of its value returns true, Application.createConverter() must guarantee that the default for the timezone of all javax.faces.convert.DateTimeConverter instances must be equal to TimeZone.getDefault() instead of "GMT".

- javax.faces.DEFAULT\_SUFFIX -- Allow the web application to define an alternate suffix for JSP pages containing JSF content. See the javadocs for the symbolic constant ViewHandler.DEFAULT SUFFIX PARAM NAME for the complete specification.
- javax.faces.DISABLE\_FACELET\_JSF\_VIEWHANDLER -- If this param is set, and calling toLowerCase().equals("true") on a String representation of its value returns true, the default ViewHandler must behave as specified in the latest 1.2 version of this specification. Any behavior specified in Section 7.7.2 "Default ViewDeclarationLanguage Implementation" and implemented in the default ViewHandler that pertains to handling requests for pages authored in the JavaServer Faces View Declaration Language must not be executed by the runtime.

For backward compatibility with previous versions of Facelets, the value DISABLE FACELET JSF VIEWHANDLER must be supported.

- javax.faces.DISABLE\_FACESSERVLET\_TO\_XHTML -- If this param is set, and calling toLowerCase().equals("true") on a String representation of its value returns true, the default mapping of the FacesServlet to \*.xhtml must not take effect.
- javax.faces.FACELETS\_LIBRARIES -- If this param is set, the runtime must interpret it as a semicolon (;) separated list of paths, starting with "/" (without the quotes). The runtime must interpret each entry in the list as a path relative to the web application root and interpret the file found at that path as a facelet tag library, conforming to the facelet taglibrary schema and expose the tags therein according to Section 10.3.2 "Facelet Tag Library mechanism". The runtime must also consider the facelets.LIBRARIES param name as an alias to this param name for backwards compatibility with existing facelets tag libraries.
- javax.faces.FACELETS\_BUFFER\_SIZE -- The buffer size to set on the response when the ResponseWriter is generated. By default the value is 1024. A value of -1 will not assign a buffer size on the response. This should be increased if you are using development mode in order to guarantee that the response isn't partially rendered when an error is generated. The runtime must also consider the facelets.BUFFER\_SIZE param name as an alias to this param name for backwards compatibility with existing facelets tag libraries.
- javax.faces.FACELETS\_DECORATORS -- A semicolon (;) delimited list of class names of type javax.faces.view.facelets.TagDecorator, with a no-argument constructor. These decorators will be loaded when the first request for a Facelets VDL view hits the ViewHandler for page compilation. The runtime must also consider the facelets.DECORATORS param name as an alias to this param name for backwards compatibility with existing facelets tag libraries.
- javax.faces.FACELETS\_REFRESH\_PERIOD -- When a page is requested, what interval in seconds should the compiler check for changes. If you don't want the compiler to check for changes once the page is compiled, then use a value of -1. Setting a low refresh period helps during development to be able to edit pages in a running application. The runtime must also consider the facelets.REFRESH\_PERIOD param name as an alias to this param name for backwards compatibility with existing facelets tag libraries.
- javax.faces.FACELETS\_RESOURCE\_RESOLVER -- If this param is set, the runtime must interpret its value as a fully qualified classname of a java class that extends javax.faces.view.facelets.ResourceResolver and has a zero argument public constructor or a one argument public constructor where the type of the argument is ResourceResolver. If this param is set and its value does not conform to those requirements, the runtime must log a message and continue. If it does conform to these requirements and has a one-argument constructor, the default ResourceResolver must be passed to the constructor. If it has a zero argument constructor it is invoked directly. In either case, the new ResourceResolver replaces the old one. The runtime must also consider the facelets.RESOURCE\_RESOLVER param name as an alias to this param name for backwards compatibility with existing facelets tag libraries.

Related to this param is the corresponding annotation,

javax.faces.view.facelets.FaceletsResourceResolver. The presence of this annotation must be ignored if the corresponding param has been specified. If present, this annotation must be attached to a class that extends javax.faces.view.facelets.ResourceResolver. If more than one class in the application has this annotation, an informative error message with logging level SEVERE must be logged indicating this case. Exactly one of the classes with the annotation must be taken to be the ResourceResolver for the application and any other classes with the annotation must be ignored. See Section 11.4.8 "Ordering of Artifacts" for the means to put application configuration resources in order such that the chosen class can be defined. The same rules regarding decoration of the instance as listed above must apply to the annotated class.

- javax.faces.FACELETS\_SKIP\_COMMENTS -- If this param is set, and calling toLowerCase().equals("true") on a String representation of its value returns true, the runtime must ensure that any XML comments in the Facelets source page are not delivered to the client. The runtime must also consider the facelets.SKIP\_COMMENTS param name as an alias to this param name for backwards compatibility with existing facelets tag libraries.
- javax.faces.FACELETS\_SUFFIX -- Allow the web application to define an alternate suffix for Facelet based XHTML pages containing JSF content. See the javadocs for the symbolic constant ViewHandler.FACELETS SUFFIX PARAM NAME for the complete specification.
  - javax.faces.FACELETS\_VIEW\_MAPPINGS -- If this param is set, the runtime must interpret it as a semicolon (;) separated list of strings that is used to forcibly declare that certain pages in the application must be interpreted as using Facelets, regardless of their extension. The runtime must also consider the facelets.VIEW\_MAPPINGS param name as an alias to this param name for backwards compatibility with existing facelets applications. See the javadocs for the symbolic constant ViewHandler.FACELETS\_VIEW\_MAPPINGS\_PARAM\_NAME for the complete specification.
- javax.faces.FULL\_STATE\_SAVING\_VIEW\_IDS -- The runtime must interpret the value of this parameter as a comma separated list of view IDs, each of which must have their state saved using the state saving mechanism specified in JSF 1.2.
- javax.faces.INTERPRET\_EMPTY\_STRING\_SUBMITTED\_VALUES\_AS\_NULL -- If this param is set, and calling toLowerCase().equals("true") on a String representation of its value returns true, any implementation of UIInput.validate() must take the following additional action.
  - If the javax.faces.INTERPRET\_EMPTY\_STRING\_SUBMITTED\_VALUES\_AS\_NULL context parameter value is true (ignoring case), and UIInput.getSubmittedValue() returns a zero-length String call UIInput.setSubmittedValue(null) and continue processing using null as the current submitted value
- javax.faces.LIFECYCLE\_ID -- Lifecycle identifier of the Lifecycle instance to be used when processing JSF requests for this web application. If not specified, the JSF default instance, identified by LifecycleFactory.DEFAULT LIFECYCLE, must be used.
- javax.faces.PARTIAL\_STATE\_SAVING --The ServletContext init parameter consulted by the runtime to determine if the partial state saving mechanism should be used.
  If undefined, the runtime must determine the version level of the application.
  - For applications versioned at 1.2 and under, the runtime must not use the partial state saving mechanism.
  - For applications versioned at 2.0 and above, the runtime must use the partial state saving mechanism.
- If this parameter is defined, and the application is versioned at 1.2 and under, the runtime must not use the partial state saving mechanism. Otherwise, If this param is defined, and calling toLowerCase().equals("true") on a String representation of its value returns true, the runtime must use partial state mechanism. Otherwise the partial state saving mechanism must not be used.
- javax.faces.PROJECT\_STAGE -- A human readable string describing where this particular JSF application is in the software development lifecycle. Valid values are "Development", "UnitTest", "SystemTest", or "Production", corresponding to the enum constants of the class javax.faces.application.ProjectStage. It is also possible to set this value via JNDI. See the javadocs for Application.getProjectStage().
- ? javax.faces.SEPARATOR\_CHAR --The context param that allows the character used to separate segments in a UIComponent clientId to be set on a per-application basis.
- javax.faces.SERIALIZE\_SERVER\_STATE --If this param is set, and calling toLowerCase().equals("true") on a String representation of its value returns true, and the javax.faces.STATE\_SAVING\_METHOD is set to "server" (as indicated below), the server state must be guaranteed to be Serializable such that the aggregate state implements java.io.Serializable. The intent of this parameter is to ensure that the act of writing out the state to an ObjectOutputStream would not throw a NotSerializableException, but the runtime is not required verify this before saving the state.
- javax.faces.STATE\_SAVING\_METHOD -- The location where state information is saved. Valid values are "server" (typically saved in HttpSession) and "client (typically saved as a hidden field in the subsequent form submit). If not specified, the default value "server" must be used. When examining the parameter value, the runtime must ignore case.

- javax.faces.VALIDATE\_EMPTY\_FIELDS -- If this param is set, and calling toLowerCase().equals("true") on a String representation of its value returns true, all submitted fields will be validated. This is necessary to allow the model validator to decide whether null or empty values are allowable in the current application. If the value is false, null or empty values will not be passed to the validators. If the value is the string "auto", the runtime must check if JSR-303 Beans Validation is present in the current environment. If so, the runtime must proceed as if the value "true" had been specified. If JSR-303 Beans Validation is not present in the current environment, the runtime most proceed as if the value "false" had been specified. If the param is not set, the system must behave as if the param was set with the value "auto".
- javax.faces.validator.DISABLE\_DEFAULT\_BEAN\_VALIDATOR -- If this param is set, and calling toLowerCase().equals("true") on a String representation of its value returns true, the runtime must not automatically add the validator with validator-id equal to the value of the symbolic constant javax.faces.validator.VALIDATOR\_ID to the list of default validators. Setting this parameter to true will have the effect of disabling the automatic installation of Bean Validation to every input component in every view in the application, though manual installation is still possible.
- javax.faces.validator.ENABLE\_VALIDATE\_WHOLE\_BEAN -- If this param is set, and calling toLowerCase().equals("true") on a String representation of its value returns true, the <f:validateWholeBean /> tag is enabled. If not set or set to false, this tag is a no-op.
- javax.faces.VIEWROOT\_PHASE\_LISTENER\_QUEUES\_EXCEPTIONS -- If this param is set, and calling toLowerCase().equals("true") on a String representation of its value returns true, exceptions thrown by PhaseListeners installed on the UIViewRoot are queued to the ExceptionHandler instead of being logged and swallowed. If this param is not set or is set to false, the old behavior prevails.
- javax.faces.ENABLE\_WEBSOCKET\_ENDPOINT -- Enable WebSocket support. See the javadoc for
   javax.faces.component.UIWebsocket.
- javax.faces.WEBAPP RESOURCES DIRECTORY

If this param is set, the runtime must interpret its value as a path, relative to the web app root, where resources are to be located. This param value must not start with a "/", though it may contain "/" characters. If no such param exists, or its value is invalid, the value "resources", without the quotes, must be used by the runtime as the value.

? javax.faces.WEBAPP\_CONTRACTS\_DIRECTORY

If this param is set, the runtime must interpret its value as a path, relative to the web app root, where resource library contracts are to be located. This param value must not start with a "/", though it may contain "/" characters. If no such param exists, or its value is invalid, the value "contracts", without the quotes, must be used by the runtime as the value.

? [P1-end]

JSF implementations may choose to support additional configuration parameters, as well as additional mechanisms to customize the JSF implementation; however, applications that rely on these facilities will not be portable to other JSF implementations.

# 11.2 Included Classes and Resources

A JSF-based application will rely on a combination of APIs, and corresponding implementation classes and resources, in addition to its own classes and resources. The web application archive structure identifies two standard locations for classes and resources that will be automatically made available when a web application is deployed:

- ? /WEB-INF/classes -- A directory containing unpacked class and resource files.
- WEB-INF/lib -- A directory containing JAR files that themselves contain class files and resources.

In addition, servlet and portlet containers typically provide mechanisms to share classes and resources across one or more web applications, without requiring them to be included inside the web application itself.

The following sections describe how various subsets of the required classes and resources should be packaged, and how they should be made available.

# 11.2.1 Application-Specific Classes and Resources

Application-specific classes and resources should be included in /WEB-INF/classes or /WEB-INF/lib, so that they are automatically made available upon application deployment.

## 11.2.2 Servlet and JSP API Classes (javax.servlet.\*)

These classes will typically be made available to all web applications using the shared class facilities of the servlet container. Therefore, these classes should not be included inside the web application archive.

## 11.2.3 JSP Standard Tag Library (JSTL) API Classes (javax.servlet.jsp.jstl.\*)

These classes will typically be made available to all web applications using the shared class facilities of the servlet container. Therefore, these classes should not be included inside the web application archive.

# 11.2.4 JSP Standard Tag Library (JSTL) Implementation Classes

These classes will typically be made available to all web applications using the shared class facilities of the servlet container. Therefore, these classes should not be included inside the web application archive.

## 11.2.5 JavaServer Faces API Classes (javax.faces.\*)

These classes will typically be made available to all web applications using the shared class facilities of the servlet container. Therefore, these classes should not be included inside the web application archive.

## 11.2.6 JavaServer Faces Implementation Classes

These classes will typically be made available to all web applications using the shared class facilities of the servlet container. Therefore, these classes should not be included inside the web application archive.

## 11.2.6.1 FactoryFinder

javax.faces.FactoryFinder implements the standard discovery algorithm for all factory objects specified in the JavaServer Faces APIs. For a given factory class name, a corresponding implementation class is searched for based on the following algorithm. Items are listed in order of decreasing search precedence:

- If a default JavaServer Faces configuration file (/WEB-INF/faces-config.xml) is bundled into the web application, and it contains a factory entry of the given factory class name, that factory class is used.
- 2. If the JavaServer Faces configuration resource(s) named by the javax.faces.CONFIG\_FILES ServletContext init parameter (if any) contain any factory entries of the given factory class name, those factories are used, with the last one taking precedence.
- 3. If there are any META-INF/faces-config.xml resources bundled any JAR files in the web ServletContext's resource paths, the factory entries of the given factory class name in those files are used, with the last one taking precedence.

- 4. If a META-INF/services/{factory-class-name} resource is visible to the web application class loader for the calling application (typically as a result of being present in the manifest of a JAR file), its first line is read and assumed to be the name of the factory implementation class to use.
- 5. If none of the above steps yield a match, the JavaServer Faces implementation specific class is used.

If any of the factories found on any of the steps above happen to have a one-argument constructor, with argument the type being the abstract factory class, that constructor is invoked, and the previous match is passed to the constructor. For example, say the container vendor provided an implementation of FacesContextFactory, and identified it in META-INF/services/javax.faces.context.FacesContextFactory in a jar on the webapp ClassLoader. Also say this implementation provided by the container vendor had a one argument constructor that took a FacesContextFactory instance. The FactoryFinder system would call that one-argument constructor, passing the implementation of FacesContextFactory provided by the JavaServer Faces implementation.

If a Factory implementation does not provide a proper one-argument constructor, it must provide a zero-arguments constructor in order to be successfully instantiated.

Once the name of the factory implementation class is located, the web application class loader for the calling application is requested to load this class, and a corresponding instance of the class will be created. A side effect of this rule is that each web application will receive its own instance of each factory class, whether the JavaServer Faces implementation is included within the web application or is made visible through the container's facilities for shared libraries.

```
public static Object getFactory(String factoryName);
```

Create (if necessary) and return a per-web-application instance of the appropriate implementation class for the specified JavaServer Faces factory class, based on the discovery algorithm described above.

JSF implementations must also include implementations of the several factory classes. In order to be dynamically instantiated according to the algorithm defined above, the factory implementation class must include a public, no-arguments constructor. [P1-start-factoryNames]For each of the public static final String fields on the class FactoryFinder whose field names end with the string "\_FACTORY" (without the quotes), the implementation must provide an implementation of the corresponding Factory class using the algorithm described earlier in this section.[P1-end]

#### 11.2.6.2 FacesServlet

FacesServlet is an implementation of javax.servlet.Servlet that accepts incoming requests and passes them to the appropriate Lifecycle implementation for processing. This servlet must be declared in the web application deployment descriptor, as described in Section 11.1.1 "Servlet Definition", and mapped to a standard URL pattern as described in Section 11.1.2 "Servlet Mapping".

```
public void init(ServletConfig config) throws ServletException;
```

Acquire and store references to the FacesContextFactory and Lifecycle instances to be used in this web application. For the LifecycleInstance, first consult the init-param set for this FacesServlet instance for a parameter of the name javax.faces.LIFECYCLE\_ID. If present, use that as the lifecycleID attribute to the getLifecycle() method of LifecycleFactory. If not present, consult the context-param set for this web application. If present, use that as the lifecycleID attribute to the getLifecycle() method of LifecycleFactory. If neither param set has a value for javax.faces.LIFECYCLE\_ID, use the value DEFAULT. As an implementation note, please take care to ensure that all PhaseListener instances defined for the application are installed on all lifecycles created during this process.

```
public void destroy();
```

Release the FacesContextFactory and Lifecycle references that were acquired during execution of the init() method.

public void service(ServletRequest request, ServletResponse response) throws IOException, ServletException;

For each incoming request, the following processing is performed:

- Using the FacesContextFactory instance stored during the init() method, call the getFacesContext() method to acquire a FacesContext instance with which to process the current request.
- ? Call the execute() method of the saved Lifecycle instance, passing the FacesContext instance for this request as a parameter. If the execute() method throws a FacesException, re-throw it as a ServletException with the FacesException as the root cause.
- Call the render() method of the saved Lifecycle instance, passing the FacesContext instance for this request as a parameter. If the render() method throws a FacesException, re-throw it as a ServletException with the FacesException as the root cause.
- ? Call the release() method on the FacesContext instance, allowing it to be returned to a pool if the JSF implementation uses one.

[P1-start-servletParams] The FacesServlet implementation class must also declare two static public final String constants whose value is a context initialization parameter that affects the behavior of the servlet:

- CONFIG\_FILES\_ATTR -- the context initialization attribute that may optionally contain a comma-delimited list of context relative resources (in addition to /WEB-INF/faces-config.xml which is always processed if it is present) to be processed. The value of this constant must be "javax.faces.CONFIG FILES".
- LIFECYCLE\_ID\_ATTR -- the lifecycle identifier of the Lifecycle instance to be used for processing requests to this application, if an instance other than the default is required. The value of this constant must be "javax.faces.LIFECYCLE\_ID".[P1-end]

### 11.2.6.3 UIComponentELTag

[P1-start-uicomponenteltag] UIComponentELTag is an implementation of javax.servlet.jsp.tagext.BodyTag, and must be the base class for any JSP custom action that corresponds to a JSF UIComponent.[P1-end] See Chapter 9 "Integration with JSP, and the Javadocs for UIComponentELTag, for more information about using this class as the base class for your own UIComponent custom action classes.

### 11.2.6.4 FacetTag

JSP custom action that adds a named facet (see Section 3.1.9 "Facet Management") to the UIComponent associated with the closest parent UIComponent custom action. See Section 9.4.6 "<f:facet>".

### 11.2.6.5 ValidatorTag

JSP custom action (and convenience base class) that creates and registers a Validator instance on the UIComponent associated with the closest parent UIComponent custom action. See Section 9.4.15 "<f:validateLength>", Section 9.4.16 "<f:validateRegex>", Section 9.4.17 "<f:validateLongRange>", and Section 9.4.18 "<f:validator>".

# 11.3 Deprecated APIs in the webapp package

Faces depends on version JSP 2.1 or later, and the JSP tags in Faces expose properties that leverage concepts specific to that release of JSP. Importantly, most Faces JSP tag attributes are either of type <code>javax.el.ValueExpression</code> or <code>javax.el.MethodExpression</code>. For backwards compatability with existing Faces component libraries that expose themselves as JSP tags, the existing classes relating to JSP have been deprecated and new ones introduced that leverage the EL API.

### 11.3.1 AttributeTag

[P1-start-attributetag]The faces implementation must now provide this class.[P1-end]

## 11.3.2 ConverterTag

This has been replaced with ConverterELTag

## 11.3.3 UIComponentBodyTag

All component tags now implement BodyTag by virtue of the new class UIComponentClassicTagBase implementing BodyTag. This class has been replaced by UIComponentELTag.

## 11.3.4 UIComponentTag

This component has been replaced by UIComponentELTag.

## 11.3.5 ValidatorTag

This component has been replaced by ValidatorELTag.

# 11.4 Application Configuration Resources

This section describes the JSF support for portable application configuration resources used to configure application components.

### 11.4.1 Overview

JSF defines a portable configuration resource format (as an XML document) for standard configuration information. Please see the Javadoc overview for a link, titled "faces-config XML Schema Documentation" to the XML Schema Definition for such documents.

One or more such application resources will be loaded automatically, at application startup time, by the JSF implementation. The information parsed from such resources will augment the information provided by the JSF implementation, as described below.

In addition to their use during the execution of a JSF-based web application, configuration resources provide information that is useful to development tools created by Tool Providers. The mechanism by which configuration resources are made available to such tools is outside the scope of this specification.

## 11.4.2 Application Startup Behavior

Implementations may check for the presence of a servlet-class definition of class javax.faces.webapp.FacesServlet in the web application deployment descriptor as a means to abort the configuration process and reduce startup time for applications that do not use JavaServer Faces Technology.

At application startup time, before any requests are processed, the [P1-start-startup]JSF implementation must process zero or more application configuration resources, located as follows

Make a list of all of the application configuration resources found using the following algorithm:

- Check for the existence of a context initialization parameter named javax.faces.CONFIG\_FILES. If it exists, treat it as a comma-delimited list of context relative resource paths (starting with a "/"), and add each of the specified resources to the list. If this parameter exists, skip the searching specified in the next bullet item in this list.
- Search for all resources that match either "META-INF/faces-config.xml" or end with ".faces-config.xml" directly in the "META-INF" directory. Each resource that matches that expression must be considered an application configuration resource.
- Using the java.util.ServiceLoader, locate all implementations of the javax.faces.ApplicationConfigurationResourceDocumentPopulator service. For each implementation, create a fresh org.w3c.dom.Document instance, configured to be in the XML namespace of the application configuration resource format, and invoke the implementation's populateApplicationConfigurationResource() method. If no exception is thrown, add the document to the list, otherwise log a message and continue.

Let this list be known as *applicationConfigurationResources* for discussion. Also, check for the existence of a web application configuration resource named "/WEB-INF/faces-config.xml", and refer to this as *applicationFacesConfig* for discussion, but do not put it in the list. When parsing the application configuration resources, the implementation must ensure that *applicationConfigurationResources* are parsed before *applicationFacesConfig*.[P1-end]

Please see Section 11.4.8 "Ordering of Artifacts" for details on the ordering in which the decoratable artifacts in the application configuration resources in *applicationConfigurationResources* and *applicationFacesConfig* must be processed.

This algorithm provides considerable flexibility for developers that are assembling the components of a JSF-based web application. For example, an application might include one or more custom <code>UIComponent</code> implementations, along with associated <code>Renderers</code>, so it can declare them in an application resource named "/WEB-INF/faces-config.xml" with no need to programmatically register them with <code>Application</code> instance. In addition, the application might choose to include a component library (packaged as a JAR file) that includes a "META-INF/faces-config.xml" resource. The existence of this resource causes components, renderers, and other JSF implementation classes that are stored in this library JAR file to be automatically registered, with no action required by the application.

Perform the actions specified in Section 11.4.3 "Faces Flows".

Perform the actions specified in Section 11.4.2.1 "Resource Library Contracts".

[P1-start-PostConstructApplicationEvent] The runtime must publish the javax.faces.event.PostConstructApplicationEvent immediately after all application configuration resources have been processed.[P1-end]

[P1-start-startupErrors]XML parsing errors detected during the loading of an application resource file are fatal to application startup, and must cause the application to not be made available by the container. JSF implementations that are part of a Java EE technology-compliant implementation are required to validate the application resource file against the XML schema for structural correctness. [P1-end]The validation is recommended, but not required for JSF implementations that are not part of a Java EE technology-compliant implementation.

### 11.4.2.1 Resource Library Contracts

[P1-start-ResourceLibraryContractScanning] If the parsing of the application configuration resources completed successfully, scan the application for resource library contracts. Any resource library contract as described in Section 2.7 "Resource Library Contracts" must be discovered at application startup time. The complete set of discovered contracts has no ordering semantics and effectively is represented as a Set<String> where the values are just the names of the resource libraries. If multiple sources in the application configuration resources contained <resource-library-contracts>, they are all merged into one element. Duplicates are resolved in as specified in Section 11.4.8 "Ordering of Artifacts". If the application configuration resources produced a <resource-library-contracts> element, create an implementation private data structure (called the "resource library contracts data structure") containing the mappings between viewId patterns and resource library contracts as listed by the contents of that element.

The <resource-library-contracts> element is contained with in the <application> element and contains one or more <contract-mapping> elements. Each <contract-mapping> element must one or more <url-pattern> elements and one or more <contract> elements.

The value of the <url-pattern> element may be any of the following.

- <sup>?</sup> The literal string \*, meaning all views should have these contracts applied.
- An absolute prefix mapping, relative to the web app root, such as /directoryName/\* meaning only views matching that prefix should have these contracts applied.
- An exact fully qualified file path, relative to the web app root, such as /directoryName/fileName.xhtml, meaning exactly that view should have the contracts applied.

See Section 7.7.2.2 "ViewDeclarationLanguage.calculateResourceLibraryContracts()" for the specification of how the values of the <url-pattern> are to be processed.

The value of the <contracts> element is a comma separated list of resource library contract names. A resource library contract name is the name of a directory within the contracts directory of the web app root, or the contracts directory within the META-INF/contracts JAR entry.

Only the contracts explicitly mentioned in the <resource-library-contracts> element are included in the data structure. If the information from the application configuration resources refers to a contract that is not available to the application, an informative error message must be logged.

If the application configuration resources did not produce a <resource-library-contracts> element, the data structure should be populated as if this were the contents of the <resource-library-contracts> element:

```
<resource-library-contracts>
     <contract-mapping>
          <url-pattern>*</url-pattern>
           <contracts>"all available contracts"</contracts>
           </contract-mapping>
           </resource-library-contracts>
```

Where "all available contracts" is replaced with a comma separated list of all the contracts discovered in the startup scan. In the case where there is no resource-library-contracts element in the application configuration resources, ordering of contracts is unspecified, which may lead to unexpected behavior in the case of multiple contracts that have the same contract declaration.

### 11.4.3 Faces Flows

[P1-start-FacesFlowScanning] If the parsing of the application configuration resources completed successfully, any XML based flow definitions in the application configuration resources will have been successfully discovered as well. The discovered flows must be exposed as thread safe immutable application scoped instances of <code>javax.faces.flow.Flow</code>, and made accessible to the runtime via the <code>FlowHandler</code>. If flows exist in the application, but the <code>javax.faces.CLIENT\_WINDOW\_MODE</code> context-param was not specified, the runtime must behave as if the value "url" (without the quotes) was specified for this context-param.

### 11.4.3.1 Defining Flows

Flows are defined using the <flow-definition> element. This element must have an id attribute which uniquely identifies the flow within the scope of the Application Configuration Resource file in which the element appears. To enable multiple flows with the same id to exist in an application, the <faces-config><name> element is taken to be the definingDocumentId of the flow. If no <name> element is specified, the empty string is taken as the value for definingDocumentId. Please see Section 7.5 "FlowHandler" for an overview of the flow feature. Note that a number of conventions exist to make defining flows simpler. These conventions are specified in Section 11.4.3.3 "Packaging Flows in Directories".

[P1-end]

### 11.4.3.2 Packaging Faces Flows in JAR Files

[P1-start-FacesFlowJarPackaging] The runtime must support packaging Faces Flows in JAR files as specified in this section. Any flows packaged in a jar file must have its flow definition included in a faces-config.xml file located at the META-INF/faces-config.xml JAR entry. This ensures that such flow definitions are included in the application configuration resources. Any view nodes included in the jar must be located within sub entries of the META-INF/flows/<flowName> JAR entry, where <flowName> is a JAR directory entry whose name is identical to that of a flow id in the corresponding faces-config.xml file. If there are @FlowScoped beans or beans with @FlowDefinition in the JAR, there must be a JAR entry named META-INF/beans.xml. This ensures that such beans and definitions are discovered by the runtime at startup. None of the flow definition conventions specified in Section 11.4.3.3 "Packaging Flows in Directories" apply when a flow is packaged in a JAR file. In other words, the flow must be explicitly declared in the JAR file's faces-config.xml.

[P1-end]

### 11.4.3.3 Packaging Flows in Directories

The view nodes of a flow need not be collected in any specific directory structure, but there is a benefit in doing so: flow definition conventions. [P1-start-FacesFlowDirectoryPackaging] If the <code>javax.faces.CONFIG\_FILES</code> context parameter includes references to files of the form <code>/<flowName>/<flowName>-flow.xml</code> or <code>/WEB-INF/<flowName>/<flowName>-flow.xml</code> or <code>/WEB-INF/<flow-Name>/<flowName>-flow.xml</code>, and if such files exist in the current application (even if they are zero length), they are treated as flow definitions. Flow definitions defined in this way must not be nested any deeper in the directory structure than one level deep from the web app root or the WEB-INF directory.

The following conventions apply to flows defined in this manner. Any flow definition in the corresponding -flow.xml file will override any of the conventions in the case of a conflict.

- ? Every vdl file in that directory is a view node of that flow.
- ? The start node of the flow is the view whose name is the same as the name of the flow.
- Navigation among any of the views in the directory is considered to be within the flow.
- ? The flow defining document id is the empty string.

In the case of a zero length flow definition file, the following also applies:

- There is one return node in the flow, whose id is the id of the flow with the string "-return" (without the quotes) appended to it. For example, if flowId is shopping, the return node id is shopping-return.
- ? The from-outcome of the return node is a string created with the following formula:
  "/" + flowId + "-return".

For each directory packaged flow definition, the runtime must synthesize an instance of javax.faces.flow.Flow that represents the union of the flow definition from the /<flowName>/<flowName>-flow.xml file for that directory, and any of the preceding naming conventions, with precedence being given to the -flow.xml file. Such Flow instances must be added to the FlowHandler before the PostConstructApplicationEvent is published.

[P1-end]

## 11.4.4 Application Shutdown Behavior

When the JSF runtime is directed to shutdown by its container, the following actions must be taken. [p1-start-application-shutdown]

- 1. Ensure that calls to FacesContext.getCurrentInstance() that happen during application shutdown return successfully, as specified in the Javadocs for that method.
- 2. Publish the javax.faces.event.PreDestroyApplicationEvent.
- 3. Call FactoryFinder.releaseFactories().

[p1-end]

## 11.4.5 Application Configuration Resource Format

Application configuration resources that are written to run on JSF 2.3 must include the following schema declaration and must conform to the schema shown in Chapter A "Appendix A - JSF Metadata

```
<faces-config
   xmlns="http://xmlns.jcp.org/xml/ns/javaee"
   xmlns:xsi="http://www.w3.org/2001/XMLSchema-instance"
   xsi:schemaLocation="http://xmlns.jcp.org/xml/ns/javaee
http://xmlns.jcp.org/xml/ns/javaee/web-facesconfig_2_3.xsd"
   version="2.3">
```

[P1-start-schema] Application configuration resources that are written to run on JSF 2.2 must include the following schema declaration and must conform to the schema shown in Chapter A "Appendix A - JSF Metadata:

```
<faces-config
    xmlns="http://xmlns.jcp.org/xml/ns/javaee"
    xmlns:xsi="http://www.w3.org/2001/XMLSchema-instance"
    xsi:schemaLocation="http://xmlns.jcp.org/xml/ns/javaee
http://xmlns.jcp.org/xml/ns/javaee/web-facesconfig_2_2.xsd"
    version="2.2">
```

Note that the "hostname" of the xmlns and xsi:schemaLocation attributes has changed from "java.sun.com" to "xmlns.jcp.org". The "xmlns.jcp.org" hostname must be used when using version="2.2" and web-facesconfig\_2\_2.xsd. It is not valid to use this hostname with versions prior to 2.2. Likewise, it is not valid to use the "java.sun.com" hostname when using version="2.2" and web-facesconfig\_2\_2.xsd.

Application configuration resources that are written to run on JSF 2.1 must include the following schema declaration:

```
<faces-config
    xmlns="http://java.sun.com/xml/ns/javaee"
    xmlns:xsi="http://www.w3.org/2001/XMLSchema-instance"
    xsi:schemaLocation="http://java.sun.com/xml/ns/javaee
http://java.sun.com/xml/ns/javaee/web-facesconfig_2_1.xsd"
    version="2.1">
```

Application configuration resources that are written to run on JSF 2.0 must include the following schema declaration:

```
<faces-config
    xmlns="http://java.sun.com/xml/ns/javaee"
    xmlns:xsi="http://www.w3.org/2001/XMLSchema-instance"
    xsi:schemaLocation="http://java.sun.com/xml/ns/javaee
http://java.sun.com/xml/ns/javaee/web-facesconfig_2_0.xsd"
    version="2.0">
```

Application configuration resources that are written to run on JSF 1.2 Application configuration resources must include the following schema declaration and must conform to the schema referenced in the schemalocation URI shown below:

```
<faces-config version="1.2" xmlns=
"http://java.sun.com/xml/ns/javaee"
   xmlns:xsi="http://www.w3.org/2001/XMLSchema-instance"
   xsi:schemaLocation="http://java.sun.com/xml/ns/javaee
   http://java.sun.com/xml/ns/javaee/web-facesconfig_1_2.xsd">
```

Application configuration resources that are written to run on JSF 1.1 implementations must use the DTD declaration and include the following DOCTYPE declaration:

```
<!DOCTYPE faces-config PUBLIC
    "-//Sun Microsystems, Inc.//DTD JavaServer Faces Config 1.1//EN"
    "http://java.sun.com/dtd/web-facesconfig_1_1.dtd">
```

Application configuration resources that are written to run on JSF 1.0 implementations must use the DTD declaration for the 1.0 DTD contained in the binary download of the JSF reference implementation. They must also use the following DOCTYPE declaration: [P1-end]

```
<!DOCTYPE faces-config PUBLIC
    "-//Sun Microsystems, Inc.//DTD JavaServer Faces Config 1.0//EN"
    "http://java.sun.com/dtd/web-facesconfig_1_0.dtd">
```

#### 11.4.6 Configuration Impact on JSF Runtime

```
<!DOCTYPE faces-config PUBLIC
    "-//Sun Microsystems, Inc.//DTD JavaServer Faces Config 1.1//EN"
    "http://java.sun.com/dtd/web-facesconfig_1_1.dtd">
```

The following XML elements<sup>1</sup> in application configuration resources cause registration of JSF objects into the corresponding factories or properties. It is an error if the value of any of these elements cannot be correctly parsed, loaded, set, or otherwise used by the implementation.

- /faces-config/component -- Create or replace a component type / component class pair with the Application instance for this web application.
- /faces-config/converter -- Create or replace a converter id / converter class or target class / converter class pair with the Application instance for this web application.
- ? /faces-config/render-kit -- Create and register a new RenderKit instance with the RenderKitFactory, if one does not already exist for the specified render-kit-id.
- /faces-config/render-kit/renderer -- Create or replace a component family + renderer id / renderer class pair with the RenderKit associated with the render-kit element we are nested in.
- ? /faces-config/validator -- Create or replace a validator id / validator class pair with the Application instance for this web application.

For components, converters, and validators, it is legal to replace the implementation class that is provided (by the JSF implementation) by default. This is accomplished by specifying the standard value for the <component-type>, <converter-id>, or <validator-id> that you wish to replace, and specifying your implementation class. To avoid class cast exceptions, the replacement implementation class must be a subclass of the standard class being replaced. For example, if you declare a custom Converter implementation class for the standard converter javax.faces.Integer, then your replacement class must be a subclass of javax.faces.convert.IntegerConverter.

For replacement Renderers, your implementation class must extend javax.faces.render.Renderer. However, to avoid unexpected behavior, your implementation should recognize all of the render-dependent attributes supported by the Renderer class you are replacing, and provide equivalent decode and encode behavior.

The following XML elements cause the replacement of the default implementation class for the corresponding functionality, provided by the JSF implementation. See *Section 11.4.7 "Delegating Implementation Support"* for more information about the classes referenced by these elements:

- 7 /faces-config/application/action-listener -- Replace the default ActionListener used to process ActionEvent events with an instance with the class specified. The contents of this element must be a fully qualified Java class name that, when instantiated, is an ActionListener.
- /faces-config/application/navigation-handler -- Replace the default NavigationHandler instance with the one specified. The contents of this element must be a fully qualified Java class name that, when instantiated, is a NavigationHandler.
- /faces-config/application/property-resolver -- Replace the default PropertyResolver instance with the one specified. The contents of this element must be a fully qualified Java class name that, when instantiated, is a PropertyResolver.
- <sup>7</sup> /faces-config/application/resource-handler -- Replace the default ResourceHandler instance with the one specified. The contents of this element must be a fully qualified Java class name that, when instantiated, is a ResourceHandler.
- /faces-config/application/search-expression-handler -- This element contains the fully qualified class name of the concrete javax.faces.component.search.SearchExpressionHandler implementation class that will be used for processing of a search expression.

<sup>1.</sup> Identified by XPath selection expressions.

- /faces-config/application/search-keyword-resolver -- This element contains the fully qualified class name of the concrete javax.faces.component.search.SearchKeywordResolver implementation class that will be used during the processing of a search expression keyword.
- ? /faces-config/application/state-manager -- Replace the default StateManager instance with the one specified.

  The contents of this element must be a fully qualified Java class name that, when instantiated, is a StateManager.
- /faces-config/application/system-event-listener -- Instantiate a new instance of the class specified as the content within a nested system-event-listener-class element, which must implement SystemEventListener. This instance is referred to as systemEventListener for discussion. If a system-event-class is specified as a nested element within system-event-listener, it must be a class that extends SystemEvent and has a public zero-arguments constructor. The Class object for system-event-class is obtained and is referred to as systemEventClass for discussion. If system-event-class is not specified, SystemEvent.class must be used as the value of systemEventClass. If source-class is specified as a nested element within system-event-listener, it must be a fully qualified class name. The Class object for source-class is obtained and is referred to as sourceClass for discussion. If source-class is not specified, let sourceClass be null. Obtain a reference to the Application instance and call subscribeForEvent (facesEventClass, sourceClass, systemEventListener), passing the arguments as assigned in the discussion.
- <sup>7</sup> /faces-config/application/variable-resolver -- Replace the default VariableResolver instance with the one specified. The contents of this element must be a fully qualified Java class name that, when instantiated, is a VariableResolver.
- <sup>7</sup> /faces-config/application/view-handler -- Replace the default ViewHandler instance with the one specified. The contents of this element must be a fully qualified Java class name that, when instantiated, is a ViewHandler.

The following XML elements cause the replacement of the default implementation class for the corresponding functionality, provided by the JSF implementation. Each of the referenced classes must have a public zero-arguments constructor:

- /faces-config/factory/application-factory -- Replace the default ApplicationFactory instance with the one specified. The contents of this element must be a fully qualified Java class name that, when instantiated, is an ApplicationFactory.
- /faces-config/factory/client-window-factory -- Replace the default ClientWindowFactory instance with the one specified. The contents of this element must be a fully qualified Java class name that, when instantiated, is a ClientWindowFactory.
- /faces-config/factory/exception-handler-factory -- Replace the default ExceptionHandlerFactory instance with the one specified. The contents of this element must be a fully qualified Java class name that, when instantiated, is a ExceptionHandlerFactory.
- /faces-config/factory/faces-context-factory -- Replace the default FacesContextFactory instance with the one specified. The contents of this element must be a fully qualified Java class name that, when instantiated, is a FacesContextFactory.
- /faces-config/factory/flash-factory -- Replace the default FlashFactory instance with the one specified. The contents of this element must be a fully qualified Java class name that, when instantiated, is a FlashFactory.
- <sup>7</sup> /faces-config/factory/flow-handler-factory -- Replace the default FlowHandlerFactory instance with the one specified. The contents of this element must be a fully qualified Java class name that, when instantiated, is a FlowHandlerFactory.
- /faces-config/factory/lifecycle-factory -- Replace the default LifecycleFactory instance with the one specified. The contents of this element must be a fully qualified Java class name that, when instantiated, is a LifecycleFactory.
- <sup>7</sup> /faces-config/factory/render-kit-factory -- Replace the default RenderKitFactory instance with the one specified. The contents of this element must be a fully qualified Java class name that, when instantiated, is a RenderKitFactory.
- /faces-config/factory/search-expression-context-kit-factory -- This element contains the fully qualified class name of the concrete SearchExpressionContextFactory implementation class that will be called when FactoryFinder.getFactory(SEARCH EXPRESSION CONTEXT FACTORY) is called.

/faces-config/factory/view-declaration-language-factory -- Replace the default ViewDeclarationLanguageFactory instance with the one specified. The contents of this element must be a fully qualified Java class name that, when instantiated, is a ViewDeclarationLanguageFactory.

The following XML elements cause the addition of event listeners to standard JSF implementation objects, as follows. Each of the referenced classes must have a public zero-arguments constructor.

/faces-config/lifecycle/phase-listener -- Instantiate a new instance of the specified class, which must implement PhaseListener, and register it with the Lifecycle instance for the current web application.

In addition, the following XML elements influence the runtime behavior of the JSF implementation, even though they do not cause registration of objects that are visible to a JSF-based application.

- ? /faces-config/managed-bean -- Make the characteristics of a managed bean with the specified managed-beanname available to the default VariableResolver implementation.
- /faces-config/navigation-rule -- Make the characteristics of a navigation rule available to the default NavigationHandler implementation.

### 11.4.7 Delegating Implementation Support

[P1-decoratable\_artifacts] The runtime must support the decorator design pattern as specified below for the following artifacts.

- ? ActionListener
- ? ApplicationFactory
- ? ExceptionHandlerFactory
- ? FacesContextFactory
- ? FlashFactory
- ? FlowHandlerFactory
- ? LifecycleFactory
- ? NavigationHandler
- PartialViewContext
- ? PropertyResolver
- ? RenderKit
- ? RenderKitFactory
- ? ResourceHandler
- ? ResourceResolver
- ? StateManager
- ? TagHandlerDelegateFactory
- ? VariableResolver
- ? ViewHandler
- ? ViewDeclarationLanguage
- ? VisitContextFactory

[P1\_end\_decoratable\_artifacts]For all of these artifacts, the decorator design pattern is leveraged, so that if one provides a constructor that takes a single argument of the appropriate type, the custom implementation receives a reference to the implementation that was previously fulfilling the role. In this way, the custom implementation is able to override just a subset of the functionality (or provide only some additional functionality) and delegate the rest to the existing implementation.

The implementation must also support decoration of a RenderKit instance. At the point in time of when the <render-kit> element is processed in an application configuration resources, if the current RenderKitFactory already has a RenderKit instance for the <render-kit-id> within the <render-kit> element, and the Class whose fully qualified java class name is given as the value of the <render-kit-class> element within the <render-kit> element has a constructor that takes an RenderKit instance, the existing RenderKit for that <render-kit-id> must be passed to that constructor, and the RenderKit resulting from the executing of that constructor must be passed to RenderKitFactory.addRenderKit().

For example, say you wanted to provide a custom ViewHandler that was the same as the default one, but provided a different implementation of the calculateLocale() method. Consider this code excerpt from a custom ViewHandler:

```
public class MyViewHandler extends ViewHandler {
 public MyViewHandler() { }
 public MyViewHandler(ViewHandler handler) {
   super();
   oldViewHandler = handler;
 private ViewHandler oldViewHandler = null;
 // Delegate the renderView() method to the old handler
 public void renderView(FacesContext context, UIViewRoot view)
      throws IOException, FacesException {
   oldViewHandler.renderView(context, view);
 // Delegate other methods in the same manner
 // Overridden version of calculateLocale()
 public Locale calculateLocale(FacesContext context) {
   Locale locale = ... // Custom calculation
   return locale;
 }
```

The second constructor will get called as the application is initially configured by the JSF implementation, and the previously registered ViewHandler will get passed to it.

In version 1.2, we added new wrapper classes to make it easier to override a subset of the total methods of the class and delegate the rest to the previous instance. We provide wrappers for javax.faces.application.ViewHandler, javax.faces.application.StateManager, and javax.faces.context.ResponseWriter.For example, you could have a faces-config.xml file that contains the following:

```
<application>
  <view-handler>com.foo.NewViewHandler</view-handler>
  <state-manager>com.foo.NewStateManager</state-manager>
</application>
```

Where your implementations for these classes are simply:

```
package com.foo;
import javax.faces.application.ViewHandler;
import javax.faces.application.ViewHandlerWrapper;
public class NewViewHandler extends ViewHandlerWrapper {
   private ViewHandler oldViewHandler = null;
   public NewViewHandler(ViewHandler oldViewHandler) {
      this.oldViewHandler = oldViewHandler;
   public ViewHandler getWrapped() {
      return oldViewHandler;
package com.foo;
import javax.faces.application.StateManager;
import javax.faces.application.StateManagerWrapper;
public class NewStateManager extends StateManagerWrapper {
   private StateManager oldStateManager = null;
   public NewStateManager(StateManager oldStateManager) {
      this.oldStateManager = oldStateManager;
   public StateManager getWrapped() {
      return oldStateManager;
```

This allows you to override as many or as few methods as you'd like.

### 11.4.8 Ordering of Artifacts

Because the specification allows the application configuration resources to be composed of multiple files, discovered and loaded from several different places in the application, the question of ordering must be addressed. This section specifies how application configuration resource authors may declare the ordering requirements of their artifacts.

Section 11.4.2 "Application Startup Behavior" defines two concepts: applicationConfigurationResources and applicationFacesConfig. The former is an ordered list of all the application configuration resources except the one at "WEB-INF/faces-config.xml", and the latter is a list containing only the one at "WEB-INF/faces-config.xml".

An application configuration resource may have a top level <name> element of type javaee:java-identifierType. [P1-facesConfigIdStart]If a <name> element is present, it must be considered for the ordering of decoratable artifacts (unless the *duplicate name exception* applies, as described below).

Two cases must be considered to allow application configuration resources to express their ordering preferences.

1. Absolute ordering: an <absolute-ordering> element in the applicationFacesConfig

In this case, ordering preferences that would have been handled by case 2 below must be ignored.

Any <name > element direct children of the <absolute-ordering > must be interpreted as indicating the absolute ordering in which those named application configuration resources, which may or may not be present in applicationConfigurationResources, must be processed.

The <absolute-ordering> element may contain zero or one <others /> elements. The required action for this element is described below. If the <absolute-ordering> element does not contain an <others /> element, any application configuration resources not specifically mentioned within <name /> elements must be ignored.

Duplicate name exception: if, when traversing the children of <absolute-ordering>, multiple children with the same <name> element are encountered, only the first such occurrence must be considered.

If an <ordering> element appears in the applicationFacesConfig, an informative message must be logged and the element must be ignored.

2. Relative ordering: an <ordering> element within a file in the applicationConfigurationResources

An entry in applicationConfigurationResources may have an <ordering> element. If so, this element must contain zero or one <before> elements and zero or one <after> elements. The meaning of these elements is explained below

Duplicate name exception: if, when traversing the constituent members of applicationConfigurationResources, multiple members with the same <name> element are encountered, the application must log an informative error message including information to help fix the problem, and must fail to deploy. For example, one way to fix this problem is for the user to use absolute ordering, in which case relative ordering is ignored.

If an <absolute-ordering> element appears in an entry in applicationConfigurationResources, an informative message must be logged and the element must be ignored.

Consider this abbreviated but illustrative example, faces-configA, faces-configB and faces-configC are found in applicationConfigurationResources, while my-faces-config is the applicationFacesConfig. The principles that explain the ordering result follow the example code.

faces-configA:.

```
<faces-config>
 <name>A</name>
 <ordering><after><name>B</name></after></ordering>
 <application>
   <view-handler>com.a.ViewHandlerImpl</view-handler>
 </application>
 fecvcle>
   <phase-listener>com.a.PhaseListenerImpl</phase-listener>
 </lifecycle>
</faces-config>
```

#### faces-configB:.

```
<faces-config>
  <name>B</name>
  <application>
        <view-handler>com.b.ViewHandlerImpl</view-handler>
        </application>
        flifecycle>
            <phase-listener>com.b.PhaseListenerImpl</phase-listener>
        </lifecycle>
        </faces-config>
```

#### faces-configC:.

```
<faces-config>
  <name>C</name>
  <ordering><before><others /></before></ordering>
  <application>
        <view-handler>com.c.ViewHandlerImpl</view-handler>
        </application>
        lifecycle>
        <phase-listener>com.c.PhaseListenerImpl</phase-listener>
        </lifecycle>
        </faces-config>
```

#### my-faces-config:.

```
<faces-config>
  <name>my</name>
  <application>
        <view-handler>com.my.ViewHandlerImpl</view-handler>
        </application>
        ifecycle>
            <phase-listener>com.my.PhaseListenerImpl</phase-listener>
        </lifecycle>
        </faces-config>
```

In this example, the processing order for the applicationConfigurationResources and applicationFacesConfig will be.

```
Implementation Specific Config
C
B
A
my
```

The preceding example illustrates some, but not all, of the following principles.[P1-start-decoratableOrdering]

- ? <before> means the document must be ordered before the document with the name matching the name specified within the nested <name> element.
- ? <after> means the document must be ordered after the document with the name matching the name specified within the nested <name> element.
- ? There is a special element <others /> which may be included zero or one time within the <before> or <after> elements, or zero or one time directly within the <absolute-ordering> elements. The <others /> element must be handled as follows.

- The <others /> element represents a set of application configuration resources. This set is described as the set of all application configuration resources discovered in the application, minus the one being currently processed, minus the application configuration resources mentioned by name in the <ordering/> section. If this set is the empty set, at the time the application configuration resources are being processed, the <others /> element must be ignored.
  - If the <before> element contains a nested <others />, the document will be moved to the beginning of the list of sorted documents. If there are multiple documents stating Sefore><others />, they will all be at the beginning of the list of sorted documents, but the ordering within the group of such documents is unspecified.
  - If the <after> element contains a nested <others />, the document will be moved to the end of the list of sorted documents. If there are multiple documents requiring <after><others />, they will all be at the end of the list of sorted documents, but the ordering within the group of such documents is unspecified.
  - Within a <before> or <after> element, if an <others /> element is present, but is not the only <name> element within its parent element, the other elements within that parent must be considered in the ordering process.
  - If the <others /> element appears directly within the <absolute-ordering> element, the runtime must ensure that any application configuration resources in applicationConfigurationResources not explicitly named in the <absolute-ordering> section are included at that point in the processing order.
- 7 If a faces-config file does not have an <ordering> or <absolute-ordering> element the artifacts are assumed to not have any ordering dependency.
- 7 If the runtime discovers circular references, an informative message must be logged, and the application must fail to deploy. Again, one course of action the user may take is to use absolute ordering in the applicationFacesConfig.

The previous example can be extended to illustrate the case when applicationFacesConfig contains an ordering section. my-faces-config:.

```
<faces-config>
 <name>my</name>
 <absolute-ordering>
   <name>C</name>
   <name>A</name>
 </absolute-ordering>
 <application>
   <view-handler>com.my.ViewHandlerImpl</view-handler>
 </application>
 fecycle>
   <phase-listener>com.my.PhaseListenerImpl</phase-listener>
 </lifecycle>
</faces-config>
```

In this example, the constructor decorator ordering for ViewHandler would be C, A, my.

Some additional example scenarios are included below. All of these apply to the applicationConfigurationResources relative ordering case, not to the applicationFacesConfig absolute ordering case.

```
Document A - <after><others/><name>C</name></after>
Document B - <before><others/></before>
Document C - <after><others/></after>
Document D - no ordering
Document E - no ordering
Document F - <before><others/><name>B</name></before>
```

The valid parse order is F, B, D/E, C, A, where D/E may appear as D, E or E, D

The complete list of parse order solutions for the above example is

```
B,E,F,<no id>,C,D
B,E,F,<no_id>,D,C
E,B,F,<no id>,C,D
E,B,F,<no_id>,D,C
B,E,F,D,<no id>,C
E,B,F,D,<no id>,C
```

```
Document A - <after><name>B</name></after>
Document B - no ordering
Document C - <before><others/></before>
Doucment D - no ordering
```

Resulting parse order: C, B, D, A. The parse order could also be: C, D, B, A.

[P1-endDecoratableOrdering]

#### 11.4.9 **Example Application Configuration Resource**

The following example application resource file defines a custom UIComponent of type Date, plus a number of Renderers that know how to decode and encode such a component:

```
<?xml version="1.0"?>
<faces-config version="1.2" xmlns=
"http://java.sun.com/xml/ns/javaee"
  xmlns:xsi="http://www.w3.org/2001/XMLSchema-instance"
  xsi:schemaLocation="http://java.sun.com/xml/ns/javaee
  http://java.sun.com/xml/ns/javaee/web-facesconfig_1_2.xsd">
<!-- Define our custom component -->
<component>
 <description>
   A custom component for rendering user-selectable dates in
   various formats.
 </description>
 <display-name>My Custom Date</display-name>
 <component-type>Date</component-type>
 <component-class>
   com.example.components.DateComponent
 </component-class>
</component>
<!-- Define two renderers that know how to deal with dates -->
 <!-- No render-kit-id, so add them to default RenderKit -->
 <renderer>
   <display-name>Calendar Widget</display-name>
   <component-family>MyComponent/component-family>
   <renderer-type>MyCalendar</renderer-type>
   <renderer-class>
     com.example.renderers.MyCalendarRenderer
   </renderer-class>
 </renderer>
 <renderer>
   <display-name>Month/Day/Year</display-name>
   <renderer-type>MonthDayYear</renderer-type>
   <renderer-class>
     com.example.renderers.MonthDayYearRenderer
   </renderer-class>
 </renderer>
</render-kit>
</faces-config>
```

Additional examples of configuration elements that might be found in application configuration resources are in Section 5.3.1 "Managed Bean Configuration Example" and Section 7.4.3 "Example NavigationHandler Configuration".

# 11.5 Annotations that correspond to and may take the place of entries in the Application Configuration Resources

An implementation must support several annotation types that take may take the place of entries in the Application Configuration Resources. The implementation requirements are specified in this section.

#### 11.5.1 Requirements for scanning of classes for annotations

- Pl\_start-annotation-discovery]If the <faces-config> element in the WEB-INF/faces-config.xml file contains metadata-complete attribute whose value is "true", the implementation must not perform annotation scanning on any classes except for those classes provided by the implementation itself. Otherwise, continue as follows.
- If the runtime discovers a conflict between an entry in the Application Configuration Resources and an annotation, the entry in the Application Configuration Resources takes precedence.
- ? All classes in WEB-INF/classes must be scanned.
- For every jar in the application's WEB-INF/lib directory, if the jar contains a "META-INF/faces-config.xml" file or a file that matches the regular expression ".\*\.faces-config.xml" (even an empty one), all classes in that jar must be scanned.[P1 end-annotation-discovery]

# Lifecycle Management

In Chapter 2 "Request Processing Lifecycle," the required functionality of each phase of the request processing lifecycle was described. This chapter describes the standard APIs used by JSF implementations to manage and execute the lifecycle. Each of these classes and interfaces is part of the javax.faces.lifecycle package.

Page authors, component writers, and application developers, in general, will not need to be aware of the lifecycle management APIs—they are primarily of interest to tool providers and JSF implementors.

# 12.1 Lifecycle

Upon receipt of each JSF-destined request to this web application, the JSF implementation must acquire a reference to the Lifecycle instance for this web application, and call its execute() and render() methods to perform the request processing lifecycle. The Lifecycle instance invokes appropriate processing logic to implement the required functionality for each phase of the request processing lifecycle, as described in Section 2.2 "Standard Request Processing Lifecycle Phases".

```
public void execute(FacesContext context) throws FacesException;
public void render(FacesContext context) throws FacesException;
```

The execute() method performs phases up to, but not including, the *Render Response* phase. The render() method performs the Render Response phase. This division of responsibility makes it easy to support JavaServer Faces processing in a portlet-based environment.

As each phase is processed, registered PhaseListener instances are also notified. The general processing for each phase is as follows:

- From the set of registered PhaseListener instances, select the relevant ones for the current phase, where "relevant" means that calling getPhaseId() on the PhaseListener instance returns the phase identifier of the current phase, or the special value PhaseId.ANY PHASE.
- ? Call the beforePhase() method of each relevant listener, in the order that the listeners were registered.
- If no called listener called the FacesContext.renderResponse() or FacesContext.responseComplete() method, execute the functionality required for the current phase.
- Call the afterPhase() method of each relevant listener, in the reverse of the order that the listeners were registered.
- If the FacesContext.responseComplete() method has been called during the processing of the current request, or we have just completed the *Render Response* phase, perform no further phases of the request processing lifecycle.

If the FacesContext.renderResponse() method has been called during the processing of the current request, and we have not yet executed the *Render Response* phase of the request processing lifecycle, ensure that the next executed phase will be Render Response

```
public void addPhaseListener(PhaseListener listener);
public void removePhaseListener(PhaseListener listener);
```

These methods register or deregister a PhaseListener that wishes to be notified before and after the processing of each standard phase of the request processing lifecycle. Implementations should prevent duplicate PhaseListener registrations and log an exception if an attempt is made. The webapp author can declare a PhaseListener to be added using the phase-listener element of the application configuration resources file. Please see Section 12.3 "PhaseListener".

#### 12.2 PhaseEvent

This class represents the beginning or ending of processing for a particular phase of the request processing lifecycle, for the request encapsulated by the FacesContext instance passed to our constructor.

```
public PhaseEvent (FacesContext context, PhaseId phaseId, Lifecycle
lifecycle);
```

Construct a new PhaseEvent representing the execution of the specified phase of the request processing lifecycle, on the request encapsulated by the specified FacesContext instance. The Lifecycle instance must be the lifecycle used by the current FacesServlet that is processing the request. It will serve as the source of the java.util.EventObject from which PhaseEvent inherits.

```
public FacesContext getFacesContext();
public PhaseId getPhaseId();
```

Return the properties of this event instance. The specified FacesContext instance will also be returned if getSource() (inherited from the base EventObject class) is called.

#### 12.3 PhaseListener

This interface must be implemented by objects that wish to be notified before and after the processing for a particular phase of the request processing lifecycle, on a particular request. Implementations of PhaseListener must be programmed in a thread-safe manner.

```
public PhaseId getPhaseId();
```

The PhaseListener instance indicates for which phase of the request processing lifecycle this listener wishes to be notified. If PhaseId.ANY\_PHASE is returned, this listener will be notified for all standard phases of the request processing lifecycle.

```
public void beforePhase(PhaseEvent event);
public void afterPhase(PhaseEvent event);
```

The beforePhase() method is called before the standard processing for a particular phase is performed, while the afterPhase() method is called after the standard processing has been completed. The JSF implementation must guarantee that, if beforePhase() has been called on a particular instance, then afterPhase() will also be called, regardless of any Exceptions that may have been thrown during the actual execution of the lifecycle phase. For example, let's say there are three PhaseListeners attached to the lifecycle: A, B, and C, in that order. A.beforePhase() is called, and executes successfully. B.beforePhase() is called and throws an exception. [P1-start publishExceptionBefore] Any exceptions thrown during the beforePhase() listeners must be caught and published to the ExceptionHandler, as described below. [P1-end publishExceptionBefore] In this example, C.beforePhase() must not be called. Then the actual lifecycle phase executes. Any exceptions thrown during the execution of the actual phase, that reach the runtime code that implements the JSF lifecycle phase, [P1-start publishExceptionDuring] must be caught and and published to the ExceptionHandler, as described below[P1-end publishExceptionDuring]. When the lifecycle phase exits, due to an exeception or normal termination, the afterPhase() listeners must be called in reverse order from the beforePhase() listeners in the following manner. C.afterPhase() must not be called, since C.beforePhase() was not called. B.afterPhase() must not be called, since B.beforePhase() did not execute successfully. A.afterPhase() must be called. [P1-start publishExceptionAfter] Any exceptions thrown during the afterPhase() liseteners must be caught and published to the ExceptionHandler, as described below.[P1-start\_publishExceptionAfter]

The previous paragraph detailed several cases where exceptions should be published to the Exception handler. [P1-start\_publishExceptionSpec] The following action must be taken by the runtime to implement this requirement as well as an additional requirent to cause the ExceptionHandler to take action on the published Exception(s). The specification is shown in pseudocode. This code does not implement the before/after matching guarantees specified

above and is only intended to describe the specification for publishing and handling ExceptionQueuedEvent instances that arise from exceptions being thrown during the execution of a lifecycle phase. Methods shown in thisTypeface() are not a part of the API and are just included for discussion.

```
FacesContext facesContext = FacesContext.getCurrentInstance();
Application app = facesContext.getApplication();
ExceptionHandler handler = facesContext.getExceptionHandler();
try {
  callBeforePhaseListeners();
} catch (Throwable thrownException) {
  javax.faces.event.ExceptionEventContext eventContext =
    new ExceptionEventContext(thrownException, null,
                              facesContext.getPhaseId());
 eventContext.getAttributes().put(EventContext.IN BEFORE PHASE,
                                   Boolean.TRUE);
  app.publishEvent(ExceptionQueuedEvent.class, eventContext);
try {
  doCurrentPhase();
} catch (Throwable thrownException) {
  javax.faces.event.ExceptionEventContext eventContext =
   new ExceptionEventContext(thrownException, null,
                              facesContext.getPhaseId());
  app.publishEvent(ExceptionQueuedEvent.class, eventContext);
} finally {
  try {
    callAfterPhaseListeners();
  } catch (Throwable thrownException) {
    javax.faces.event.ExceptionEventContext eventContext =
      new ExceptionEventContext(thrownException, null,
                              facesContext.getPhaseId());
  eventContext.getAttributes().put(EventContext.IN AFTER PHASE,
                                   Boolean.TRUE);
    app.publishEvent(ExceptionQueuedEvent.class, eventContext);
 handler.handle();
```

body text.

#### [P1-end publishExceptionSpec]

PhaseListener implementations may affect the remainder of the request processing lifecycle in several ways, including:

- ? Calling renderResponse() on the FacesContext instance for the current request, which will cause control to transfer to the *Render Response* phase of the request processing lifecycle, once processing of the current phase is complete.
- Calling responseComplete() on the FacesContext instance for the current request, which causes processing of the request processing lifecycle to terminate once the current phase is complete.

# 12.4 LifecycleFactory

A single instance of javax.faces.lifecycle.LifecycleFactory must be made available to each JSF-based web application running in a servlet or portlet container. The factory instance can be acquired by JSF implementations or by application code, by executing:

```
LifecycleFactory factory = (LifecycleFactory)
FactoryFinder.getFactory(FactoryFinder.LIFECYCLE_FACTORY);
```

The LifecycleFactory implementation class supports the following methods:

```
public void addLifecycle(String lifecycleId, Lifecycle lifecycle);
```

Register a new Lifecycle instance under the specified lifecycle identifier, and make it available via calls to the getLifecycle method for the remainder of the current web application's lifetime.

```
public Lifecycle getLifecycle(String lifecycleId);
```

The LifecycleFactory implementation class provides this method to create (if necessary) and return a Lifecycle instance. All requests for the same lifecycle identifier from within the same web application will return the same Lifecycle instance, which must be programmed in a thread-safe manner.

Every JSF implementation must provide a Lifecycle instance for a default lifecycle identifier that is designated by the String constant LifecycleFactory. DEFAULT\_LIFECYCLE. For advanced uses, a JSF implementation may support additional lifecycle instances, named with unique lifecycle identifiers.

```
public Iterator<String> getLifecycleIds();
```

This method returns an iterator over the set of lifecycle identifiers supported by this factory. This set must include the value specified by LifecycleFactory.DEFAULT LIFECYCLE.

# Ajax Integration

This chapter of the specification describes how Ajax integrates with the JavaServer Faces framework to create dynamic web applications. JavaServer Faces 1.2 standardized portions of the architecture to facilitate building Web 2.0 applications with Ajax. This chapter describes the resources and JavaScript APIs that are used to expose the Ajax capabilities of JavaServer Faces to page authors and component authors. It also describes the necessary ingredients of a JavaServer Faces Ajax framework, namely, a resource delivery mechanism, partial tree traversal, partial page update.

# 13.1 JavaScript Resource

There must be a single JavaScript resource that exists with the resource identifier given by the value of the constant javax.faces.application.ResourceHandler.JSF\_SCRIPT\_RESOURCE\_NAME and it must exist under the resource library given by the value of the constant

javax.faces.application.ResourceHandler.JSF\_SCRIPT\_LIBRARY\_NAME, following the conventions in Section 2.6 "Resource Handling". This resource contains the JavaScript APIs that facilitate Ajax interaction with JavaServer Faces.

### 13.1.1 JavaScript Resource Loading

The JavaScript resource can become available to a JavaServer Faces application using a number of different approaches.

#### 13.1.1.1 The Annotation Approach

Component authors can specify that a custom component or renderer requires the Ajax resource with the use of the ResourceDependency annotation.

```
@ResourceDependency (name="jsf.js", library="javax.faces",
target="head")
public class MyComponent extends UIOutput...
```

For more information on this approach refer to Section 2.6.2.1 "Relocatable Resources" and Section 2.6.2.2 "Resource Rendering Using Annotations".

#### 13.1.1.2 The Resource API Approach

Component authors can also specify that a custom component or renderer requires the JavaScript resource by using the resource APIs. For example, a component or renderer's encode method may contain:

```
Resource resource = context.getApplication().getResourceHandler()
              .createResource("jsf.js", "javax.faces");
writer.startElement("script", component);
writer.writeAttribute("type", "text/javascript", "type");
writer.writeAttribute("src",((resource != null)?
resource.getRequestPath(): "RES NOT FOUND"), "src");
writer.endElement("script");
```

Script resources are relocatable resources (see Section 2.6.2.1 "Relocatable Resources") which means you can control the rendering location for these resources by setting the "target" attribute on the resource component:

```
public class MyComponent extends UIOutput {
   getAttributes().put("target", "head");
}
```

This attribute must be set before the component is added to the view. The component or renderer must also implement the event processing method:

```
public void processEvent(SystemEvent event) throws
AbortProcessingException {
  UIComponent component = (UIComponent) event.getSource();
  FacesContext context = FacesContext.getCurrentInstance();
  if (component.getAttributes().get("target") != null) {
      context.getViewRoot().addComponentResource(context,
      component);
   }
```

When the component is added to the view, an event will be published. This event handling method will add the component resource to one of the resource location facets under the view root so it will be in place before rendering.

#### 13.1.1.3 The Page D eclaration Language Approach

Page authors can make the Ajax resource available to the current view using the outputScript tag. For example:

```
<f:view contentType="text/html"/>
  <h:head>
        <meta...
        <title...
        </h:head>
        <h:body>
        ...
        <h:outputScript name="jsf.js" library="javax.faces"
            target="body"/>
        ...
        </h:body>
        ...
        </h:body>
        ...
```

# 13.2 JavaScript Namespacing

JavaScript objects that are not enclosed within a namespace are global, which means they run the risk of interfering, overriding and/or clobbering previously defined JavaScript objects. This section defines the requirements for implementations intending to use the JavaServer Faces 2.0 JavaScript API.

[P1-start javascript namespace] Any implementation that intends to use the JavaScriver Faces 2.0 JavaScript API must define a top level JavaScript object name jsf, whose type is a JavaScript associative array. Within that top level JavaScript object, there must be a property named ajax..

```
if (jsf == null || typeof jsf == "undefined") {
   var jsf = new Object();
}
if (jsf.ajax == null || typeof jsf.ajax == "undefined") {
   jsf["ajax"] = new Object();
}
```

[P1-end]

# 13.3 Ajax Interaction

This section of the specification outlines the Ajax JavaScript APIs that are used to initiate client side interactions with the JavaServer Faces framework including partial tree traversal and partial page update. All of the functions in this JavaScript API will be exposed on a page scoped JavaScript object. Refer to Chapter 14 "JavaScript API for details about the individual API functions.

### 13.3.1 Sending an Ajax Request

The JavaScript function <code>jsf.ajax.request</code> is used to send information to the server to control partial view processing (Section 13.4.2 "Partial View Processing") and partial view rendering (Section 13.4.3 "Partial View Rendering"). All requests using the <code>jsf.ajax.request</code> function will be made asynchronously to the server. Refer to Section 14.2 "Initiating an Ajax Request".

### 13.3.2 Ajax Request Queueing

[P1-start-ajaxrequest-queue] All Ajax requests must be put into a client side request queue before they are sent to the server to ensure Ajax requests are processed in the order they are sent. The request that has been waiting in the queue the longest is the next request to be sent. After a request is sent, the Ajax request callback function must remove the request from the queue (also known as dequeuing). If the request completed successfully, it must be removed from the queue. If there was an error, the client must be notified, but the request must still be removed from the queue so the next request can be sent. The next request (the oldest request in the queue) must be sent. Refer to the jsf.ajax.request JavaScript documentation for more specifics about the Ajax request queue.[P1-end]

### 13.3.3 Request Callback Function

The Ajax request callback function is called when the Ajax request/response interaction is complete. [P1-start-callback] This function must perform the following actions:

- If the return status is >= 200 and < 300, send a "complete" event following Section 13.3.5.3 "Sending Events". Call jsf.ajax.response passing the Ajax request object (for example the XMLHttpRequest instance) and the request context (containing the source DOM element, onevent event function callback and onerror error function callback).
- If the return status is outside the range mentioned above, send a "complete" event following Section 13.3.5.3 "Sending Events". Send an "httpError" error following Section 13.3.6.3 "Signaling Errors".
- ? Regardless of whether the request completed successfully or not:
  - remove the completed requests (Ajax readystate 4) from the request queue (dequeue) specifically the requests that have been on the queue the longest.
  - find the next oldest unprocessed (Ajax readystate 0) request on the queue, and send it. The implementation must ensure that the request that is sent does not enter the queue again.[P1-end]

Refer to Section 13.3.4 "Receiving The Ajax Response". Also refer to the jsf.ajax.request JavaScript documentation for more specifics about the request callback function.

### 13.3.4 Receiving The Ajax Response

The jsf.ajax.response function is responsible for examining the markup that is returned from the server and updating the client side DOM. The Ajax request callback function should call this function when a request completes successfully. [P1-start-ajaxresponse] The implementation of jsf.ajax.response must handle the response as outlined in the JavaScript documentation for jsf.ajax.response. The elements in the response must be processed in the order they appear in the response.[P1-end]

### 13.3.5 Monitoring Events On The Client

JavaScript functions can be registered to be notified during various stages of the Ajax request/response cycle. Functions can be set up to monitor individual Ajax requests, and functions can also be set up to monitor all Ajax requests.

#### 13.3.5.1 Monitoring Events For An Ajax Request

There are two ways to monitor events for a single Ajax request by registering an event callback function:

- ? By using the <f:ajax> tag with the onevent attribute.
- Py using the JavaScript API function jsf.ajax.request with onevent as an option.

Refer to Section 10.4.1.1 "<f:ajax>" for details on the use of the <f:ajax> tag approach. Refer to Section 14.2 "Initiating an Ajax Request" for details about using the jsf.ajax.request function approach. [P1-start-event-request]The implementation must ensure the JavaScript function that is registered for an Ajax request must be called in accordance with the events outlined in Section TABLE 14-3 "Events".[P1-end]

#### 13.3.5.2 Monitoring Events For All Ajax Requests

The JavaScript API provides the jsf.ajax.addOnEvent function that can be used to register a JavaScript function that will be notified when any Ajax request/response event occurs. Refer to Section 14.4 "Registering Callback Functions" for more details. The jsf.ajax.addOnEvent function accepts a JavaScript function argument that will be notified when events occur during any Ajax request/response event cycle. [P1-start-event] The implementation must ensure the JavaScript function that is registered must be called in accordance with the events outlined in Section TABLE 14-3 "Events".[P1-end]

#### 13.3.5.3 Sending Events

[P1-start-event-send] The implementation must send events to the runtime as follows:

- 7 Construct a data payload for events using the properties described in Section TABLE 14-4 "Event Data Payload".
- If an event handler function was registered with the "onevent" attribute (Section 13.3.5.1 "Monitoring Events For An Ajax Request") call it passing the data payload.
- If any event handling functions were registered with the "addOnEvent" function (Section 13.3.5.2 "Monitoring Events For All Ajax Requests") call them passing the data payload.[P1-end]

### 13.3.6 Handling Errors On the Client

JavaScript functions can be registered to be notified when Ajax requests complete with error status codes from the server to give implementations a chance to handle the errors. Functions can be set up to handle errors from individual Ajax requests and functions can be setup to handle errors for all Ajax requests.

#### 13.3.6.1 Handling Errors For An Ajax Request

There are two ways to handle errors for a single Ajax request by registering an error callback function:

- ? By using the <f:ajax> tag with the onerror attribute.
- Py using the JavaScript API function jsf.ajax.request with onerror as an option.

Refer to Section 10.4.1.1 "<f:ajax>" for details on the use of the <f:ajax> tag approach. Refer to Section 14.2 "Initiating an Ajax Request" for details about using the jsf.ajax.request function approach. [P1-start-event-request]The implementation must ensure the JavaScript function that is registered for an Ajax request must be called in accordance when the request status code from the server is as outlined in Section TABLE 14-5 "Errors".[P1-end]

#### 13.3.6.2 Handling Errors For All Ajax Requests

The JavaScript API provides the jsf.ajax.addOnError function that can be used to register a JavaScript function that will be notified when an error occurs for any Ajax request/response. Refer to Section 14.4 "Registering Callback Functions" for more details. The jsf.ajax.addOnError function accepts a JavaScript function argument that will be notified when errors occur during any Ajax request/response cycle. [P1-start-event] The implementation must ensure the JavaScript function that is registered must be called in accordance with the errors outlined in Section TABLE 14-5 "Errors".[P1-end]

#### 13.3.6.3 Signaling Errors

[P1-start-error-signal] The implementation must signal errors to the runtime as follows:

- Construct a data payload for errors using the properties described in Section TABLE 14-6 "Error Data Payload".
- If an error handler function was registered with the "onerror" attribute (Section 13.3.6.1 "Handling Errors For An Ajax Request") call it passing the data payload.
- If any error handling functions were registered with the "addOnError" function (Section 13.3.6.2 "Handling Errors For All Ajax Requests") call them passing the data payload.
- If the project stage is "development" (see Section 14.5 "Determining An Application's Project Stage") use JavaScript "alert" to signal the error(s).[P1-end]

### 13.3.7 Handling Errors On The Server

JavaServer Faces handles exceptions on the server as outlined in Section 6.2 "ExceptionHandler". [P1-start-error-server] JavaServer Faces Ajax frameworks must ensure exception information is written to the response in the format:

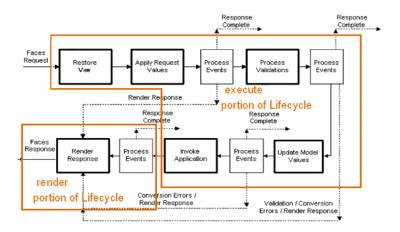
- Fig. Extract the "class" from the "Throwable" object and write that as the contents of error-name in the response.
- Extract the "cause" from the "Throwable" object if it is available and write that as the contents of error-message in the response. If "cause" is not available, write the string returned from "Throwable.getMessage()".

Implementations must ensure that an ExceptionHandler suitable for writing exceptions to the partial response is installed if the current request required an Ajax response (PartialViewContext.isAjaxRequest() returns true).[P1-end]

Implementations may choose to include a specialized ExceptionHandler for Ajax that extends from javax.faces.context.ExceptionHandlerWrapper, and have the javax.faces.context.ExceptionHandlerFactory implementation install it if the environment requires it.

## 13.4 Partial View Traversal

The JavaServer Faces lifecycle, can be viewed as consisting of an execute phase and a render phase.



Partial traversal is the technique that can be used to "visit" one or more components in the view, potentially to have them pass through the "execute" and/or "render" phases of the request processing lifecycle. This is a key feature for JSF and Ajax frameworks and it allows selected components in the view to be processed and/or rendered. There are a variety of JSF Ajax frameworks available, and they all perform some variation of partial traversal.

### 13.4.1 Partial Traversal Strategy

Frameworks use a partial traversal strategy to perform partial view processing and partial view rendering. This specification does not dictate the use of a specific partial traversal strategy. However, frameworks must implement their desired strategy by implementing the PartialViewContext.processPartial method. Refer to the JavaDocs for details about this method.

### 13.4.2 Partial View Processing

Partial view processing allows selected components to be processed through the "execute" portion of the lifecycle. Although the diagram in Section 13.4 "Partial View Traversal" depicts the "execute" portion as encompassing everything except the "Render Response Phase", for the purposas of an ajax request, the execute portion of the lifecycle is the "Apply Request Values Phase", "Update Model Values Phase" and "Process Validations Phase". Partial view processing on the server is triggered by a request from the client. The request does not have to be an Ajax request. The request contains special parameters that indicate the request is a partial execute request (not triggered by Ajax) or a partial execute request that was triggered using Ajax. The client also sends a set of client ids of the components that must be processed through the execute phase of the request processing lifecycle. Refer to Section 13.3.1 "Sending an Ajax Request" about the request sending details. The FacesContext has methods for retrieving the PartialViewContext instance for the request. The PartialViewContext may also be retrieved by using the PartialViewContextFactory class. The XML schema allows for the definition of a PartialViewContextFactory using the "partial-view-context-factory" element. Refer to the partial response schema in the Javadoc section of the spec for more information on this element. The PartialViewContext has properties and methods that indicate the request is a partial request based on the values of these special request parameters. Refer to the JavaDocs for javax.faces.context.PartialViewContext and Section 6.1.11 "Partial View Context" for the specifics of the PartialViewContext constants and methods that facilitate partial processing, [P1-startpartialExec|The UIViewRoot processDecodes, processValidators and processUpdates methods must determine if the request is a partial request using the

FacesContext.getCurrentInstance().getPartialViewContext().isPartialRequest() method. If FacesContext.getCurrentInstance().getPartialViewContext().isPartialRequest() returns true, then the implementation of these methods must retrieve a PartialViewContext instance and invoke PartialViewContext.processPartial. Refer to Section 2.2.2 "Apply Request Values",

Section 2.2.2.1 "Apply Request Values Partial Processing", Section 2.2.3 "Process Validations", Section 2.2.3.1 "Partial Validations Partial Processing", Section 2.2.4 "Update Model Values", Section 2.2.4.1 "Update Model Values Partial Processing".[Pl-end]

#### 13.4.3 Partial View Rendering

Partial view rendering on the server is triggered by a request from the client. It allows one or more components in the view to perform the encoding process. The request contains special parameters that indicate the request is a partial render request. The client also sends a set of client ids of the components that must be processed by the render phase of the request processing lifecycle. Refer to Section 13.3.1 "Sending an Ajax Request" about the request sending details. The PartialViewContext has methods that indicate the request is a partial request based on the values of these special request parameters. Refer to Section 6.1.10 "Partial Processing Methods" for the specifics of the FacesContext constants and methods that facilitate partial processing. [P1-start-partialRender]The UIViewRoot getRendersChildren and encodeChildren methods must determine if the request is an Ajax request using the FacesContext.getCurrentInstance().getPartialViewContext().isAjaxRequest() method. If PartialViewContext.isAjaxRequest() returns true, then the getRendersChildren method must return true and the encodeChildren method must perform partial rendering using the PartialViewContext.processPartial implementation. Refer to the JavaDocs for UIViewRoot.encodeChildren for specific details.[P1-end]

### 13.4.4 Sending The Response to The Client

The Ajax response (also known as partial response) is formulated and sent to the client during the Render Response phase of the request processing lifecycle. The partial response consists of markup rendered by one or more components. The response should be in a common format so JavaScript clients can interpret the markup in a consistent way - an important requirement for component compatability. The agreed upon format and content type for the partial response is XML. This means there should be a ResponseWriter suitable for writing the response in XML. The UIViewRoot.encodeChildren method delegates to a partial traversal strategy. The partial traversal strategy implementation produces the partial response. The markup that is sent to the client must contain elements that the client can recognize. In addition to the markup produced by server side components, the response must contain "instructions" for the client to interpret, so the client will know, for example, that it is to add new markup to the client DOM, or update existing areas of the DOM. When the response is sent back to the client, it must contain the view state. [P1-start-sending-response]Implementations must adhere to the response format as specified in the JavaScript docs for jsf.ajax.response.[P1-end] Refer to the XML schema definition in the Section 1.3 "XML Schema Definition for Composite Components" section. This XML schema is another important area for component library compatability.

#### 13.4.4.1 Writing The Partial Response

JavaServer Faces provides javax.faces.context.PartialResponseWriter to ensure the Ajax response that is written follows the standard format as specified in Section 1.3 "XML Schema Definition for Composite Components". Implementations must take care to properly handle nested CDATA sections when writing the response. PartialResponseWriter decorates an existing ResponseWriter implementation by extending javax.faces.context.ResponseWriterWrapper. Refer to the javax.faces.context.PartialResponseWriter JavaDocs, and the JavaScript documentation for the jsf.ajax.response function for more specifics.

# JavaScript API

This chapter of the specification describes the JavaScript functions that are used to facilitate Ajax operations in a JavaServer Faces framework. All of these functions are contained in the canonical jsf.js file.

# 14.1 Collecting and Encoding View State

In JavaServer Faces 1.2 the <code>javax.faces.ViewState</code> parameter was standardized to facilitate "postback" requests to the server in a JavaServer Faces application. Implementations must use this parameter to save the view state between requests. Refer to the Javadocs for <code>javax.faces.render.ResponseStateManager</code>.

Collecting and encoding view state that will be sent to the server is a common operation used by most JavaServer Faces Ajax frameworks. When a JavaServer Faces view is rendered, it will contain a hidden field with the identifier <code>javax.faces.ViewState</code> whose value contains the state for the current view. JSF Ajax clients collect additional view state, combine it with the current view state and send it's encoded form to the server.

```
jsf.getViewState(FORM_ELEMENT)
```

Collect and encode element data for the given FORM\_ELEMENT and return it as the view state that will be sent to the server. FORM\_ELEMENT is the identifier for a DOM form element. All input elements of type "hidden" should be included in the collection and encoding process.

- ? Encode the name and value for each input element of FORM\_ELEMENT. Only select elements that have at least one of their options selected must be included. only checkbox elements that are checked must be included.
- Find the element identified as javax.faces.ViewState in the specified FORM\_ELEMENT and encode the name and value
- Return a concatenated String of the encoded input elements and javax.faces.ViewState element.

#### 14.1.1 Use Case

Collect and Encode Elements Of a Form

var viewState = jsf.getViewState(form);

#### 14.2 Initiating an Ajax Request

```
jsf.ajax.request(source, |event|, { |OPTIONS| });
```

The jsf.ajax.request function is responsible for sending an Ajax request to the server. [P1-start-ajaxrequest] The requirements for this function are as follows:

- The request must be sent asynchronously
- The request must be sent with method type POST
- The request URL will be the form action attribute
- All requests will be queued with the use of a client side request queue to help ensure request ordering
- [P1-end]

#### 14.2.1 Usage

Typically, this function is attached as a JavaScript event handler (such as "onclick").

```
<any_html_or_jsf_element
on|EVENT|="jsf.ajax.request(source, event,
{ | OPTIONS | });" />
```

The function arguments are as follows:

source is the DOM element that triggered this Ajax request. [P1-start-source] It must be a DOM element object or a string identifier for a DOM element. [P1-end] The event argument is the JavaScript event object. The optional |OPTIONS| argument is a JavaScript associative object array that may contain the following name/value pairs:

TABLE 14-1 request OPTIONS

Name	Value
execute	A space delimited list of client identifiers or one of the keywords (Section 14.2.2 "Keywords"). These reference the components that will be processed during the "execute" portion of the request processing lifecycle.
render	A space delimited list of client identifiers or one of the keywords (Section 14.2.2 "Keywords"). These reference the components that will be processed during the "render" portion of the request processing lifecycle.
onevent	A String that is the name of the JavaScript function to call when an event occurs.
onerror	A String that is the name of the JavaScript function to call when an error occurs.
params	An object that may include additional parameters to include in the request.

### 14.2.2 Keywords

The following keywords can be used for the value of the "execute" and "render" attributes:

TABLE 14-2 Execute / Render Keywords

Keyword	Description
@all	All component identifiers
@none	No identifiers
@this	The element that triggered the request
@form	The enclosing form

#### 14.2.3 Default Values

Values for the execute and render attributes are not required. When using the JavaScript API, the default values for execute is @this. The default value for render is @none.

```
<h:commandButton id="button1" value="submit">
onclick="jsf.ajax.request(this,event);" />
is the same as:
<h:commandButton id="button1" value="submit">
onclick="jsf.ajax.request(this,event,
{execute:'@this',render:'@this'});" />
```

```
<h:commandButton id="button1" value="submit">
onclick="jsf.ajax.request(this,event, {execute:'@this'});" />
is the same as:
<h:commandButton id="button1" value="submit">
onclick="jsf.ajax.request(this,event, {execute:'button1'});" />
```

Refer to Section 10.4.1.1 "<f:ajax>" for the default values for the execute and render attributes when they are used with the core "<f:ajax>" tag.

# 14.2.4 Request Sending Specifics

The mechanics of sending an Ajax request becomes very important to promote component compatability. Even more important, is standardizing on the post data that is sent to server implementations, so they all can expect the same arguments. [P1-start-ajaxrequest-send] The request header must be set with the name Faces-Request and the value partial/ajax. Specifics of formulating post data and sending the request must be followed as outlined in the JavaScript documentation for the jsf.ajax.request function. The post data arguments that must be sent are:

Name	Value
javax.faces.ViewState	The value of the javax.faces.ViewState hidden field. This is included when using the jsf.getViewState function.
javax.faces.partial.ajax	true
javax.faces.source	The identifier of the element that is the source of this request

#### 14.2.5 Use Case

```
<h:commandbutton id="submit" value="submit"
  onclick="jsf.ajax.request(this, event,
  {execute:'submit',render:'outtext'}); return false;" />
```

This use case assumes there is another component in the view with the identifier outtext.

# 14.3 Processing The Ajax Response

```
jsf.ajax.response(request, context);
```

The jsf.ajax.response function is called when a request completes successfully. This typically means that returned status code is >= 200 and < 300. The jsf.ajax.response function must extract the XML response from the request argument. The XML response is expected to follow the format that is outlined in the JavaScript documentation for this function. The response format is an "instruction set" telling this function how it should update the DOM. The context argument contains properties that facilitate event and error processing such as the source DOM element (the DOM element that triggered the Ajax request), onevent (the event handling callback for the request) and onerror (the error handling callback for the request). [P1-start-ajaxresponse] The specifics details of this function's operation must follow the jsf.ajax.response JavaScript documentation.[P1-end]

# 14.4 Registering Callback Functions

The JavaScript API allows you to register callback functions for Ajax request/response event monitoring and error handling. The event callbacks become very useful when monitoring request connection status. The error callback provides a convenient way for implementions to trap errors. The handling of the errors is left up to the implementation. These callback function names can also be set using the JavaScript API (Section TABLE 14-1 "request OPTIONS"), and the core <f:ajax> tag (Section 10.4.1.1 "<f:ajax>").

#### Request/Response Event Handling 14.4.1

```
jsf.ajax.addOnEvent(callback);
```

The callback argument must be a reference to an existing JavaScript function that will handle the events. The events that can be handled are:

TABLE 14-3 Events

Event Name	Description	
begin Occurs immediately before the request is sent.		
complete	Occurs immediately after the request has completed. For successful requests, this is immediately before javax.faces.response is called. For unsuccessful requests, this is immediately before the error handling callback is invoked.	
success	Occurs immediately after jsf.ajax.response has completed.	

The callback function has access to the following "data payload":.

TABLE 14-4 Event Data Payload

Name	Description/Value
type	"event"
status	One of the events specified in TABLE 14-3
source	The DOM element that triggered the Ajax request.
responseCode	Ajax request object 'status' (XMLHttpRequest.status); Not present for "begin" event;
responseXML	The XML response (XMLHttpRequest.responseXML); Not present for "begin" event;
responseText	The text response (XMLHttpResponse.responseText) Not present for "begin" event;

#### 14.4.1.1 Use Case

An event listener can be installed from JavaScript in this manner.

```
function statusUpdate(data) {
 // do something with data.status or other parts of data payload
jsf.ajax.addOnEvent(statusUpdate);
```

An event listener can be installed from markup in this manner.

```
<f:ajax ... onevent="statusUpdate" />
```

#### Error Handling 14.4.2

```
jsf.ajax.addOnError(callback);
```

The callback argument must be a reference to an existing JavaScript function that will handle errors from the server.

TABLE 14-5 Errors

Error Name	Description
httpError	request status==null or request.status==undefined or request.status<200 or request.status >=300
serverError	The Ajax response contains an "error" element.
malformedXML	The Ajax response does not follow the proper format. See Section 1.3 "XML Schema Definition for Composite Components"
emptyResponse	There was no Ajax response from the server.

The callback function has access to the following "data payload":.

TABLE 14-6 Error Data Payload

Name	me Description/Value	
type	"error"	
status	One of error names defined TABLE 14-5	
description	Text describing the error	
source	The DOM element that triggered the Ajax request.	
responseCode	Ajax request object 'status' (XMLHttpRequest.status);	
responseXML	The XML response (XMLHttpRequest.responseXML)	
responseText	The text response (XMLHttpResponse.responseTxt)	
errorName	The error name taken from the Ajax response "error" element.	
errorMessage	The error messages taken from the Ajax response "error" element.	

#### 14.4.2.1 Use Case

```
jsf.ajax.addOnError(handleError);
var handleError = function handleError(data) {
\dots do something with "data payload" \dots
```

# 14.5 Determining An Application's Project Stage

```
jsf.getProjectStage();
```

[P1-start-projStage] This function must return the constant representing the current state of the running application in a typical product development lifecycle. The returned value must be the value returned from the server side method <code>javax.faces.application.Application.getProjectStage(); Refer to Section 7.1.9 "ProjectStage Property" for more details about this property.[P1-end]</code>

#### 14.5.1 Use Case

```
var projectStage = javax.faces.Ajax.getProjectStage();
if (projectStage == "Production") {
    .... throw exception
    else if (projectStage == "Development") {
        .... send an alert for debugging
    }
```

# 14.6 Script Chaining

```
jsf.util.chain(source, event, |<script>, <script>,...|)
```

This utility function invokes an arbitrary number of scripts in sequence. If any of the scripts return false, subsequent scripts will not be executed. The arguments are:

- source The DOM element that triggered this Ajax request, or an id string of the element to use as the triggering element.
- event The DOM event that triggered this Ajax request. A value does not have to be specified for this argument.

The variable number of script arguments follow the source and event arguments. Refer to the JavaScript API documentation in the source for more details.

# Appendix A - JSF Metadata

The XML Schema Definition for Application Configuration Resource files is included in a web browser optimized format along with the Javadoc. That is the canonical location of the schemas in the specification.

# 1.1 Required Handling of \*-extension elements in the application configuration resources files

As specified in the XML Schema for Application Configuration Resources, many of the elements in the file have \*-extension elements declared in a similar fashion to this one for the faces-config-extension:

This section specifies the required handling of such elements.

Note that it is normal for an application to have several application configuration resources files. If multiple such resource files have conflicting \*-extension elements, the last element processed takes precedence over preceding elements. Processing order can be controlled as specified in Section 11.4.8 "Ordering of Artifacts".

## 1.1.1 faces-config-extension handling

If an application configuration resource contains a faces-config-extension element, the children of the element must be inspected for containing well-formed XML conforming to the syntax specified in the following subsection(s). DTD syntax is used for convenience since the content of a \*-extension element may not be constrained due to its declaration as containing <xsd:any>.

#### 1.1.1.1 The facelets-processing element

DTD syntax..

```
<!ELEMENT facelets-processing (file-extension, process-as) >
<!ELEMENT file-extension ANY>
<!ELEMENT process-as ANY>
```

The <facelets-processing> element is used to affect the processing of Facelets VDL files. Therefore, this setting only applies to those requests that reach the Facelets ViewDeclarationLanguage implementation, as specified to the runtime via the javax.faces.FACELETS\_VIEW\_MAPPINGS and javax.faces.DEFAULT\_SUFFIX <context-param> entries. The specification defines three processing modes for Facelets files: Facelets XHTML syntax, XML View syntax, and Facelets JSPX syntax. This last syntax is intended to ease the migration to Facelets for applications already using the JSP document syntax (also known as JSPX syntax). The affect on the processing of files in each of these three modes is specified in the following table.

TABLE 1-1 Valid Valid values and their implications on the processing of Facelet VDL files.

	<pre><pre><pre><pre><pre><pre>as&gt;html5</pre></pre></pre><pre>HTML 5 (default)</pre></pre></pre></pre>	<pre><pre><pre><pre><pre><pre><pre>as&gt;xhtml</pre></pre></pre><pre>Facelets XHTML</pre></pre></pre></pre></pre>	<pre><pre><pre><pre><pre><pre>as&gt;xml</pre></pre></pre><pre>XML View</pre></pre></pre></pre>	<pre><pre><pre><pre><pre><pre>as&gt;jspx</pre></pre></pre><pre>Facelets JSPX</pre></pre></pre></pre>
XML Doctype	Simplified to html	passed through	consumed	consumed
XML declaration	passed through	passed through	consumed	consumed
Processing instructions	passed through	passed through	consumed	consumed
CDATA section start and end tags	passed through	passed through	consumed	consumed
Escaping of inline text	escaped	escaped	escaped	not escaped
XML Comments	passed through	passed through	consumed	consumed

In the preceding table, "passed through" means that the content is passed through unmodified to the user agent. "consumed" means the content is silently consumed on the server. Note that for CDATA sections, the content of the CDATA section itself is passed through, even if the start and end tags should be consumed. "escaped" means that sensivite content in the response is automatically escaped: & becomes & for example. "not escaped" means that such content is not escaped.

The content of the <file-extension> element is particular to the file extension of the physical resource for the Facelets VDL content, as specified in the javax.faces.FACELETS\_VIEW\_MAPPINGS and javax.faces.DEFAULT\_SUFFIX <context-param> elements. Consider the following example faces-config.xml.

```
<?xml version='1.0' encoding='UTF-8'?>
<faces-config
 xmlns="http://java.sun.com/xml/ns/javaee"
 xmlns:xsi="http://www.w3.org/2001/XMLSchema-instance"
 xsi:schemaLocation="http://java.sun.com/xml/ns/javaee
 http://java.sun.com/xml/ns/javaee/web-facesconfig 2 1.xsd"
 version="2.1">
 <faces-config-extension>
   <facelets-processing>
     <file-extension>.jspx</file-extension>
     cprocess-as>jspx
   </facelets-processing>
   <facelets-processing>
     <file-extension>.view.xml</file-extension>
     cprocess-as>xml
   </facelets-processing>
 </faces-config-extension>
</faces-config>
```

And web.xml content

```
<context-param>
  <param-name>javax.faces.FACELETS_VIEW_MAPPINGS</param-name>
  <param-value>*.xhtml;*.view.xml;*.jspx</param-value>
  </context-param>
  <context-param>
   <param-name>javax.faces.DEFAULT_SUFFIX</param-name>
   <param-value>.xhtml .view.xml .jsp .jspx</param-value>
  </context-param>
```

This configuration states that .xhtml, .view.xml, and .jspx files must be treated as Facelets VDL files declares the processing mode of .jspx files to be jspx and declares the processing mode of .view.xml files to be xml.

# 1.2 XML Schema Definition For Facelet Taglib

The XML Schema Definition for Facelet Taglib is included in a web browser optimized format along with the Javadoc. That is the canonical location of the schemas in the specification.

[P1\_start\_facelet\_taglib\_decl]To ease migration for Facelet taglibraries declared using pre-JSF 2.0 versions of Facelets, implementations must support loading facelet taglibrary files that conform to the pre-JSF 2.0 Facelets DTD. Per DTD conventions, Facelet taglibrary files declare conformance to this DTD by including text similar to the following in at the top of their declaring file.

```
<!DOCTYPE facelet-taglib PUBLIC
"-//Sun Microsystems, Inc.//DTD Facelet Taglib 1.0//EN"
"http://java.sun.com/dtd/facelet-taglib_1_0.dtd">
```

Use of this DTD is officially deprecated. This DTD is included for reference in Section 1.2.1 "Deprecated DTD for Facelet Taglibraries Used by Versions of Facelets Prior to JSF 2.0". It is expected that proper JSF 2.0 Facelet Taglibraries will declare conformance to the following schema, rather than the deprecated DTD.[P1] end facelet taglib decl

# 1.2.1 Deprecated DTD for Facelet Taglibraries Used by Versions of Facelets Prior to JSF 2.0

This DTD is deprecated and is included so implementors will have a reference.

```
<!ELEMENT facelet-taglib (library-class|(namespace,(tag|function)+))>
<!ATTLIST facelet-taglib xmlns CDATA #FIXED "http://java.sun.com/JSF/Facelet">
<!ELEMENT namespace (#PCDATA)>
<!ELEMENT library-class (#PCDATA)>
<!ELEMENT tag (tag-name,(handler-class|component|converter|validator|source))>
<!ELEMENT tag-name (#PCDATA)>
<!ELEMENT handler-class (#PCDATA)>
<!ELEMENT component (component-type, renderer-type?, handler-class?)>
<!ELEMENT component-type (#PCDATA)>
<!ELEMENT renderer-type (#PCDATA)>
<!ELEMENT converter (converter-id, handler-class?)>
<!ELEMENT converter-id (#PCDATA)>
<!ELEMENT validator (validator-id, handler-class?)>
<!ELEMENT validator-id (#PCDATA)>
<!ELEMENT source (#PCDATA)>
<!ELEMENT function (function-name, function-class, function-signature)>
<!ELEMENT function-name (#PCDATA)>
<!ELEMENT function-class (#PCDATA)>
<!ELEMENT function-signature (#PCDATA)>
```

# 1.3 XML Schema Definition for Composite Components

```
<xsd:schema
```

```
targetNamespace="http://java.sun.com/xml/ns/javaee"
xmlns:javaee="http://java.sun.com/xml/ns/javaee"
xmlns:xsd="http://www.w3.org/2001/XMLSchema"
```

```
xmlns:xml="http://www.w3.org/XML/1998/namespace"
elementFormDefault="qualified"
attributeFormDefault="unqualified"
version="2.0">
```

#### <xsd:annotation>

<xsd:documentation>

\$Id: web-facesuicomponent\_2\_0.xsd,v 1.1.8.2 2008/03/20 21:12:50 edburns Exp \$
</xsd:documentation>

</xsd:annotation>

#### <xsd:annotation>

<xsd:documentation>

Copyright 2007 Sun Microsystems, Inc., 901 San Antonio Road, Palo Alto, California 94303, U.S.A. All rights reserved.

Sun Microsystems, Inc. has intellectual property rights relating to technology described in this document. In particular, and without limitation, these intellectual property rights may include one or more of the U.S. patents listed at http://www.sun.com/patents and one or more additional patents or pending patent applications in the U.S. and other countries.

This document and the technology which it describes are distributed under licenses restricting their use, copying, distribution, and decompilation. No part of this document may be reproduced in any form by any means without prior written authorization of Sun and its licensors, if any.

Third-party software, including font technology, is copyrighted and licensed from Sun suppliers.

Sun, Sun Microsystems, the Sun logo, Solaris, Java, Java EE, JavaServer Pages, Enterprise JavaBeans and the Java Coffee Cup logo are trademarks or registered trademarks of Sun Microsystems, Inc. in the U.S. and other countries.

Federal Acquisitions: Commercial Software - Government Users Subject to Standard License Terms and Conditions.

</xsd:documentation>

```
</xsd:annotation>
    <xsd:annotation>
        <xsd:documentation>
            <! [CDATA [
            The XML Schema for a JavaServer Faces UIComponent (Version 2.0).
            The elements in this schema may be used in an XHTML page for
            a composite component, by pulling in the composite namespace:
<html xmlns="http://www.w3.org/1999/xhtml"</pre>
      xmlns:composite="http://java.sun.com/jsf/composite">
      <composite:interface>
         <composite:attribute name="foo" default="bar" />
      </composite:/interface>
      <!-- the rest omitted -->
</html>
            The elements in this schema may also be used in a facelet taglibrary
            file in the same manner:
<facelet-taglib xmlns="http://java.sun.com/xml/ns/javaee"
              xmlns:xsi="http://www.w3.org/2001/XMLSchema-instance"
              xmlns:composite="http://java.sun.com/jsf/composite"
              xsi:schemaLocation="http://java.sun.com/xml/ns/javaee
http://java.sun.com/xml/ns/javaee/web-facelettaglibary 2 0.xsd"
              version="2.0">
  <namespace>http://domain.com/test schema</namespace>
  <tag>
    <tag-name>testSchema</tag-name>
    <component>
      <component-type>javax.faces.Input</component-type>
      <renderer-type>javax.faces.Text</renderer-type>
      <handler-class>com.sun.faces.facelets.tag.jsf.ComponentHandler</handler-class>
      <component-extension>
        <composite:attribute name="foo" default="bar" />
      </component-extension>
    </component>
  </tag>
</facelet-taglib>
```

```
The instance documents may indicate the published
       version of the schema using xsi:schemaLocation attribute
       for javaee namespace with the following location:
       http://java.sun.com/xml/ns/javaee/web-facesuicomponent_2_0.xsd
       ]]>
   </xsd:documentation>
</xsd:annotation>
<xsd:include schemaLocation="javaee 5.xsd"/>
<!-- ********************************
<xsd:element name = "attribute" type="javaee:uicomponent-attributeType">
</xsd:element>
<xsd:complexType name="uicomponent-attributeType">
   <xsd:annotation>
       <xsd:documentation>
           The "attribute" element declares an attribute of this
           ui component.
       </xsd:documentation>
   </xsd:annotation>
   <xsd:choice minOccurs="0" maxOccurs="unbounded">
       <xsd:element name="attribute"</pre>
                    type="javaee:uicomponent-attributeType"/>
   </xsd:choice>
   <xsd:attribute name="name"</pre>
                  type="xsd:string"
                  use="required"/>
   <xsd:attribute name="displayName"</pre>
                  type="xsd:string"
                  use="optional"/>
   <xsd:attribute name="shortDescription"</pre>
```

```
type="xsd:string"
               use="optional"/>
<xsd:attribute name="default"</pre>
               type="xsd:string"
               use="optional"/>
<xsd:attribute name="method-signature"</pre>
               type="xsd:string"
               use="optional">
           <xsd:annotation>
               <xsd:documentation>
        <! [CDATA[
             Provides the signature of the Java method. The syntax of
             the method-signature element is as follows (taken from
             function-signature in web-jsptaglibrary_2_1.xsd):
             MethodSignature ::= ReturnType S MethodName S?
                           '(' S? Parameters? S? ')'
        ReturnType
                          ::= Type
             MethodName
                              ::= Identifier
             Parameters
                              ::= Parameter
                           | ( Parameter S? ',' S? Parameters )
        Parameter
                          ::= Type
             Where:
                 * Type is a basic type or a fully qualified
                   Java class name (including package name),
                   as per the 'Type' production in the Java
                   Language Specification, Second Edition,
                   Chapter 18.
            * Identifier is a Java identifier, as per
                   the 'Identifier' production in the Java
                   Language Specification, Second
                   Edition, Chapter 18.
```

```
java.lang.String nickName( java.lang.String, int )
                ]]>
                       </xsd:documentation>
                   </xsd:annotation>
        </xsd:attribute>
        <xsd:attribute name="applyTo"</pre>
                      type="xsd:string"
                       use="optional"/>
        <xsd:attribute name="required"</pre>
                      type="xsd:boolean"
                       use="optional"/>
        <xsd:attribute name="preferred"</pre>
                      type="xsd:boolean"
                       use="optional"/>
        <xsd:attribute name="expert"</pre>
                      type="xsd:boolean"
                      use="optional"/>
   </xsd:complexType>
   <!-- ******************************
</xsd:schema>
```

# Appendix B - Change Log

# Changes between 2.1 and 2.2

This section gives the reader a survey of the changes between this version of the specification and the previous version, using the categories from the issue tracker at < http://jsf-spec.java.net/issues/>.

# Big Ticket Features

- HTML5 Friendly Markup http://java.net/jira/browse/JAVASERVERFACES\_SPEC\_PUBLIC-1090 Start with Section 10.1.4 "HTML5 Friendly Markup"
- Resource Library Contracts

  http://java.net/jira/browse/JAVASERVERFACES\_SPEC\_PUBLIC-1142

  Start with Section 10.1.3 "Resource Library Contracts Background".
- Faces Flows

  http://java.net/jira/browse/JAVASERVERFACES\_SPEC\_PUBLIC-730

  Start with Section 7.5 "FlowHandler".
- Stateless Views http://java.net/jira/browse/JAVASERVERFACES\_SPEC\_PUBLIC-1055 Start with Section 7.8.1.1 "Stateless Views".

# Other Features, by Functional Area

# Components/Renderers

#### Larger Changes

http://java.net/jira/browse/JAVASERVERFACES\_SPEC\_PUBLIC-479-UIDataCollection UIData supports the Collection Interface rather than List.

- http://java.net/jira/browse/JAVASERVERFACES\_SPEC\_PUBLIC-1134
  - Add the "role" pass through attribute.

#### Smaller Changes

- http://java.net/jira/browse/JAVASERVERFACES\_SPEC\_PUBLIC-1080-FindComponentWarning Warn about some important corner cases when UIComponent.findComponent() may not provide the expected results.
- http://java.net/jira/browse/JAVASERVERFACES\_SPEC\_PUBLIC-1068-PartialResponseProcessing

  New section describing what happens with respect to partial processing during render response. See Section 2.2.6.1 "Render Response Partial Processing".
- http://java.net/jira/browse/JAVASERVERFACES\_SPEC\_PUBLIC-1067-cc:insertChildren Spec clarifications. See the VDLDoc for cc:insertChildren, cc:insertFacet
- http://java.net/jira/browse/JAVASERVERFACES SPEC PUBLIC-1061
  - Clarify that both Application.publishEvent() and the manual traversal based delivery are required for publishing the PostRestoreStateEvent.
- http://java.net/jira/browse/JAVASERVERFACES\_SPEC\_PUBLIC-1030 Clarify docs for h:message h:messages
- http://java.net/jira/browse/JAVASERVERFACES\_SPEC\_PUBLIC-1023
  - Modify JavaDoc to relax requirements for PostAddToViewEvent publishing
- http://java.net/jira/browse/JAVASERVERFACES\_SPEC\_PUBLIC-1019 Modify spec for ResponseWriter.writeURIAttribute() to explicitly require adherence to the W3C URI spec
- http://java.net/jira/browse/JAVASERVERFACES\_SPEC\_PUBLIC-997 javax.faces.component.ComponentSystemEvent: Override isAppropriateListener so that it first asks the listener, "are you a ComponentSystemEventListener", then, if not, asks super.isAppropriateListener()
- http://java.net/jira/browse/JAVASERVERFACES\_SPEC\_PUBLIC-984
  Component Context Manager, see javax.faces.component.visit.ComponentModificationManager.
- http://java.net/jira/browse/JAVASERVERFACES\_SPEC\_PUBLIC-943 See javax.faces.view.ViewDeclarationLanguageWrapper
- http://java.net/jira/browse/JAVASERVERFACES\_SPEC\_PUBLIC-784 Deprecate the CURRENT\_COMPONENT and CURRENT\_COMPOSITE\_COMPONENT attributes
- http://java.net/jira/browse/JAVASERVERFACES\_SPEC\_PUBLIC-599 Make it possible to programmatically create components in the same way as they are created by Facelets. See javax.faces.application.Application.createComponent(FacesContext, String taglibUri, String tagName, Map attrs)
- http://java.net/jira/browse/JAVASERVERFACES\_SPEC\_PUBLIC-703 Make "value" optional for @FacesComponent.
- http://java.net/jira/browse/JAVASERVERFACES\_SPEC\_PUBLIC-585 outputText and inputText do not render children by default
- http://java.net/jira/browse/JAVASERVERFACES\_SPEC\_PUBLIC-550 OutputStylesheet "media" attribute
- http://java.net/jira/browse/JAVASERVERFACES\_SPEC\_PUBLIC-1125 javax.faces.application.Application event subscription clarifications.

# Lifecycle

#### Larger Changes

- http://java.net/jira/browse/JAVASERVERFACES\_SPEC\_PUBLIC-949-ClientWindow http://java.net/jira/browse/JAVASERVERFACES\_SPEC\_PUBLIC-947-ClientWindow Give JSF the ability to correctly handle browsing context (tab, browser window, pop-up, etc). See javax.faces.lifecycle.ClientWindow.
- http://java.net/jira/browse/JAVASERVERFACES\_SPEC\_PUBLIC-758-f:viewAction and http://java.net/jira/browse/JAVASERVERFACES\_SPEC\_PUBLIC-1042
  - A jsf-api/src/main/java/javax/faces/component/UIViewAction.java

The heart of this changebundle, this class came over from the JBoss Seam Faces Module, but I've rewritten most of the javadoc.

- M jsf-api/src/main/java/javax/faces/event/PhaseId.java
- ? new methods
- public String getName()
- public static PhaseId phaseIdValueOf(String phase)

Change Section 7.4.2 "Default NavigationHandler Algorithm" to account for UIViewAction

- http://java.net/jira/browse/JAVASERVERFACES\_SPEC\_PUBLIC-1062 and http://java.net/jira/browse/JAVASERVERFACES\_SPEC\_PUBLIC-802 File Upload
- http://java.net/jira/browse/JAVASERVERFACES\_SPEC\_PUBLIC-766 Events from the flash
- http://java.net/jira/browse/JAVASERVERFACES\_SPEC\_PUBLIC-1050 Add support for delay value in options for Ajax requests

#### Smaller Changes

- http://java.net/jira/browse/JAVASERVERFACES\_SPEC\_PUBLIC-1129 In validate(), clarify that setSubmittedValue() null must be called if validation succeeds.
- http://java.net/jira/browse/JAVASERVERFACES SPEC PUBLIC-1071

Add FlashFactory. See Section 11.4.7 "Delegating Implementation Support".

http://java.net/jira/browse/JAVASERVERFACES SPEC PUBLIC-1065

When calculating the locale for the resource library prefix, if there is a UIViewRoot, use its locale first, otherwise, just use the Applications's ViewHandler's calculateLocale() method. See Section 2.6.1.4 "Libraries of Localized and Versioned Resources"

- http://java.net/jira/browse/JAVASERVERFACES\_SPEC\_PUBLIC-1039 In ApplicationWrapper, mark things as deprecated
- http://java.net/jira/browse/JAVASERVERFACES\_SPEC\_PUBLIC-1028
  Deprecate StateManager, point to StateManagementStrategy. In StateManagementStrategy, require the use of the visit API to perform the saving.
- http://java.net/jira/browse/JAVASERVERFACES\_SPEC\_PUBLIC-993 Wrapper for ActionListener
- Tweak circumstances for skipping intervening lifecycle phases in the case of view metadata http://java.net/jira/browse/JAVASERVERFACES SPEC PUBLIC-762
  - Section 2.2.1. Now has this text.

Otherwise, call getViewMetadata() on the ViewDeclarationLanguage instance. If the result is non-null, call createMetadataView() on the ViewMetadata instance. Call ViewMetadata.getViewParameters(). If the result is a non-empty Collection, do not call facesContext.renderResponse(). If the result is an empty collection, try to

obtain the metadata facet of the UIViewRoot by asking the UIViewRoot for the facet named UIViewRoot.METADATA\_FACET\_NAME. This facet must exist. If the facet has no children, call facesContext.renderResponse(). Otherwise, none of the previous steps have yielded the discovery any of metadata, so call facesContext.renderResponse().

- http://java.net/jira/browse/JAVASERVERFACES\_SPEC\_PUBLIC-566 UIOutput.getValue() value returns.
- http://java.net/jira/browse/JAVASERVERFACES SPEC PUBLIC-220

In web-partialresponse\_2\_2.xsd, require that the <partial-response> element has an "id" attribute whose value is the return from UIViewRoot.getContainerClientId().

# Platform Integration

- http://java.net/jira/browse/JAVASERVERFACES\_SPEC\_PUBLIC-763
  - Change Section 5.4 "Managed Bean Annotations" to account for new injectability requirements.
- http://java.net/jira/browse/JAVASERVERFACES\_SPEC\_PUBLIC-976
  In Javadoc for "Faces Managed Bean Annotation Specification For Containers Conforming to Servlet 2.5 and Beyond", indicate that javax.faces.bean will be deprecated in the next version.
- http://java.net/jira/browse/JAVASERVERFACES\_SPEC\_PUBLIC-1087 Introduce CDI based @ViewScoped annotation.

#### Facelets/VDL

### Larger Changes

- http://java.net/jira/browse/JAVASERVERFACES\_SPEC\_PUBLIC-1001 Allow cc and non-cc components in one taglib
  - A jsf-api/doc/web-facelettaglibrary\_2\_2.xsd

First change to the facelet taglib schema in 2.2: introduce the ability to declare a resource which will be the composite component for a tag. Now, before you get all excited about what conventions we can use to make this easier, let me stop you right there. Here is a summary of the ease of use story regarding taglib files.

- The 80/20 rule says we should make taglib files optional most of the time. Here are the 80% cases.
- 2 Employs the cc naming convention http://java.sun.com/jsf/composite/<libraryName>
- The user employs a java component has a @FacesComponent on it that declares the necessary metadata. JAVASERVERFACES\_SPEC\_PUBLIC-594

Here are some of the cases where you must have a taglib file, the 20% cases.

- If you want to employ a cc with a namespace other than http://java.sun.com/jsf/composite/ibraryName> you need to have a taglib file that declares <composite-library-name>. Currently you must not detlare any <tag> elements in such a taglib file. All the tags in such a library must come from the same resource library.
- 7 If the user is not employs a java component but is not using @FacesComponent.

This patch introduces the following syntax.

```
<tag>
     <tag-name>layout</tag-name>
        <resource-id>myCC/whatever.xhtml</resource-id>
        </tag>
</facelet-taglib>
```

Where <resource-id> is a valid resource identifier as specified in section 2.6.1.3.

http://java.net/jira/browse/JAVASERVERFACES SPEC PUBLIC-548

Require additional check to handle the case where, in one resource library, there are both localized and non-localized resources. See Section 2.6.1.4 "Libraries of Localized and Versioned Resources".

#### Smaller Changes

http://java.net/jira/browse/JAVASERVERFACES SPEC PUBLIC-1038

Declare an annotation corresponding to the <code>javax.faces.FACELETS\_RESOURCE\_RESOLVER</code> application configuration parameter. See Section 11.5.1 "Requirements for scanning of classes for annotations" and Section 11.1.3 "Application Configuration Parameters".

http://java.net/jira/browse/JAVASERVERFACES\_SPEC\_PUBLIC-1082

Account for DOCTYPE discrepancy between server side representation of Facelet VDL files, which are proper XHTML, and processed files which are sent to the client, which now, by default, are HTML5 HTML syntax files. See Section 1.1.1.1 "The facelets-processing element".

- Fix incorrect VDLDoc http://java.net/jira/browse/JAVASERVERFACES\_SPEC\_PUBLIC-967 f:selectItems itemValue description incorrect.
- http://java.net/jira/browse/JAVASERVERFACES\_SPEC\_PUBLIC-922 Remove maxlength from f:viewParam
- http://java.net/jira/browse/JAVASERVERFACES\_SPEC\_PUBLIC-998 Document that ui:fragment should not be bound to a bean with wider than request scope, document that the type of the property must extend from UIComponent.
- http://java.net/jira/browse/JAVASERVERFACES\_SPEC\_PUBLIC-999 Changes to "template" attribute requiredness for ui:decorate and ui:composition
- http://java.net/jira/browse/JAVASERVERFACES\_SPEC\_PUBLIC-901 Deprecate "targets" concept.
- http://java.net/jira/browse/JAVASERVERFACES\_SPEC\_PUBLIC-1088 add short-name to schema.
- http://java.net/jira/browse/JAVASERVERFACES\_SPEC\_PUBLIC-746
  Missing method-signature element in taglib xsd.

#### Spec Clarifications

- http://java.net/jira/browse/JAVASERVERFACES\_SPEC\_PUBLIC-1136
  In ExternalContext.dispatch(), clarify what is to be done if getRequestDispatcher() returns null.
- http://java.net/jira/browse/JAVASERVERFACES\_SPEC\_PUBLIC-1132 Replace literal strings with symbolic constants where possible.
- http://java.net/jira/browse/JAVASERVERFACES\_SPEC\_PUBLIC-1127 State Saving Serializability concerns.
- http://java.net/jira/browse/JAVASERVERFACES\_SPEC\_PUBLIC-1114 javax.faces.view.facelets.Facelet.apply() spec version reference error.
- http://java.net/jira/browse/JAVASERVERFACES\_SPEC\_PUBLIC-1100 http://java.net/jira/browse/JAVASERVERFACES\_SPEC\_PUBLIC-1097 HTML5 id attribute sensitivity
- http://java.net/jira/browse/JAVASERVERFACES SPEC PUBLIC-1064

In Section 1.1.1.1 "The facelets-processing element", clarify that in XML and JSPX modes, only the CDATA section start and end tags, not the entire CDATA section and contents, should be consumed.

- http://java.net/jira/browse/JAVASERVERFACES\_SPEC\_PUBLIC-1063
  javax.faces.component.UIViewParameter.getSubmittedValue() return value.
- http://java.net/jira/browse/JAVASERVERFACES\_SPEC\_PUBLIC-1058 ui:repeat tag size attribute
- http://java.net/jira/browse/JAVASERVERFACES SPEC PUBLIC-1036
  - In Section 3.1.4 "ValueExpression properties", clarify which attributes are expression enabled,
- http://java.net/jira/browse/JAVASERVERFACES SPEC PUBLIC-1035

Change section Section 6.3 "FacesMessage" to clarify the meaning of having FacesMessage instances on the FacesContext.

- http://java.net/jira/browse/JAVASERVERFACES\_SPEC\_PUBLIC-1026 f:ajax event attribute is String (not VE)
- http://java.net/jira/browse/JAVASERVERFACES SPEC PUBLIC-1014
  - 2 12.1.3

The specification for the context-param that declares the list of TagDecorator implementations to the runtime should have always been javax.faces.FACELETS\_DECORATORS. Prior to this revision, the name of this context param was incorrectly specified as javax.faces.DECORATORS. The reference implementation has always used the correct name, however.

- http://java.net/jira/browse/JAVASERVERFACES\_SPEC\_PUBLIC-1010
  Check existing usages of the state saving method parameter to ensure case insensitivity.
- http://java.net/jira/browse/JAVASERVERFACES\_SPEC\_PUBLIC-1004
  - M usingFacesInWebapps.fm
  - 12.1.3 Set default for javax.faces.FACELETS\_BUFFER\_SIZE to be 1024.
- http://java.net/jira/browse/JAVASERVERFACES\_SPEC\_PUBLIC-998 Additional clarification about binding attribute in VDLdocs
- http://java.net/jira/browse/JAVASERVERFACES\_SPEC\_PUBLIC-915 http://java.net/jira/browse/JAVASERVERFACES\_SPEC\_PUBLIC-1015 Non-normative text about http methods and prefix mapping
- http://java.net/jira/browse/JAVASERVERFACES-2740
  In Section 3.1.5 "Component Bindings", clarify a corner case regarding bean scope and component binding.

#### Resources

#### Larger Changes

http://java.net/jira/browse/JAVASERVERFACES\_SPEC\_PUBLIC-809
This commit introduces a cleaner contract for allowing views to be loaded from the Filesystem (including inside of JAR files). All VDL resources must be loaded using ResourceHandler.createViewResource().

#### Smaller Changes

- http://java.net/jira/browse/JAVASERVERFACES\_SPEC\_PUBLIC-996
  Enable configuring the web app resources directory. See Section 11.1.3 "Application Configuration Parameters".
- http://java.net/jira/browse/JAVASERVERFACES\_SPEC\_PUBLIC-719 Method to map a viewId to a resourcePath

http://java.net/jira/browse/JAVASERVERFACES\_SPEC\_PUBLIC-1130-SerializeServerState Modify Section 7.8.2 "State Saving Alternatives and Implications" to clarify there is no requirement to serialize server state by default when state saving method is server. Introduce a context parameter to this effect in Section 11.1.3 "Application Configuration Parameters"

### **Expression Language**

http://java.net/jira/browse/JAVASERVERFACES SPEC PUBLIC-1092

Remove text from MethodExpressionValueChangeListener and MethodExpressionActionListener regarding wrapping any exception thrown by the invoked method being wrapped in an AbortProcessingException. Such a requirement is incorrect and should not have been introduced.

In section Section 6.2 "ExceptionHandler", add AbortProcessingException, to the list of exceptions that do not get to the ExceptionHandler.

- http://java.net/jira/browse/JAVASERVERFACES\_SPEC\_PUBLIC-1043
  When publishing a ComponentSystemEvent, ensure the EL current component is pushed correctly
- http://java.net/jira/browse/JAVASERVERFACES\_SPEC\_PUBLIC-1164
  If running in a container that supports EL 3.0, add the necessary ELResolvers. See Section 5.6.2.8 "Stream, StaticField, Map, List, Array, and Bean ELResolvers".

# Configuration and Bootstrapping

http://java.net/jira/browse/JAVASERVERFACES\_SPEC\_PUBLIC-533-ProgrammaticFacesConfig Modify Section 11.4.2 "Application Startup Behavior" to account for requirement to call new API when starting up.

#### Miscellaneous

http://java.net/jira/browse/JAVASERVERFACES SPEC PUBLIC-1169

New XML Namespace for XSD files introduced in JSF 2.2, and also for facelet tag libraries.

The following XSD files are new for JSF 2.2, and each will be in the XML namespace http://xmlns.jcp.org/xml/ns/javaee.

web-facelettaglibrary\_2\_2.xsd
web-facesconfig\_2\_2.xsd
web-partialresponse 2 2.xsd

Facelet Tag Libraries will now respond to the following URIs

Library	Old URI	New URI
Composite Components	http://java.sun.com/jsf/composite	http://xmlns.jcp.org/jsf/composite
Faces Core	http://java.sun.com/jsf/core	http://xmlns.jcp.org/jsf/core
HTML_BASIC	http://java.sun.com/jsf/html	http://xmlns.jcp.org/jsf/html
JSTL Core	http://java.sun.com/jsp/jstl/core	http://xmlns.jcp.org/jsp/jstl/core

Library	Old URI	New URI
JSTL Functions	http://java.sun.com/jsp/jstl/functions	http://xmlns.jcp.org/jsp/jstl/func tions
Facelets Templating	http://java.sun.com/jsf/facelets	http://xmlns.jcp.org/jsf/facelets
Pass Through Attributes	http://java.sun.com/jsf/passthrough	http://xmlns.jcp.org/jsf/passthrough
Pass Through Elements	http://java.sun.com/jsf	http://xmlns.jcp.org/jsf

Developers are requested to use the values from the New URI column, though both columns will work.

- http://java.net/jira/browse/JAVASERVERFACES SPEC PUBLIC-997
- M jsf-api/src/main/java/javax/faces/event/ComponentSystemEvent.java
  - Override isAppropriateListener so that it first asks the listener, "are you a ComponentSystemEventListener", then, if not, asks super.isAppropriateListener()
- M jsf-api/src/main/java/javax/faces/event/SystemEvent.java
  - in isAppropriateListener(), document the default implementation.
- M jsf-api/src/main/java/javax/faces/component/UIComponent.java
  - Make inner class ComponentSystemEventListenerAdapter implement ComponentSystemEventListener.
- http://java.net/jira/browse/JAVASERVERFACES\_SPEC\_PUBLIC-917
  - <sup>2</sup> javax.faces.application.ResourceWrapper:
  - getContentType()
  - getLibraryName()
  - getResourceName()
  - setContentType(String)
  - setLibraryName(String)
  - setResourceName(String)
  - ¿ javax.faces.context.ExternalContextWrapper:
  - getSessionMaxInactiveInterval()
  - isSecure()
  - setSessionMaxInactiveInterval()
  - javax.faces.context.PartialViewContextWrapper
  - setPartialRequest(boolean)
- <sup>2</sup> 12.1.3 add this text to the javax.faces.STATE\_SAVING\_METHOD spec. When examining the value, the runtime must ignore the case.
- Add ExternalContext.getApplicationContextPath() http://java.net/jira/browse/JAVASERVERFACES\_SPEC\_PUBLIC-1012
- http://java.net/jira/browse/JAVASERVERFACES\_SPEC\_PUBLIC-787 restore ViewScope before templates are processed with buildView()
- ? 7.6.2.6 typo in spec for renderView(). Should be

Return immediately if calling isRendered() on the argument UIViewRoot returns false.

- Per Matt Benson, remove duplicate descriptions of the cc and component implicit object from the getValue() specification for the composite component ELResolver in section 5.6.2.1.
- http://java.net/jira/browse/JAVASERVERFACES SPEC PUBLIC-869

Specify Cross Site Request Forgery protection.

Add text in Section 2.2.1 "Restore View" to describe how non-postback requests are inspected for protection, if necessary.

Remove text for writeState() in Section 8.4 "ResponseStateManager", point to the JavaDocs.

Add View Protection methods to Section 7.6.1 "Overview" for ViewHandler.

Introduce subsections to Section 7.6.2 "Default ViewHandler Implementation" that group the methods by their purpose. Add a new section Section 7.6.2.4 "ViewHandler Methods that relate to View Protection", which points to the javadocs. In Section 7.6.2.3 "ViewHandler Methods Relating to Navigation", in the spec for getActionUrl(), specify how view protection is affected.

Remove tables in section Section 11.5.1 "Requirements for scanning of classes for annotations"

The Javadoc tool lists annotations in a separate section, making the tables that list JSF related annotations redundant.

http://java.net/jira/browse/JAVASERVERFACES SPEC PUBLIC-1082-DoctypeElement

Add new section Section 10.3.1.1 "DOCTYPE and XML Declaration".

http://java.net/jira/browse/JAVASERVERFACES\_SPEC\_PUBLIC-1141-SlashInResourceNames

In Section 2.6.1.3 "Resource Identifiers", declare that resourceName and resourceVersion, in addition to the already listed other segments, are subject to the same constraints.

http://java.net/jira/browse/JAVASERVERFACES SPEC PUBLIC-1129-ResetValues

In Section 2.2.6.1 "Render Response Partial Processing", require calling UIViewRoot.resetValues() if necessary.

# Backward Compatibility with Previous Versions

Faces 2.2 is backwards compatible with Faces 2.1 and 2.0. This means that a web-application that was developed to run with Faces 2.1 or 2.0 won't require any modification when run with Faces 2.2 except in the cases described in the following section.

# Breakages in Backward Compatibility

http://java.net/jira/browse/JAVASERVERFACES SPEC PUBLIC-1092

Due to an error in previous versions of the specification, exceptions were silently being swallowed that now will bubble up to the exception handler. Code that was relying on this incorrect behavior may need to be modified to account for fixing this problem.

http://java.net/jira/browse/JAVASERVERFACES\_SPEC\_PUBLIC-745

5.6.2.2 Table 5-11. Make the following changes to the spec for Composite Component Attribute ELResoler

- <sup>2</sup> Modify getType() according to new specification language.
- Require the implementation of containsKey() on the Map.

containsKey(): If the attributes map contains the key, return true. Otherwise, if a default value has been declared for the attribute, return true. Otherwise, return false.

Section 3.6.2.1 "Composite Component Metadata"

New text dealing with <cc:attribute>

Any additional attributes on <composite:attribute/ > are exposed as attributes accessible from the getValue() and attributeNames() methods on PropertyDescriptor. The return type from getValue() must be a ValueExpression with the exception of the getValue("type"). The return type from getValue("type") must be Class. If the value specified for the type attribute of <cc:attribute/> cannot be converted to an actual Class, a TagAttributeException must be thrown, including the Tag and TagAttribute instances in the constructor.

Yes, this is a backwards incompatible change, but because the usecase is so specific, and the performance benefit so substantial, it was judged to be worth the cost.

# Changes between 2.1 and 2.2

This section gives the reader a survey of the changes between this version of the specification and the previous version, using the categories from the issue tracker at < http://jsf-spec.java.net/issues/>.

# Big Ticket Features

- HTML5 Friendly Markup http://java.net/jira/browse/JAVASERVERFACES\_SPEC\_PUBLIC-1090 Start with Section 10.1.4 "HTML5 Friendly Markup"
- Resource Library Contracts http://java.net/jira/browse/JAVASERVERFACES\_SPEC\_PUBLIC-1142 Start with Section 10.1.3 "Resource Library Contracts Background".
- Faces Flows http://java.net/jira/browse/JAVASERVERFACES\_SPEC\_PUBLIC-730 Start with Section 7.5 "FlowHandler".
- Stateless Views http://java.net/jira/browse/JAVASERVERFACES\_SPEC\_PUBLIC-1055 Start with Section 7.8.1.1 "Stateless Views".

# Other Features, by Functional Area

# Components/Renderers

### Larger Changes

- http://java.net/jira/browse/JAVASERVERFACES\_SPEC\_PUBLIC-479-UIDataCollection UIData supports the Collection Interface rather than List.
- http://java.net/jira/browse/JAVASERVERFACES SPEC PUBLIC-1134
  - Add the "role" pass through attribute.

#### Smaller Changes

- http://java.net/jira/browse/JAVASERVERFACES\_SPEC\_PUBLIC-1080-FindComponentWarning Warn about some important corner cases when UIComponent.findComponent() may not provide the expected results.
- http://java.net/jira/browse/JAVASERVERFACES\_SPEC\_PUBLIC-1068-PartialResponseProcessing

New section describing what happens with respect to partial processing during render response. See Section 2.2.6.1 "Render Response Partial Processing".

- http://java.net/jira/browse/JAVASERVERFACES\_SPEC\_PUBLIC-1067-cc:insertChildren Spec clarifications. See the VDLDoc for cc:insertChildren, cc:insertFacet
- http://java.net/jira/browse/JAVASERVERFACES SPEC PUBLIC-1061

Clarify that both Application.publishEvent() and the manual traversal based delivery are required for publishing the PostRestoreStateEvent.

- http://java.net/jira/browse/JAVASERVERFACES\_SPEC\_PUBLIC-1030 Clarify docs for h:message h:messages
- http://java.net/jira/browse/JAVASERVERFACES SPEC PUBLIC-1023
  - Modify JavaDoc to relax requirements for PostAddToViewEvent publishing
- http://java.net/jira/browse/JAVASERVERFACES\_SPEC\_PUBLIC-1019 Modify spec for ResponseWriter.writeURIAttribute() to explicitly require adherence to the W3C URI spec
- http://java.net/jira/browse/JAVASERVERFACES\_SPEC\_PUBLIC-997 javax.faces.component.ComponentSystemEvent: Override isAppropriateListener so that it first asks the listener, "are you a ComponentSystemEventListener", then, if not, asks super.isAppropriateListener()
- http://java.net/jira/browse/JAVASERVERFACES\_SPEC\_PUBLIC-984
  Component Context Manager, see javax.faces.component.visit.ComponentModificationManager.
- http://java.net/jira/browse/JAVASERVERFACES\_SPEC\_PUBLIC-943 See javax.faces.view.ViewDeclarationLanguageWrapper
- http://java.net/jira/browse/JAVASERVERFACES\_SPEC\_PUBLIC-784 Deprecate the CURRENT COMPONENT and CURRENT COMPOSITE COMPONENT attributes
- http://java.net/jira/browse/JAVASERVERFACES\_SPEC\_PUBLIC-599

  Make it possible to programmatically create components in the same way as they are created by Facelets. See javax.faces.application.Application.createComponent(FacesContext, String taglibUri, String tagName, Map attrs)
- http://java.net/jira/browse/JAVASERVERFACES\_SPEC\_PUBLIC-703 Make "value" optional for @FacesComponent.
- http://java.net/jira/browse/JAVASERVERFACES\_SPEC\_PUBLIC-585 outputText and inputText do not render children by default
- http://java.net/jira/browse/JAVASERVERFACES\_SPEC\_PUBLIC-550 OutputStylesheet "media" attribute
- http://java.net/jira/browse/JAVASERVERFACES\_SPEC\_PUBLIC-1125 javax.faces.application.Application event subscription clarifications.

# Lifecycle

#### Larger Changes

http://java.net/jira/browse/JAVASERVERFACES\_SPEC\_PUBLIC-949-ClientWindow http://java.net/jira/browse/JAVASERVERFACES\_SPEC\_PUBLIC-947-ClientWindow Give JSF the ability to correctly handle browsing context (tab, browser window, pop-up, etc). See javax.faces.lifecycle.ClientWindow.

- http://java.net/jira/browse/JAVASERVERFACES\_SPEC\_PUBLIC-758-f:viewAction and http://java.net/jira/browse/JAVASERVERFACES\_SPEC\_PUBLIC-1042
  - A jsf-api/src/main/java/javax/faces/component/UIViewAction.java

The heart of this changebundle, this class came over from the JBoss Seam Faces Module, but I've rewritten most of the javadoc.

- M jsf-api/src/main/java/javax/faces/event/PhaseId.java
- ? new methods
- public String getName()
- public static PhaseId phaseIdValueOf(String phase)

Change Section 7.4.2 "Default NavigationHandler Algorithm" to account for UIViewAction

- http://java.net/jira/browse/JAVASERVERFACES\_SPEC\_PUBLIC-1062 and http://java.net/jira/browse/JAVASERVERFACES\_SPEC\_PUBLIC-802 File Upload
- http://java.net/jira/browse/JAVASERVERFACES\_SPEC\_PUBLIC-766 Events from the flash
- http://java.net/jira/browse/JAVASERVERFACES\_SPEC\_PUBLIC-1050 Add support for delay value in options for Ajax requests

#### Smaller Changes

- http://java.net/jira/browse/JAVASERVERFACES\_SPEC\_PUBLIC-1129 In validate(), clarify that setSubmittedValue() null must be called if validation succeeds.
- http://java.net/jira/browse/JAVASERVERFACES\_SPEC\_PUBLIC-1071
  - Add FlashFactory. See Section 11.4.7 "Delegating Implementation Support".
- http://java.net/jira/browse/JAVASERVERFACES\_SPEC\_PUBLIC-1065

When calculating the locale for the resource library prefix, if there is a UIViewRoot, use its locale first, otherwise, just use the Applications's ViewHandler's calculateLocale() method. See Section 2.6.1.4 "Libraries of Localized and Versioned Resources"

- http://java.net/jira/browse/JAVASERVERFACES\_SPEC\_PUBLIC-1039 In ApplicationWrapper, mark things as deprecated
- http://java.net/jira/browse/JAVASERVERFACES\_SPEC\_PUBLIC-1028
  Deprecate StateManager, point to StateManagementStrategy. In StateManagementStrategy, require the use of the visit API to perform the saving.
- http://java.net/jira/browse/JAVASERVERFACES\_SPEC\_PUBLIC-993 Wrapper for ActionListener
- <sup>7</sup> Tweak circumstances for skipping intervening lifecycle phases in the case of view metadata http://java.net/jira/browse/JAVASERVERFACES SPEC PUBLIC-762
  - ? Section 2.2.1. Now has this text.

Otherwise, call getViewMetadata() on the ViewDeclarationLanguage instance. If the result is non-null, call createMetadataView() on the ViewMetadata instance. Call ViewMetadata.getViewParameters(). If the result is a non-empty Collection, do not call facesContext.renderResponse(). If the result is an empty collection, try to obtain the metadata facet of the UIViewRoot by asking the UIViewRoot for the facet named UIViewRoot.METADATA\_FACET\_NAME. This facet must exist. If the facet has no children, call facesContext.renderResponse(). Otherwise, none of the previous steps have yielded the discovery any of metadata, so call facesContext.renderResponse().

- http://java.net/jira/browse/JAVASERVERFACES\_SPEC\_PUBLIC-566 UIOutput.getValue() value returns.
- http://java.net/jira/browse/JAVASERVERFACES SPEC PUBLIC-220

In web-partialresponse\_2\_2.xsd, require that the <partial-response> element has an "id" attribute whose value is the return from UIViewRoot.getContainerClientId().

# Platform Integration

- http://java.net/jira/browse/JAVASERVERFACES SPEC PUBLIC-763
  - Change Section 5.4 "Managed Bean Annotations" to account for new injectability requirements.
- http://java.net/jira/browse/JAVASERVERFACES\_SPEC\_PUBLIC-976
  In Javadoc for "Faces Managed Bean Annotation Specification For Containers Conforming to Servlet 2.5 and Beyond", indicate that javax.faces.bean will be deprecated in the next version.
- http://java.net/jira/browse/JAVASERVERFACES\_SPEC\_PUBLIC-1087 Introduce CDI based @ViewScoped annotation.

#### Facelets/VDL

#### Larger Changes

- http://java.net/jira/browse/JAVASERVERFACES\_SPEC\_PUBLIC-1001 Allow cc and non-cc components in one taglib
  - A jsf-api/doc/web-facelettaglibrary 2 2.xsd

First change to the facelet taglib schema in 2.2: introduce the ability to declare a resource which will be the composite component for a tag. Now, before you get all excited about what conventions we can use to make this easier, let me stop you right there. Here is a summary of the ease of use story regarding taglib files.

- The 80/20 rule says we should make taglib files optional most of the time. Here are the 80% cases.
- 2 Employs the cc naming convention http://java.sun.com/jsf/composite/<libraryName>
- The user employs a java component has a @FacesComponent on it that declares the necessary metadata. JAVASERVERFACES SPEC PUBLIC-594

Here are some of the cases where you must have a taglib file, the 20% cases.

- If you want to employ a cc with a namespace other than http://java.sun.com/jsf/composite/
  libraryName> you need to have a taglib file that declares <composite-library-name>. Currently you must not detlare any <tag> elements in such a taglib file. All the tags in such a library must come from the same resource library.
- If the user is not employs a java component but is not using @FacesComponent.

This patch introduces the following syntax.

Where <resource-id> is a valid resource identifier as specified in section 2.6.1.3.

http://java.net/jira/browse/JAVASERVERFACES SPEC PUBLIC-548

Require additional check to handle the case where, in one resource library, there are both localized and non-localized resources. See Section 2.6.1.4 "Libraries of Localized and Versioned Resources".

#### Smaller Changes

http://java.net/jira/browse/JAVASERVERFACES\_SPEC\_PUBLIC-1038

Declare an annotation corresponding to the <code>javax.faces.FACELETS\_RESOURCE\_RESOLVER</code> application configuration parameter. See Section 11.5.1 "Requirements for scanning of classes for annotations" and Section 11.1.3 "Application Configuration Parameters".

http://java.net/jira/browse/JAVASERVERFACES SPEC PUBLIC-1082

Account for DOCTYPE discrepancy between server side representation of Facelet VDL files, which are proper XHTML, and processed files which are sent to the client, which now, by default, are HTML5 HTML syntax files. See Section 1.1.1.1 "The facelets-processing element".

- Fix incorrect VDLDoc http://java.net/jira/browse/JAVASERVERFACES\_SPEC\_PUBLIC-967 f:selectItems itemValue description incorrect.
- http://java.net/jira/browse/JAVASERVERFACES\_SPEC\_PUBLIC-922 Remove maxlength from f:viewParam
- http://java.net/jira/browse/JAVASERVERFACES\_SPEC\_PUBLIC-998

  Document that ui:fragment should not be bound to a bean with wider than request scope, document that the type of the property must extend from UIComponent.
- http://java.net/jira/browse/JAVASERVERFACES\_SPEC\_PUBLIC-999 Changes to "template" attribute requiredness for ui:decorate and ui:composition
- http://java.net/jira/browse/JAVASERVERFACES\_SPEC\_PUBLIC-901 Deprecate "targets" concept.
- http://java.net/jira/browse/JAVASERVERFACES\_SPEC\_PUBLIC-1088 add short-name to schema.
- http://java.net/jira/browse/JAVASERVERFACES\_SPEC\_PUBLIC-746 Missing method-signature element in taglib xsd.

### Spec Clarifications

- http://java.net/jira/browse/JAVASERVERFACES\_SPEC\_PUBLIC-1136
  In ExternalContext.dispatch(), clarify what is to be done if getRequestDispatcher() returns null.
- http://java.net/jira/browse/JAVASERVERFACES\_SPEC\_PUBLIC-1132 Replace literal strings with symbolic constants where possible.
- http://java.net/jira/browse/JAVASERVERFACES\_SPEC\_PUBLIC-1127 State Saving Serializability concerns.
- http://java.net/jira/browse/JAVASERVERFACES\_SPEC\_PUBLIC-1114 javax.faces.view.facelets.Facelet.apply() spec version reference error.
- http://java.net/jira/browse/JAVASERVERFACES\_SPEC\_PUBLIC-1100 http://java.net/jira/browse/JAVASERVERFACES\_SPEC\_PUBLIC-1097 HTML5 id attribute sensitivity
- http://java.net/jira/browse/JAVASERVERFACES SPEC PUBLIC-1064
  - In Section 1.1.1.1 "The facelets-processing element", clarify that in XML and JSPX modes, only the CDATA section start and end tags, not the entire CDATA section and contents, should be consumed.
- http://java.net/jira/browse/JAVASERVERFACES\_SPEC\_PUBLIC-1063 javax.faces.component.UIViewParameter.getSubmittedValue() return value.
- http://java.net/jira/browse/JAVASERVERFACES\_SPEC\_PUBLIC-1058 ui:repeat tag size attribute

- http://java.net/jira/browse/JAVASERVERFACES\_SPEC\_PUBLIC-1036
  - In Section 3.1.4 "ValueExpression properties", clarify which attributes are expression enabled,
- http://java.net/jira/browse/JAVASERVERFACES SPEC PUBLIC-1035
  - Change section Section 6.3 "FacesMessage" to clarify the meaning of having FacesMessage instances on the FacesContext.
- http://java.net/jira/browse/JAVASERVERFACES\_SPEC\_PUBLIC-1026 f:ajax event attribute is String (not VE)
- http://java.net/jira/browse/JAVASERVERFACES SPEC PUBLIC-1014
  - ? 12.1.3

The specification for the context-param that declares the list of TagDecorator implementations to the runtime should have always been javax.faces.FACELETS\_DECORATORS. Prior to this revision, the name of this context param was incorrectly specified as javax.faces.DECORATORS. The reference implementation has always used the correct name, however.

- http://java.net/jira/browse/JAVASERVERFACES\_SPEC\_PUBLIC-1010 Check existing usages of the state saving method parameter to ensure case insensitivity.
- http://java.net/jira/browse/JAVASERVERFACES\_SPEC\_PUBLIC-1004
  - M usingFacesInWebapps.fm
  - 12.1.3 Set default for javax.faces.FACELETS BUFFER SIZE to be 1024.
- http://java.net/jira/browse/JAVASERVERFACES\_SPEC\_PUBLIC-998 Additional clarification about binding attribute in VDLdocs
- http://java.net/jira/browse/JAVASERVERFACES\_SPEC\_PUBLIC-915 http://java.net/jira/browse/JAVASERVERFACES\_SPEC\_PUBLIC-1015 Non-normative text about http methods and prefix mapping
- http://java.net/jira/browse/JAVASERVERFACES-2740
  In Section 3.1.5 "Component Bindings", clarify a corner case regarding bean scope and component binding.

#### Resources

#### Larger Changes

http://java.net/jira/browse/JAVASERVERFACES\_SPEC\_PUBLIC-809 This commit introduces a cleaner contract for allowing views to be loaded from the Filesystem (including inside of JAR files). All VDL resources must be loaded using ResourceHandler.createViewResource().

#### Smaller Changes

- http://java.net/jira/browse/JAVASERVERFACES\_SPEC\_PUBLIC-996
  - Enable configuring the web app resources directory. See Section 11.1.3 "Application Configuration Parameters".
- http://java.net/jira/browse/JAVASERVERFACES\_SPEC\_PUBLIC-719 Method to map a viewId to a resourcePath
- http://java.net/jira/browse/JAVASERVERFACES\_SPEC\_PUBLIC-1130-SerializeServerState
  Modify Section 7.8.2 "State Saving Alternatives and Implications" to clarify there is no requirement to serialize server state by default when state saving method is server. Introduce a context parameter to this effect in Section 11.1.3 "Application Configuration Parameters"

## **Expression Language**

http://java.net/jira/browse/JAVASERVERFACES\_SPEC\_PUBLIC-1092

Remove text from MethodExpressionValueChangeListener and MethodExpressionActionListener regarding wrapping any exception thrown by the invoked method being wrapped in an AbortProcessingException. Such a requirement is incorrect and should not have been introduced.

In section Section 6.2 "ExceptionHandler", add AbortProcessingException, to the list of exceptions that do not get to the ExceptionHandler.

- http://java.net/jira/browse/JAVASERVERFACES\_SPEC\_PUBLIC-1043
  When publishing a ComponentSystemEvent, ensure the EL current component is pushed correctly
- http://java.net/jira/browse/JAVASERVERFACES\_SPEC\_PUBLIC-1164
  If running in a container that supports EL 3.0, add the necessary ELResolvers. See Section 5.6.2.8 "Stream, StaticField, Map, List, Array, and Bean ELResolvers".

# Configuration and Bootstrapping

http://java.net/jira/browse/JAVASERVERFACES\_SPEC\_PUBLIC-533-ProgrammaticFacesConfig Modify Section 11.4.2 "Application Startup Behavior" to account for requirement to call new API when starting up.

#### Miscellaneous

http://java.net/jira/browse/JAVASERVERFACES\_SPEC\_PUBLIC-1169

New XML Namespace for XSD files introduced in JSF 2.2, and also for facelet tag libraries.

The following XSD files are new for JSF 2.2, and each will be in the XML namespace http://xmlns.jcp.org/xml/ns/javaee.

```
web-facelettaglibrary_2_2.xsd
web-facesconfig_2_2.xsd
web-partialresponse 2 2.xsd
```

Facelet Tag Libraries will now respond to the following URIs

Library	Old URI	New URI
Composite Components	http://java.sun.com/jsf/composite	http://xmlns.jcp.org/jsf/composite
Faces Core	http://java.sun.com/jsf/core	http://xmlns.jcp.org/jsf/core
HTML_BASIC	http://java.sun.com/jsf/html	http://xmlns.jcp.org/jsf/html
JSTL Core	http://java.sun.com/jsp/jstl/core	http://xmlns.jcp.org/jsp/jstl/core
JSTL Functions	http://java.sun.com/jsp/jstl/functions	http://xmlns.jcp.org/jsp/jstl/func tions

Library	Old URI	New URI
Facelets Templating	http://java.sun.com/jsf/facelets	http://xmlns.jcp.org/jsf/facelets
Pass Through Attributes	http://java.sun.com/jsf/passthrough	http://xmlns.jcp.org/jsf/passthrough
Pass Through Elements	http://java.sun.com/jsf	http://xmlns.jcp.org/jsf

Developers are requested to use the values from the New URI column, though both columns will work.

- http://java.net/jira/browse/JAVASERVERFACES\_SPEC\_PUBLIC-997
- M jsf-api/src/main/java/javax/faces/event/ComponentSystemEvent.java
  - Override isAppropriateListener so that it first asks the listener, "are you a ComponentSystemEventListener", then, if not, asks super.isAppropriateListener()
- M jsf-api/src/main/java/javax/faces/event/SystemEvent.java
  - in isAppropriateListener(), document the default implementation.
- M jsf-api/src/main/java/javax/faces/component/UIComponent.java
  - 7 Make inner class ComponentSystemEventListenerAdapter implement ComponentSystemEventListener.
- http://java.net/jira/browse/JAVASERVERFACES\_SPEC\_PUBLIC-917
  - javax.faces.application.ResourceWrapper:
  - getContentType()
  - getLibraryName()
  - getResourceName()
  - setContentType(String)
  - setLibraryName(String)
  - setResourceName(String)
  - <sup>2</sup> javax.faces.context.ExternalContextWrapper:
  - getSessionMaxInactiveInterval()
  - isSecure()
  - setSessionMaxInactiveInterval()
  - javax.faces.context.PartialViewContextWrapper
  - setPartialRequest(boolean)
- 2 12.1.3 add this text to the javax.faces.STATE\_SAVING\_METHOD spec. When examining the value, the runtime must ignore the case.
- Add ExternalContext.getApplicationContextPath() http://java.net/jira/browse/JAVASERVERFACES\_SPEC\_PUBLIC-1012
- http://java.net/jira/browse/JAVASERVERFACES\_SPEC\_PUBLIC-787 restore ViewScope before templates are processed with buildView()
- ? 7.6.2.6 typo in spec for renderView(). Should be

Return immediately if calling isRendered() on the argument UIViewRoot returns false.

- Per Matt Benson, remove duplicate descriptions of the cc and component implicit object from the getValue() specification for the composite component ELResolver in section 5.6.2.1.
- http://java.net/jira/browse/JAVASERVERFACES\_SPEC\_PUBLIC-869
  - Specify Cross Site Request Forgery protection.

Add text in Section 2.2.1 "Restore View" to describe how non-postback requests are inspected for protection, if necessary.

Remove text for writeState() in Section 8.4 "ResponseStateManager", point to the JavaDocs.

Add View Protection methods to Section 7.6.1 "Overview" for ViewHandler.

Introduce subsections to Section 7.6.2 "Default ViewHandler Implementation" that group the methods by their purpose. Add a new section Section 7.6.2.4 "ViewHandler Methods that relate to View Protection", which points to the javadocs. In Section 7.6.2.3 "ViewHandler Methods Relating to Navigation", in the spec for getActionUrl(), specify how view protection is affected.

Remove tables in section Section 11.5.1 "Requirements for scanning of classes for annotations"

The Javadoc tool lists annotations in a separate section, making the tables that list JSF related annotations redundant.

2 http://java.net/jira/browse/JAVASERVERFACES SPEC PUBLIC-1082-DoctypeElement

Add new section Section 10.3.1.1 "DOCTYPE and XML Declaration".

http://java.net/jira/browse/JAVASERVERFACES\_SPEC\_PUBLIC-1141-SlashInResourceNames

In Section 2.6.1.3 "Resource Identifiers", declare that resourceName and resourceVersion, in addition to the already listed other segments, are subject to the same constraints.

http://java.net/jira/browse/JAVASERVERFACES SPEC PUBLIC-1129-ResetValues

In Section 2.2.6.1 "Render Response Partial Processing", require calling UIViewRoot.resetValues() if necessary.

# Backward Compatibility with Previous Versions

Faces 2.2 is backwards compatible with Faces 2.1 and 2.0. This means that a web-application that was developed to run with Faces 2.1 or 2.0 won't require any modification when run with Faces 2.2 except in the cases described in the following section.

# Breakages in Backward Compatibility

http://java.net/jira/browse/JAVASERVERFACES\_SPEC\_PUBLIC-1092

Due to an error in previous versions of the specification, exceptions were silently being swallowed that now will bubble up to the exception handler. Code that was relying on this incorrect behavior may need to be modified to account for fixing this problem.

http://java.net/jira/browse/JAVASERVERFACES\_SPEC\_PUBLIC-745

5.6.2.2 Table 5-11. Make the following changes to the spec for Composite Component Attribute ELResoler

- <sup>2</sup> Modify getType() according to new specification language.
- Require the implementation of containsKey() on the Map.

containsKey(): If the attributes map contains the key, return true. Otherwise, if a default value has been declared for the attribute, return true. Otherwise, return false.

Section 3.6.2.1 "Composite Component Metadata"

New text dealing with <cc:attribute>

Any additional attributes on <composite:attribute/ > are exposed as attributes accessible from the getValue() and attributeNames() methods on PropertyDescriptor. The return type from getValue() must be a ValueExpression with the exception of the getValue("type"). The return type from

getValue("type") must be Class. If the value specified for the type attribute of <cc:attribute/> cannot be converted to an actual Class, a TagAttributeException must be thrown, including the Tag and TagAttribute instances in the constructor.

Yes, this is a backwards incompatible change, but because the usecase is so specific, and the performance benefit so substantial, it was judged to be worth the cost.

# Changes between 2.0 Rev a and 2.1

# Section 10.3.2 "Facelet Tag Library mechanism"

Document that the unprefixed namespace must pass through.

# New feature: <facelets-processing>

Section 1.1 "Required Handling of \*-extension elements in the application configuration resources files"

# Update schema for 2.1

The only new element is <facelet-cache-factory>. See the full schema in the Javadoc section of the documents.

# Change Restore View Phase

Change Section 2.2.1 "Restore View" to require a call to ViewHandler.deriveLogicalViewId() before trying to find the ViewDeclarationLanguage.

# Section 7.6.2 "Default ViewHandler Implementation"

Document deriveLogicalViewId().

# 2.1 Changes between 2.0 Final and 2.0 Rev a

# Global changes

# ExceptionQueuedEvent

The specification incorrectly refers to the ExceptionQueuedEvent as the ExceptionEvent. All instances should be replaced, as there is no such class ExceptionEvent in JSF.

# Usage of the term "page" in the JSF 2.0 spec

This might be kind of nit-picky, but there are several occurrences of the term "Facelet page" in the JSF 2.0 spec, but I'd like to set forth the argument that the term "Facelet document" or "Facelet view" would be more appropriate, depending on context. Similarly, the spec uses the term "Composite component markup page" which isn't always appropriate either. Better to call it a "Composite component markup document" or something like that.

All Facelet XHTML files are documents, but not all Facelet XHTML files are pages. There is a built-in bias to the word "page" that assumes the markup output will be rendered as a "web page" which is not always the case. In the case of portlets, the rendered output is a fragment of markup (normally a <div>...</div>). In the case of a custom renderkit, the rendered output might be some mobile device. In the case of ICEfaces, the rendered markup is a server-side DOM tree. In the case of a composite component, a Facelet XHTML file is not a page, but a "Composite Component markup document" (or definition) file.

For example.. Instead of a "Facelet Page", I think the following should be called a "Facelet Document" or a "Facelet View" (since the f:view tag is optional, but implied)

```
<html xmlns="http://www.w3.org/1999/xhtml"
    xmlns:h="http://java.sun.com/jsf/html"
    xmlns:f="http://java.sun.com/jsf/core"
    xmlns:ez="http://java.sun.com/jsf/composite/ezcomp">
    <h:head>
        <title>A simple example of EZComp</title>
        </h:head>
        <h:body>
            <h:form>
            </h:form>
        </h:body>
    </html>
```

But in the case of Portlets, the <a href="html">html</a>, <a href="head">head</a>, and <b href="head">head</a> are forbidden. The equivalent "Facelet Document" or "Facelet View" for portlets would look like this:

```
<f:view xmlns="http://www.w3.org/1999/xhtml"
    xmlns:h="http://java.sun.com/jsf/html"
    xmlns:f="http://java.sun.com/jsf/core"
    xmlns:ez="http://java.sun.com/jsf/composite/ezcomp">
    ...
</f:view>
```

# Front Matter

Change Sun logo to Oracle Logo. Sun postal address to Oracle postal address, and Sun phone number to Oracle phone number

Update spec license.

# Chapter 2

#### Section 2.2.1 "Restore View"

Per Andy Schwartz recommendation, loosen the spec requirements for the delivery of the PostRestoreStateEvent to be "somewhere during RestoreView".

# Section 2.5.2.4 "Localized Application Messages"

Suggestion: Change to

Validation Error: Length is less than allowable minimum of 5.

## Section 2.5.7 "JSR 303 Bean Validation"

Change "leas" to "least"

# Section 2.5.7 "JSR 303 Bean Validation" needs to reference "Bean Validation Integration" section

While reading section 2.5.7, one becomes very disappointed with the limited about of information that it provides. But section 3.5.6 provides more information, so the recommendation is that these sections reference eachother, or perhaps are combined in some way if that makes sense.

#### Section 2.6.1.3 "Resource Identifiers"

Tighten spec for the localePrefix, libraryName, and resourceVersion segments of the resource identifier.

# Chapter 3

# Clarify meaning of "javax.faces.bean" in Section 3.5.6.1 "Bean Validator Activation"

Section 3.5.6.1 says:

"If Bean Validation is present in the runtime environment, the system must ensure that the javax.faces.Bean standard validator is added with a call to Application.addDefaultValidatorId()"

But the reader of the Spec has no idea what the "javax.faces.Bean" standard validator is, within the context of this paragraph. Recommend adding some verbiage that says that javax.faces.Bean is the validatorId of the standard JSR 303 validator of the JSF 2.0 API, which equates to the javax.faces.validator.BeanValidator class as mentioned in Section 10.4.1.4.

# Need to be consistent between Section 3.4.3.4 "Declarative Listener Registration" of the JSF 2.0 Spec and the VDLDoc for f:event

Section 3.4.3.4 of the JSF 2.0 Spec reads:

The method signature for the MethodExpression pointed to by the listener attribute must match the signature of javax.faces.event.ComponentSystemEventListener.processEvent().

And the VDLDocs for f:event read:

(signature must match public void listener(javax.faces.event.ComponentSystemEvent event) throws javax.faces.event.AbortProcessingException)

Both of these are true, and indeed saying the same thing. But I think it would be helpful to say BOTH things, in BOTH documents.

# Typo in Section 3.4.3.4 "Declarative Listener Registration" of the JSF 2.0 Spec regarding "beforeRender"

Section 3.4.3.4 of the JSF 2.0 Spec has this example:

```
<h:inputText value="#{myBean.text}">
       <f:event type="beforeRender" listener="#{myBean.beforeTextRender}" />
</h:inputText>
```

But "beforeRender" is a typo. The correct value is "preRenderComponent" as stated in the f:event VDLDocs.

# Section 3.5.3 "Validation Registration", Section 3.6.1.1 "What does it mean to be a JSF User Interface component?"

Remove references to UInput.encodeEnd(). Not for a very long time has this method been used to instigate validation.

# Section 3.6.2.1 "Composite Component Metadata"

Section 3.6.2.1 of the Spec indicates that the "hidden" property of the javax.bean.FeatureDescriptor is to appear as an attribute for tags like composite:actionSource, composite:attribute, composite:facet, and composite:interface but the VDLDocs do not declare that the "hidden" property is available.

# Chapter 4

#### Section 4.1.19.4 "Events"

Remove text pertaining to PostRestoreStateEvent, rely instead on text in setion 2.2.1.

### Chapter 7

### Section 7.4.1 "Overview"

getNavigationCase should return NavigationCase and not void.

### Section 7.4.2 "Default NavigationHandler Algorithm"

Add faces-include-view-params

# Section 7.6.2 "Default ViewHandler Implementation"

Fix typo the specified createView() should be called in renderView() and restoreView().

# Chapter 9

# Section 9.4.1 "<f:actionListener>" of Spec PDF -- Missing "for" attribute of f:actionListener in Spec PDF

The example for f:selectItems includes a noSelectionValue attribute, but that attribute isn't documented. VDLDocs for f:selectItems does not document the noSelectionValue attribute.

Actually, it does document it, but it only looks like it doesn't. It seems as though the itemLabelEscaped attribute is documented twice, but really the second occurance is the noSelectionValue.

# Section 9.4.1 "<f:actionListener>" and Section 9.4.19 "<f:valueChangeListener>"

Add this non-normative text.

Note that if the binding attribute is used, the scope of the ValueExpression must be chosen carefully so as not to introduce undesireable results. In general, when using the binding attribute, do not point to beans in request or narrower scope.

# Chapter 10

Need to change "confirm with" to "conform with".

Confusing verbiage in table 10-1 of JSF 2.0 spec regarding the word "template"

In table 10-1, it correctly says that "page templating" is not a feature of JSP.

But later on in the table, it says "Expressions in template text cause unexpected behavior when used in JSP."

Somehow there needs to be an explanation of the distinction of "page templating" and "template text" here. Right now it kind of reads as a contradiction.

# Section 10.3.1 "General Requirements"

Add an assertion to section 10.3.1 stating that EL expressions that appear in the facelet XHTML page must appear in the rendered view as if they were the right hand side of the value attribute of an at the same point in the page as the EL expression

# Section 10.3.2 "Facelet Tag Library mechanism"

Section 10.3.2. Correct xref to point to section in appendix that includes the facelet taglib schema.

Correct xref to point to section in appendix that includes the facelet taglib schema.

#### VDLDocs and PDL documentation

Section 10.4.3 "Facelet Templating Tag Library", Section 10.4.3 "Facelet Templating Tag Library", and Section 10.4.5 "JSTL Core and Function Tag Libraries" refer the reader to the "VDLDocs" for Facelet, CC, and JSTL tag libraries respectively.

However, when one checks out the Mojarra 2.0.0 Beta 2 page, it talks about the "PDL" tag library documentation. Also, when one clicks on the "PDL Documentation for Facelets2", it uses the term "PDL" in several places.

So it looks like the View Declaration Language (VDL) terminology hasn't made its way into the tag library docs yet.

# Possible error in section Section 10.4.1.1 "<f:ajax>" of the JSF 2.0 Spec regarding f:ajax and h:panelGrid

Section 10.4.1.1, shows this example:

And then has the following about the example:

<h:panelGrid> has no default event so in this case a behavior would not be applied.

BUT the very next example is this:

And then has the following comment:

From this example, grid1" and text1" would have ajax behavior applied for an onclick" event

So... which is it? Does h:panelGrid get ajax behavior or not? Can an HTML table have an "onclick" JavaScript event?

# Redundant mentioning of Facelets in Section 10.4.1.4 "<f:validateBean>" of the JSF 2.0 Spec

Since the parent section (10.4.1) indicates that sub-sections are Facelets-only in nature, then it is not necessary to have (Facelets only) in the "Constraints" paragraph of Section 10.4.1.4 of the spec.

# Availability of f:validateBean and f:validateRequired in JSP

Section 10.4 "Standard Facelet Tag Libraries" outlines the f: namespaced tags that are only applicable to Facelets (and not JSP). In that section, f:validateBean, and f:validateRequired are listed. However, they are both listed as working with JSP as well (kind of like f:validateRegex), as can be seen from the JSP TLDDocs.

According to Dan Allen: "those tags only work partially in JSP. Yes, they work as single field validators. But the branch validator capability does not work (wrapping the validator tag around a branch). The later feature is Facelets only. So the validators do have their feet in both ponds, but only Facelets has full support. I suppose we could mention this tidbit in the JSP section."

Dan is correct that it should be mentoned in the JSP section, but also, that f:validateBean and f:validateRequired belong in both Section 10.4 and 9.4, with the limits of their functionality described in each section.

# Chapter 13

# Redundancy in Section 13.4.2 "Partial View Processing" of the JSF 2.0 Spec

Section 13.4.2 of the JSF 2.0 spec has this sentence:

The request contains special parameters that indicate the request is a partial execute request or a partial execute request that was triggered using Ajax

This needs clarification -- does this mean to say:

partial execute request (not triggered by Ajax) or a partial execute request (that was triggered using Ajax)

## "Execute portions" of the JSF request processing lifecycle in the JSF 2.0 Spec

Section 13.4.2 reads:

Although the diagram in Section 13.4 Partial View Traversal" depicts the execute" portion as encompassing everything except the Render Response Phase", it really is the Apply Request Values Phase", Update Model Values Phase" and Process Validations Phase".

Why does the diagram include the INVOKE\_APPLICATION phase if it's not "really" considered to be part of the execute portions?

# Chapter 14

## Section 14.2 "Initiating an Ajax Request" Typo in table 14.2.2 of the JSF 2.0 Spec

Table 14.2.2 reads:

"execute" phase

But in order to be consistent with the rest of the spec, it should read:

"execute" portion

Also, the same goes for "render" in that the word "portion" should be used instead of "phase".

# Section 14.4.1 "Request/Response Event Handling" Table 14.4.1

Change responseTxt to responseText.

Table 14.3: Reorder rows

# Appendix A Metadata

Update schema to remove partial-traversal, as well as fixing 768.

# Section 1.2.1 "Deprecated DTD for Facelet Taglibraries Used by Versions of Facelets Prior to JSF 2.0"

To ease migration for Facelet taglibraries declared using pre-JSF 2.0 versions of Facelets, implementations must support loading facelet taglibrary files that conform to the pre-JSF 2.0 Facelets DTD. Per DTD conventions, Facelet taglibrary files declare conformance to this DTD by including text similar to the following in at the top of their declaring file.

```
<!DOCTYPE facelet-taglib PUBLIC
"-//Sun Microsystems, Inc.//DTD Facelet Taglib 1.0//EN"
"http://java.sun.com/dtd/facelet-taglib 1 0.dtd">
```

Use of this DTD is officially deprecated. This DTD is included for reference in Section 1.2.1 "Deprecated DTD for Facelet Taglibraries Used by Versions of Facelets Prior to JSF 2.0". It is expected that proper JSF 2.0 Facelet Taglibraries will declare conformance to the following schema, rather than the deprecated DTD.

# VDLDoc changes

# Typo in f:selectItems VDLDocs

Change "mest" to "must"

# Need clarification on execute attribute of f:ajax

The VDLDocs for f:ajax say "Identifiers of components" but, for some reason, it wasn't obvious to me that this term referred to the "id" attributes of components. The recommendation is that this be clarified to say "list of <b>id</b> attribute values" instead. Also, the value of an id attribute like "mycomponent" or something should be added to an example that includes a keyword... something like this: "@this componentone componentwo"

# Spelling error in VDLDocs for f:ajax

This one from Lincoln:

See the "onerror" attribute

# Need clarification on required attribute in VDLDocs for tags that got a new "for" attribute in JSF 2.0

The VDLDocs correctly have green for the new "for" attribute, but the "required" column says false, when that's not always the case.

For example, with f:actionListener the VDLDocs say that that it is not required. However, when the tag is used as a child of a Composite Component, then the for attribute is indeed required. This would be true of all tags like that, such as f:convertDateTime, f:convertNumber, etc.

# Uppercase typo in VDLDocs for f:event

Change uppercase "P" to lowercase for: PostAddToView for the f:event VDLDocs

# Need to change "JSP" to "Facelets" in "Body Content" of VDLDocs

Search for "JSP" on the f:event VDLDocs [1]. My suspicion is that this is a problem across the board.

#### Need clarification in VDLDocs for f:metadata

In the VDLDocs for f:metadata, recommend changing:

"This tag must reside within the top level XHTML file for the given viewId, not in a template"

"This tag must reside within the top level Facelet view, or in a template-client, but not in a template"

Also, it needs to be clarified that the page 01.xhtml example is a template-client. So recommend changing this:

"viewId XHTML page, page01.xhtml"

to this:

to this:

"template-client XHTML page, page01.xhtml"

# Missing description in VDLDocs for name attribute of f:viewParam

The VDLDocs for f:viewParam are missing documentation of the "name" attribute, which is pretty important since it is required.

#### VLDDocs on "for" attribute of f:viewParam claim it can be used in a CC

The VDLDocs for f:viewParam claim that the "for" attribute is supported. I just checked Mojarra's jsf-api and UIViewParameter.java does not support the "for" attribute, since it does not have a getter/setter for "for" like HtmlOutputLabel does. There are restrictions on f:viewParam such that it may only be used inside of f:metadata, and f:metadata may only be used inside of f:view. So that disqualifies the f:viewParam tag from being able to be used inside of a Composite Component. Therefore I recommend that the documentation of the "for" attribute be totally removed.

#### Miscellaneous VDLDoc items

- VDLDocs for "execute" attribute of f:ajax say (must evaluate to java.lang.Object) but then say "Evaluates to Collection"
- VDLDocs f:selectItem lists the new JSF 2.0 "noSelectionOption" but is not colored green to indicate "new in JSF 2.0" and the link for f:selectItem in the navigation frame needs to be orange
- VDLDocs for f:validateBean should have all of its attributes in green to indicate "new in JSF 2.0" since it is a new tag.
- VDLDocs for f:validateRegex has a typo in the description which reads "RegexpValidator" rather than "RegexValidator"
- <sup>7</sup> In spec, the "Changes between 1.2 and EDR2" section refers the reader to section 3.5.2 for the addition of "javax.faces.RegularExpressionValidator" but actually it should be section 3.5.5
- VDLDocs for h:button say that the outcome attribute is not required, but really it should be required otherwise there is no purpose of f:button -- you would end up navigating back to the current view. The whole point of f:button is to perform navigation to a different view that potentially contains view parameters. Why have a bookmarkable URL back to itself?
- <sup>2</sup> VDLDocs for h:button don't mention a disabled attribute, but the h:link one does have the disabled attribute. My guess would be that both should have this attribute?
- VDLDocs for h:outputScript and h:outputStylesheet should indicate that even though the UIOutput class implements the ValueHolder interface, the coverter and value attributes are basically ignored by the renderers, since the value attribute has no meaning. This is basically a design flaw -- a new class named UIOutputResource should have been created instead of UIOutput being reused.
- VDLDocs for h:outputScript and h:outputStylesheet should indicate that the "name" attribute is required, since section 2.6.1.3 implies that this is the case with the following resource pattern:

  [localePrefix/][libraryName/][libraryVersion/]resourceName[/resourceVersion]
- VDLDocs for h:outputScript needs to have all the possible values for the target attribute documented. I think the only valid values are "head", "body", and "form"
- VDLDocs for h:graphicImage has a dead hyperlink to "Common Algorithm for Obtaining A Resource to Render
- VDLDocs for h:selectManyCheckbox indicate orange for the collectionType and hideNoSelectionOption attributes but they should be green to indicate "new in JSF 2.0"
- <sup>7</sup> VDLDocs for h:selectManyCheckbox says that the return type must evaluate to a String, but that's not entirely true. It can also evaluate to a concrete class that implements java.util.Collection
- 7 VDLDocs for ui:param have two "name" attributes specified. The second one should be the "value" attribute

#### Should TLDDocs now be VDLDocs?

The Spec introduces this term VDLDocs (which as I said in the other email, was formerly PDLDocs), but it also refers the reader to the TLDDocs. Should we just settle on VDLDocs as the standard term throughout the Spec?

#### Typo in VDLDocs for f:event.

The VDLDocs for f:event specify a "name" attribute, but the Description column of the page talks about a "type" column (not "name"), which would be consistent with Section 3.4.3.4 of the Spec which talks about a "type" column.

Jim Driscoll verified that there is a doc bug in the VDLDocs for f:event and that the "name" attribute is actually "type"

# Accepted Changes from JCP Change Log for JSF 2.0 Rev a

The referenced spec public issue number can be found in the issue tracker at https://javaserverfaces-spec-public.dev.java.net/servlets/ProjectIssues

ID	Category	Description	Fixed in Source Code Repository of Specification	Issue
C002	Errata	Section 5.6.2.2 is out of sync with the current resolver implementation.	yes	Spec Public:848
C004	Errata	RenderKitDoc for OutcomeTarget Renderers are incorrect with respect to intended design. Refer to ChangeC006 in the footnotes section below.	yes	Spec Public:823
C007	Errata	Section JSF.11.4.7 Ordering. After the sentence "The <others></others> element must be handled as follows" add a bullet point: "The <others></others> element represents a set of application configuration resources. This set is described as the set of all application configuration resources discovered in the application minus the one currently being processed, minus the application configuration resources mentioned by name in the <ordering></ordering> section. If this set is the empty set, at the time the application configuration resources are being processed, the <others> element must be ignored."</others>		Spec Public:824
C008	Errata	taglib docs for composite:interface are missing documentation for componentType attribute.	yes	Spec Public:849
C011	Errata	Section JSF.3.6.2.1 Composite Component Metadata Specification. Add BehaviorHolderAttachedObjectTarget after iii. ActionSource2AttachedObjectTarget	yes	Spec Public:825
C012	Errata	Javadocs for ResourceHandler.createResource(String resourceId) need to me ammended to state that if there is an error in argument resourceId, null must be returned by this method.	yes	Spec Public:851
C013	Errata	PDL DOCS: f:event listener attribute clarification:Change description to: "A method expression that JSF invokes when an event occurs. That event is specified with the name attribute."	yes	Spec Public:586
C015	Errata	JIViewRoot.setBeforePhaseListeners() removed the statement that all phases including RestoreView will have their beforePhaseListeners called. Reverted to the way it was in 1.2	yes	Spec Public:826
C016	Errata	Section 2.6.2.1 Relocatable Resources: code snippet: <f:view></f:view> should be <f:view></f:view>	yes	Spec Public:565
C017	Errata	UISelectItem doesn't mention itemEscaped.	yes	Spec Public:430
C018	Errata	ViewDeclarationLanguage.retargetAttachedObjects() misses talking about Behaviors	yes	Spec Public:827

C021	Erroto	ui:insert missing existing "name" attribute, implemented,	luec II	Spec
LU21	EHala	tested, but not documented	yes	Public:667
C022	Erroto	f:valueChangeListener missing "for" attribute.	Wag	Spec
	Ellata	Implemented, tested, but not documented	yes	Public:828
0022	Changa	in facelets VDLdoc, mark f:verbatim and f:subview as	20	<u>Spec</u>
C023	Change	deprecated	no	Public:852
		Add an assertion to section 10.3.1 stating that EL expressions		
		that appear in the facelet XHTML page must appear in the		Cmaa
C024	Errata	rendered view as if they were the right hand side of the value	yes	Spec Public:829
		attribute of an <h:outputtext> at the same point in the page</h:outputtext>		Public.829
		as the EL expression		
0027	C4-	web-facelettaglibrary 2_0.xsd type incorrect for composite-		<u>Spec</u>
C027	Errata	library-name. Should be ***javae:string***	no	Public:854
C028	Errata	ui:remove VDLDoc has attribute with no name	no	<u>Spec</u>
C028	Litata	ar. remove VDLDoc has attribute with no name	110	Public:842
C020	Errata	ui:param has attribute duplicated. One of them should be	yes	<u>Spec</u>
C029	Litata	'value''	yes	Public:855
		RenderKit Docs javax.faces.CompositeFacet change "		Spec
C030	Errata	The implementation of encodeBegin(), must obtain " to be "	no	Public:843
Ш		The implementation of encodeChildren(), must obtain "		r ublic.843
		VDL docs state that composite:attribute has a target		Cnaa
C031	Errata	attribute with required=true. This attribute is not really	yes	Spec Dubling (44
		required on composite:attribute.		Public:644
C022	Errata	Mention in spec that Objects put in view scope may need to		<u>Spec</u>
C032		be Serializable	yes	Public:830
		Modify the javadoc for ResourceHandler to state that for		
		resources residing at META-		Cmaa
C033	Errata	INF/resources/ <resourceidentifier>. The</resourceidentifier>	yes	Spec Dublic: 944
		implementation is not required to support the optional		Public:844
		libraryVersion and resourceVersion segments		
		Modify table 5-10 to state that implicit object cc returns the		G.
C034	Change	current composite component, relative to the composite	yes	Spec
		component markup page in which the expression appears		Public:831
		3.6.2.1 Modify composite component metadata specification		
		to state that, within the co:interface element, the following		
C035	Errata	attributes are not available unless ProjectStage is	yes	Spec o22
		Development: displayName, expert, hidden, preferred,		Public:832
		shortDescription		
		UIComponent.restoreState() javadocs must be changed to		
C037	Errata		yes	Spec
		taken if state argument is null		Public:845

		lkypy p a p to the state of the		
C040		VDLDocs for f:metadata. Don't mention f:view. State,		Spec
	Errata	This tag must reside within the top level facelet page whose	yes	Public:856
		filename corresponds of the viewid being loaded."		r done.650
C043	Erroto	Document SEPARATOR_CHAR in section 11.1.3 where all the	WOS	Spec
	Errata	other context-params are documented	yes	Public:833
		Section 11.4.6 doesn't include ViewDeclarationLanguage,		
0044		VisitContextFactory, ExceptionHandlerFactory,		Spec
C044	Errata	PartialViewContext, TagHandlerDelegateFactory <b>as</b>	yes	Public:834
		decoratable		
		Section 10.4.1.1 specifies the use of AjaxBehaviors	T .	
C046	Errata	pushBehavior but AjaxBehaviors is an implementation	yes	Spec oac
		detail (the class exists under com package)	ľ	Public:836
~		Add "defaults" for "execute", "render" AjaxBehavior in		Spec
C047	Errata <td>vdldocs.</td> <td>yes</td> <td>Public:568</td>	vdldocs.	yes	Public:568
	L	JSP should not have f:viewParam. Facelets f:viewParam		Spec
C048	Errata	must have name attribute.	yes	Public:656
				Spec
C049	Errata	Spec section 3.2.5 is empty. Fix that	yes	Public:835
				Spec
C050	Errata	Spec for UIComponent.setParent() incomplete	yes	Public:837
	L			Spec
C054	Errata	f:event name attribute should be type.	yes	Public:639
		Section 14.4.1: Table 14-4: responseTxt should be		
		responseText. Table 14-4: Add status property; Table 14-4:		
C058	Errata	There is no "name" property. Table 14-3: reorder "status"	ves	Spec_
		values to be in chronological order. Section 14.4.1.1: Fix use		Public:642
		case.		
		Replace the last sentence in the javadoc for		
		FacesServlet.service() to say "The implementation must		
C060	Change	make it so FacesContext.release() is called within a	yes	<u>Spec</u>
	Change	finally block as late as possible in the processing for the JSF		Public:846
		related portion of this request".		
		Non-normatively document that JavaBeans PropertyEditors		
C061	Change	will be used for EL Coercion. Mention this in the context of	yes	<u>Spec</u>
001	Change	JSF converters		Public:838
				Spec
C062	Change	In 3.1.5, explicitly mention not to use view scope	yes	Public:839
		7.4.1 Clarify that, in the case of navigation actions, an empty		1 40110.037
C063	Change	string should be treated the same way as null: stay on the	yes	<u>Spec</u>
	Limite	same page.		Public:747
		Correct StateHolder.setTransient JavaDoc (specified		Spec
C064	Change	backwards)	yes	Public:840
<u></u>	Ш	Dack wards J	<u> </u>	<u>   uonc.o40</u>

C065	Change	Correct typos in Composite.tld (for pdldocs). Specifically, quotes around actionListener, method-signature	yes	<u>Spec</u>
		(spelling). Also clarify the default value "false" for "required" attribute.		Public:841
C066	Change	Specify that the Component Resource container facet must be marked transient. Specifically, the JavaDocs for	yes	Spec_
		JIViewRoot.getComponentResources should include: "Set the transient property of the facet to true."	,	Public:800
C068	Change	Modify the facelet taglib xsd so that older versions of taglibs are acceptable.	yes	Spec Public:744
C069	Change	Make sure vdldocs for f:event list event all possible event types	yes	Spec Public:712
C072	Errata	Neither applyNextHandler of DelegatingMetaTagHandler or nextHandler of TagHandler are documented.	yes	Spec Public:780
C073	Errata	Specify f:ajax execute/render id behavior in vdldocs (as outlined in Section 10.4.1.1 of the spec).	yes	Spec Public:567
C074	Errata	<pre><view-param> has no business being a child of <redirect> and should be renamed to <redirect-param>.</redirect-param></redirect></view-param></pre>	yes	Spec Public:698
C075	Errata	includeViewParams implicit navigation flag should be faces-include-view-params.	yes	Spec Public:699
C077	Errata	Event broadcasting should apply to Behaviors (not just ClientBehaviors).	yes	Spec Public:798
C078	Errata	PostAddToViewEvent delivery specification needs clarification. Clarify UIComponent.getParent and getChildren for consistency.	yes	Spec Public:805
C079	Errata	RenderKit Docs - TableRenderer:Clarification - the docs say to render the footer the same as the header which causes the problem.	yes	Spec Public:255
C080	Errata	RenderKit Docs - ButtonRenderer Encode behavior w/r/t onclick attribute - should not be passthrough attribute.	yes	Spec Public:257
C081	Errata	h:message "for" attribute is mis-specified:"for" attribute should be relative id (not clientid).	yes	Spec Public:266
C082	Errata	clarify whether expression of binding-attribute of f:xxxxListener should be evaluated on postback.	yes	Spec Public:320
C083	Errata	Option rendering, specifically when dealing with SelectItemGroups, is too generic.	yes	Spec Public:420
C084	Errata	submittedValue get/set methods underspecified	yes	Spec Public:434
C085	Errata	Current wording in renderkit docs leads to double encoding of query parameters	yes	Spec Public:436
C086	Errata	SelectManyCheckBox Clarification	yes	Spec Public:466
C087	Errata	PDL document for JSTL(Facelets) has the incorrect URI for the NameSpace.	yes	Spec Public:509

C088	Errata	API docs missing for ExceptionEventContext.	yes	Spec Public:515
C089	Errata	composite:attribute component documentation for the attribute type should be for attribute method-signature.	yes	Spec Public:524
C090	Errata	The UML Diagram for javax.faces.event is out of date.	yes	Spec Public:525
C091	Errata	Minor typo in the Interface BehaviorHolder API.	yes	Spec Public:534
C092	Errata	Two references to the itemLabelEscaped attribute.	yes	Spec Public:536
C093	Errata	Missing class description for javax.faces.event.PostValidateEvent and javax.faces.event.PreValidateEvent.	yes	Spec Public:537
C094	Errata	Section 3.7.5 typo - ClientBehavorHolder should be ClientBehaviorHolder.	yes	Spec Public:540
C095	Errata	Section 4.1.3 typo - NamingContaier should be NamingContainer.	yes	Spec Public:541
C096	Errata	API Docs: Application.publishEvent: Docs say to throw NPE if any of the arguments is null. However, sourceBaseType arg can be null.	II	Spec Public:553
C097	Errata	Facelets TLD Docs: Missing "for" attribute for "message" and "messages" tags.	yes	Spec Public:558
C099	Errata	ResourceHandler docs: Clarify that relative paths are disallowed in library names.	yes	Spec Public:577
C100	Errata	Renderkit Docs: h:link - Formatting - add paragraphs	yes	Spec Public:588
C101	Errata	Spec Section 2.5.9: Fix Grammar: "The first client behavior to provided by the JSF specification is the AjaxBehavior." should be: "The first client behavior provided by the JSF specification is the AjaxBehavior."	yes	Spec Public:590
C102	Errata	Spec Section 9.4 doesn't list all the validation tags and it lists the validateDoubleRange tag twice.	no	Spec Public:591
C103	Errata	Vdldocs and Spec section 3.6.2.1 have component:actionSource target attribute with commas as delimiters - should be "space" as delimiter.	yes	Spec Public:592
C104	Errata	Spec Section 7.4.1: getNavigationCase should return NavigationCase and not void.	yes	Spec Public:605
C105	Errata	Spec Section 10.4.1.4 says: f:validateBean should extend validateHandler. Should be ValidatorHandler.	yes	Spec Public:615
C106	Errata	Typo: Pages in the TLD docs says "JSF 2.0 Page Decraration Language". Should be "Declaration".	yes	Spec Public:617
C107	Errata	Typos: Table 14-1, 14-2, page 14-3.	yes	Spec Public:629

C108	Errata	UIData.invokeOnComponent docs need to be updated to	yes	<u>Spec</u>
		include handling of column level facets.	7 - 2	Public:632
C109	Erroto	Spec Section 3.5.6.1 needs to be corrected to state that default	r.vog	Spec_
	Errata	validators are added during tag execution time.	yes	Public:635
0110	Errata	validateBean and validateRequired tags need to be removed		Spec
C110		from the JSP PDL documentation	yes	Public:645
C111	Emoto	sf.ajax.response update element clarification needed in		<u>Spec</u>
C111	Errata	JavaScript docs.	yes	Public:646
C112	Errata	Spec Section 10.4.1.1: Clarify what happens when nesting	rvog.	<u>Spec</u>
C112	Ellata	and wrapping f:ajax tags collide.	yes	Public:652
C112	Errata	Typo: Spec Section 8.3.1: "renderkit-id" should be "render-	WOS	<u>Spec</u>
C113	Litata	kit-id" and "renderkit" should be "render-kit".	yes	Public:660
C114	Errata	Add "rendered" attribute to VDL docs for ui:component and	yes	<u>Spec</u>
C114	Errata	ui:fragment.	yes	Public:661
C115	Errata	JavaDocs for UIComponent.processValidators is incomplete.	yes	<u>Spec</u>
	Litata	It should mention popComponentFromEL.	y C3	Public:664
C116	Errata	Dead link in VDL docs.	yes	<u>Spec</u>
	Dirata		ľ	Public:666
C117	Errata	Spec Section 2.5.2.4: Standard messages for LengthValidator	yes	<u>Spec</u>
	Dirata	are confusing.	y e s	Public:668
C118	Ellata	Spec/pdldocs don't say what the default is for "target" in	yes	<u>Spec</u>
C110		h:outputScript.	y C3	Public:673
C110	Errata	partial-view-context-factory is only mentioned in the schema	yes	Spec_
		part of the spec. Houls be added to Spec Section 13.4.2.	yes	Public:705
C120	Errata	Specification edits needed - see: <u>here</u>	no	<u>Spec</u>
C120	Errata	1	ПО	Public:714
		Гуро - Spec Section 7.5.2: "ViewHanlder" should be		
C121	Errata II	"ViewHandler"; "renderView" and "restoreView" methods	yes	Spec_
		should call "ViewDeclarationLanguage.renderView" and	y CS	Public:729
		"ViewDeclarationLanguage.restoreView".		
		Spec Section 2.6.1.3: Specify that a libraryName or		
		resourceName contains only XML NameChar, but not a		
C122	Errata	colon; a libraryName or resourceName does not match the	lyes	Spec 740
		regex "[0-9]+(_[0-9]+)* or [A-Za-z]{2}(_[A-Za-z]{2}(_[A-Za-z]{2}(_[A-Za-z]{2}(_[A-Za-z]{2}(_[A-Za-z]{2}(_[A-Za-z](-[		Public:740
		Za-z +)*?"		
0100	F 4			Spec
C123	Errata	Typos in PDLDocs for ui:repeat	yes	Public:743
0124	Emata	Remove "partial-traversal" application element from the spec	l.v.a.a	Spec
C124	Errata	as it does not exist in the schema.	yes	Public:767
		as it does not exist in the schema.	<u>  [                                   </u>	Public: /6/

C125	Errata	Add mssing ID attributes to schema for: faces-config- orderingType,faces-config-orderingType,faces- config-absoluteOrderingType,faces-config-default- valueType,faces-config-from-view-idType,faces-config- client-behavior-rendererType,faces-config- behaviorType,faces-config-value-classType,faces-config- rendererType	yes	Spec Public:768
C126	Errata	UIInput JavaDocs: Specify the handling of conversion failures.	yes	Spec Public:775
C127	Errata	EditableValueHodler JavaDocs: Missing "@Since 2.0" for "resetValue" method.	yes	Spec Public:779
C128	Errata	VDL documentation for f:selectItem references the "escape" attribute. It should be "itemEscaped".	yes	Spec Public:788
C129	Errata	Specify description for "f:param" "disabled" attribute.	yes	Spec Public:794
C130	Errata	Simplify PostRestoreStateEvent delivery requirements.	yes	Spec Public:806

## 2.2 Changes between 1.2 Final and 2.0 Final

This section gives a change-by-change accounting of the modifications to the spec since the draft listed in the title of this section.

## Section 2.1 "Request Processing Lifecycle Scenarios"

Modified to define and explain resource requests and responses.

## Section 2.2 "Standard Request Processing Lifecycle Phases"

Specify how and when the currentPhaseId property of the current FacesContext must be updated.

#### Section 2.2.1 "Restore View"

Modified to indicate that the PostAddToViewEvent event must be sent after the view was created. Also specify that if the VDL is Facelets, the tree must be fully constructed before exiting Restore View.

Change how the "binding" attribute is handled. In the case of a programmatically created view, manually traverse the tree and send each node the AfterRestoreViewEvent. In the case of a normally restored tree, the "binding" attribute is handled by UIViewRoot.processRestoreState(), which is already called from StateManager.restoreView().

Modify the non-faces-request case to include view parameter processing.

#### Section 2.2.2 "Apply Request Values"

Specified additional behavior to recognize partial requests and to perform partial processing.

## Section 2.2.2.1 "Apply Request Values Partial Processing"

Specified behavior for partial processing.

#### Section 2.2.3 "Process Validations"

Specified additional behavior to recognize partial requests and to perform partial processing.

#### Section 2.2.3.1 "Partial Validations Partial Processing"

Specified behavior for partial processing.

#### Section 2.2.4 "Update Model Values"

Specified additional behavior to recognize partial requests and to perform partial processing.

## Section 2.2.4.1 "Update Model Values Partial Processing"

Specified behavior for partial processing.

## Section 2.2.6 "Render Response"

Generalized to remove JSP specific language.

Added the requirement for (partial requests) to prevent writing to the response at the start of this phase (to prevent content from being written outside f:view)

#### Section 2.5.2.4 "Localized Application Messages"

Added message key for Bean Validation.

#### Section 2.5.4 "Resource Handling"

Add non-normative section traversing this feature.

#### Section 2.5.5 "View Parameters"

Add non-normative section traversing this feature.

## Section 2.5.6 "Bookmarkability"

Add non-normative section traversing this feature.

#### Section 2.5.7 "JSR 303 Bean Validation"

Add non-normative section traversing this feature.

## Section 2.5.8 "Ajax"

Add non-normative section traversing this feature.

#### Section 2.5.9 "Component Behaviors"

Add non-normative section traversing this feature.

#### New Section 2.6 "Resource Handling"

This section is the starting point for the specification of the Resource Handler facility, which is also specified in the JavaDocs and the Standard RenderKit Docs.

## New Section 2.6.2 "Rendering Resources"

This section briefly talks about how resources (such as images, stylesheets and scripts) use the resource handling mechanism.

#### New Section 2.6.2.1 "Relocatable Resources"

This section outlines the mechanism that script and stylesheet resources use to render themselves in a different location (with respect to tag or component placement in the view).

## New Section 2.6.2.2 "Resource Rendering Using Annotations"

This section describes the use of an annotation to mark that a component requires a resource.

## Section 3.1.8 "Component Tree Navigation"

Added descriptions for UIComponent.getCurrentComponent and UIComponent.getCurrentCompositeComponent. Added descriptions for visitTree().

## Section 3.1.10 "Managing Component Behavior"

Described additional method implementations of the BehaviorHolder interface.

## Section 3.1.11 "Generic Attributes"

Described additional responsibilities for Map get() method if the component instance is a composite component.

## Section 3.1.11.1 "Special Attributes"

Describe UIComponent contants that are used in attribute Map(s).

#### Section 3.1.13 "Component Specialization Methods"

Mentioned the default behavior of UIComponentBasse encodeChildren if no associated renderer. Mentioned encodeBegin() must publish PreRenderComponentEvent.

## Section 3.1.14 "Lifecycle Management Methods"

Added pointers to pushComponentToEL() popComponentFromEL() in support of "component" implicit object.

## Section 3.1.15 "Utility Methods"

Added UIComponent utility method getResourceBundleMap().

#### Section 3.2.6.1 "Properties"

Mentioned ResourceDependency/ResourceDependencies lookup for ValueHolder setConverter method.

#### Section 3.2.7.2 "Methods"

Mentioned ResourceDependency/ResourceDependencies lookup for EditableValueHolder addValidator method...

#### Section 3.2.8 "SystemEventListenerHolder"

Added section describing this new behavioral interface.

#### Section 3.3.2 "Converter"

Added verbage about Resource annotations attached to Converters.

#### Section 3.4.1 "Overview"

Updated UML diagram of event package

Moved existing event content to be in new subsection: Section 3.4.2 "Application Events", and created a new subsection Section 3.4.3 "System Events"

## Section 3.4.2.6 "Event Broadcasting"

Clarification made: throwing an AbortProcessingException tells an implementation that no further broadcast of the current event occurs. Does not affect future events.

#### Section 3.4.3.1 "Event Classes"

Added descriptions for PostConstructApplicationEvent and PreDestroyApplicationEvent.

## Section 3.4.3.4 "Declarative Listener Registration"

New section for declarative events.

## Section 3.4.3.5 "Listener Registration By Annotation"

Added verbiage about ListenerFor and ListenersFor annotations.

#### Section 3.5.2 "Validator Classes"

Added verbage about Resource annotations attached to Validators.

#### Section 3.5.2 "Validator Classes"

Add "javax.faces.RegularExpressionValidator" standard validator

#### Section 3.5.2 "Validator Classes"

Added validaor requirements with respect to dealing with null or empty values.

## Section 3.5.3 "Validation Registration"

Added default validator registration requirements.

#### Section 3.5.5 "Standard Validator Implementations"

Added requirements for BeanValidator and RequiredValidator.

#### Section 3.5.6 "Bean Validation Integration"

Bean Validation integration.

## Section 3.7 "Component Behavior Model"

Section describes adding behavior to the component model.

#### Section 4.1.19.2 "Properties"

Specify the viewMap property on UIViewRoot.

#### Section 4.1.19.3 "Methods"

Specify new methods on UIViewRoot for handling resources for the view.

## Section 4.1.19.4 "Events"

Added UIViewRoot getPhaseListeners().

#### Section 4.1.19.5 "Partial Processing"

Specify additional behavior for UIViewRoot methods to faciliate partial processing.

#### Section 4.2.1.2 "Methods"

Specify iterator() method for DataModel.

#### Section 3.6 "Composite User Interface Components"

New section specifying composite components.

## Section 5.2.1 "MethodExpression Syntax and Semantics"

Modify content relating to managed-bean-scope to include "view" scope.

#### Section 5.4.2 "Managed Bean Lifecycle Annotations"

Modify @PostConstruct to state that an exception thrown during the @PostConstruct must cause a log message to be logged.

Modify content to clarify when @PreDestroy must be called in the case of view scoped managed beans.

# Section 5.6.1.1 "Faces Implicit Object ELResolver For JSP" and Section 5.6.2.1 "Implicit Object ELResolver for Facelets and Programmatic Access"

Specify how the new implicit object "resource" must be handled by the Implicit Object ELResolver.

Specify how viewScope, component, and cc are resolved.

#### Section 5.6.1.2 "ManagedBean ELResolver"

Modify setValue() to allow for atomic lazy creation. This eliminates the need to do a get() before doing a set().

## Section 5.6.2.1 "Implicit Object ELResolver for Facelets and Programmatic Access"

Add a new implicit object: "resource". This allows easily encoding resources into markup using EL expressions

Corrected behavior of getType with respect to "requestScope", "sessionScope", or "applicationScope" - should return null, not Object.class.

## Section 5.6.2.5 "Resource ELResolver"

This section specifies the behavior of the Resource EL Resolver

## Section 5.6.2.2 "Composite Component Attributes ELResolver"

New ELResolver that ensures that #{cc.attrs} resolves to a special Map.

#### Section 5.6.2.9 "ScopedAttribute ELResolver"

Specify that setPropertyResolved(true) is called in all cases.

#### Section 6.1.2 "Attributes"

Add new section after 6.1.1 documenting the new Map returned from FacesContext.getAttributes().

## Section 6.1.8 "ResponseStream and ResponseWriter"

Add FacesContext enableResponseWriting method.

#### Section 6.1.10 "Partial Processing Methods"

Specify the FacesContext contants and methods that facilitate partial request processing.

#### Section 6.1.11 "Partial View Context"

Specify this class is used to facilitate partial view processing and partial view rendering.

## Section 6.1.12 "Access To The Current FacesContext Instance"

Specify how this method must behave during application startup time. Corrected access keyword for Faces Context.set Current Instance() to be protected instead of public.

#### Section 6.1.13 "CurrentPhaseId"

New property to access the current phase.

#### Section 6.2 "ExceptionHandler"

New property to access the ExceptionHandler for this request.

#### Section 6.7 "ExceptionHandlerFactory"

New factory for ExceptionHandler instances.

#### Section 6.8 "ExternalContextFactory"

New factory for ExternalContext.

#### Section 7.1.9 "ProjectStage Property"

This section documents the new ProjectStage property. This is similar in use to the RAILS\_ENV environment variable from the Ruby on Rails framework.

## Section 7.1.14 "System Event Methods"

New section describing system events.

#### Section 7.4.2 "Default NavigationHandler Algorithm"

Specify how to handle implicit navigation.

Specify how to handle conditional navigation

Require that context.getFlash().setRedirect(true) is called if the navigation is a redirect.

Specify that an informative message must be rendered in the page if there is no outcome match and ProjectStage is not Production.

Special handling for view parameters and redirect.

#### Section 7.6.1 "Overview"

In createView(), if the VDL is Facelets, make sure the view is fully populated before returning.

#### Section 7.6.2 "Default ViewHandler Implementation"

Move the viewId derivation algorithm to be inside of the new ViewHandler.deriveViewId() method and specify it to deal with the new DEFAULT\_SUFFIX definition.

Modify getActionURL() to remove the use of DEFAULT\_SUFFIX and instead take a simpler implementation.

Refactored VDL specific logic into new ViewDeclarationLanguage class.

#### Section 7.7 "ViewDeclarationLanguage"

New section which coveres how Facelets and JSP are handled via the ViewDeclarationLanguage class.

#### Section 8.1 "RenderKit"

New methods on RenderKit: getComponentFamilies() and getRendererTypes().

#### Section 8.2 "Renderer"

Mentioned the ListenerFor annotation.

## Section 8.3 "ClientBehaviorRenderer"

Renderer for component Behavior.

#### Section 9.4.3 "<f:convertDateTime>"

Extends ConverterELTag, not ConverterTag.

#### Section 9.4.4 "<f:convertNumber>"

Extends ConverterELTag, not ConverterTag

## Section 9.4.14 "<f:validateDoubleRange>"

Extends ValidatorELTag, not ValidatorTag

## Section 9.4.16 "<f:validateRegex>"

New standard validator

## Section 9.4.17 "<f:validateLongRange>"

Extends ValidatorELTag, not ValidatorTag

#### Section 9.4.21 "<f:view>"

Extends UIComponentELTag, not UIComponentBodyTag

## Section "Facelets and its use in Web Applications"

New chapter insterted after Chapter 9, titled, "Integration with Facelets". This implies increasing the remaining chapter numbers by one.

#### Section 10.4.1.1 "<f:ajax>"

Declarative Ajax tag.

Section "Override default Ajax action. "button1" is associated with the Ajax "execute='cancel" action:"

Bean Validation tag.

## Section 10.4.1.5 "<f:validateRequired>"

Bean Validation tag.

#### Section 11.1.3 "Application Configuration Parameters"

New javax.faces.PROJECT\_STAGE ServletContext init param.

 $New \verb| javax.faces.INTERPRET_EMPTY_STRING_SUBMITTED_VALUES_AS_NULL | ServletContext | init | param. \\$ 

New javax.faces.DISABLE FACES VDL VIEWHANDLER ServletContext init param.

Modify javax.faces.DEFAULT\_SUFFIX init param, add javax.faces.FACELETS\_DEFAULT\_SUFFIX, javax.faces.FACELETS\_VIEW\_MAPPINGS init params.

New javax.faces.VALIDATE EMPTY FIELDS ServletContext init param.

New javax.faces.PARTIAL STATE SAVING ServletContext init param

New javax.faces.FULL STATE SAVING VIEW IDS servlet context init param.

Explicitly ignore "/WEB-INF/faces-config.xml" in javax.faces.CONFIG FILES, if present.

## Section 11.4.2 "Application Startup Behavior"

Change rules to support ordering of configuration resources.

## Section 11.4.6 "Configuration Impact on JSF Runtime"

Specify requirements for handling resource-handler elements within the application configuration resources.

Specify requirements for handling faces-lifecycle-listener elements within the application configuration resources.

Declare exception-handler-factory.

Declare discovery-handler-factory.

Declare view-declaration-language-factory.

#### Section 11.4.7 "Delegating Implementation Support"

List decoratable artifacts.

## Section 11.4.8 "Ordering of Artifacts"

Define the rules for ordering of configuratino resources.

## Section 11.5 "Annotations that correspond to and may take the place of entries in the Application Configuration Resources"

New section detailing new annotations.

#### Section 12.2 "PhaseEvent"

Statement should read: encapsulated by FacesContext...

#### Chapter 13 "Ajax Integration

New chapter describing how Ajax will integrate with JavaServer Faces.

## Section 13.1 "JavaScript Resource"

This section describes the standard Ajax JavaScript resource that will be used in JavaServer Faces.

#### Section 13.1.1 "JavaScript Resource Loading"

This section describes how the Ajax resource will leverage the resource loading feature.

#### Section 13.1.1.1 "The Annotation Approach"

This section mentions the use of the resource annotation to specify that a component or renderer requires the Ajax ressource.

## Section 13.1.1.2 "The Resource API Approach"

Component authors can also specify that a custom component or renderer requires the Ajax resource by using the resource APIs.

#### Section 13.1.1.3 "The Page D eclaration Language Approach"

Page authors can make the Ajax resource available through the standard resource tags.

## Section 13.2 "JavaScript Namespacing"

This section discusses the JavaScript namespacing requirements for the Ajax resource to avoid collisions with other JavaScript libraries.

## Section 13.3 "Ajax Interaction"

This section describes the JavaScript functions that will be available to allow clients to perform Ajax interactions with JavaServer Faces.

## Section 13.3.1 "Sending an Ajax Request"

This section describes the process of sending an Ajax request to the server.

#### Section 13.3.2 "Ajax Request Queueing"

Higher level requirements about queueing Ajax requests before they are sent.

## Section 13.3.3 "Request Callback Function"

Describes the functionality when a response comes back from the server.

## Section 13.3.4 "Receiving The Ajax Response"

Describes the requirements of javax.faces.Ajax.ajaxResponse - the function that gets called from the Ajax request callback function.

#### Section 13.3.5 "Monitoring Events On The Client"

Describes the JavaScript functions used to register event and error callback functions that will be notified when events and errors occur.

### Section 13.3.5.1 "Monitoring Events For An Ajax Request"

Details about specifying the "onevent" attribute.

#### Section 13.3.5.2 "Monitoring Events For All Ajax Requests"

Specifics about the jsf.ajax.addOnEvent function.

#### Section 13.3.5.3 "Sending Events"

Details about sending client side events.

#### Section 13.3.6 "Handling Errors On the Client"

Specifics about the JavaScript functions to use for handling errors on the client.

#### Section 13.3.6.1 "Handling Errors For An Ajax Request"

Details about specifying "onerror" attribute.

#### Section 13.3.6.2 "Handling Errors For All Ajax Requests"

Details about jsf.ajax.addOnError function.

#### Section 13.3.6.3 "Signaling Errors"

Specifics about signaling client side errors.

#### Section 13.3.7 "Handling Errors On The Server"

Specifics about exception handling on the server for Ajax requests.

#### Section 13.4 "Partial View Traversal"

This section provides a summary of how Faces can process one or more components in a view - know as partial processing.

## Section 13.4.1 "Partial Traversal Strategy"

This section provides a summary of how frameworks can plug in strategies for performing partial view processing and partial view rendering.

#### Section 13.4.2 "Partial View Processing"

This section describes how one or more components can be processed in the "execute" portion of the request processing lifecycle.

#### Section 13.4.3 "Partial View Rendering"

This section describes how one or more components can be processed in the "render" portion of the request processing lifecycle.

## Section 13.4.4 "Sending The Response to The Client"

Describes the server side responsibilities for preparing and sending the response markup back to the client.

## Section 13.4.4.1 "Writing The Partial Response"

Describes the PartialResponseWriter requirements.

#### Chapter 14 "JavaScript API

New Chapter - JavaScript API for JSF 2.0

#### Section 14.1 "Collecting and Encoding View State"

Describes the JavaScript function that can be used to return encoded state for a given form.

#### Section 14.1.1 "Use Case"

Simple example of using the jsf.getViewState function.

## Section 14.2 "Initiating an Ajax Request"

Describes the JavaScript function used to send Ajax requests.

#### Section 14.2.1 "Usage"

jsf.ajax.request function syntax and arguments.

#### Section 14.2.3 "Default Values"

Default values for the "execute" and "render" arguments.

#### Section 14.2.4 "Request Sending Specifics"

Implementation requirements for the jsf.ajax.requust function.

## Section 14.2.5 "Use Case"

Simple example of the request function.

## Section 14.5 "Determining An Application's Project Stage"

This section summarizes the implementation requirements for the jsf.ajax.response function.

## Section 14.4 "Registering Callback Functions"

This section describes the functions that can be used to register callback functions that will be notified when events and errors occur.

## Section 14.4.1 "Request/Response Event Handling"

Describes the specifics of using the JavaScript API to register event handling callback functions.

#### Section 14.4.1.1 "Use Case"

Simple example of jsf.ajax.addOnEvent function.

## Section 14.4.2 "Error Handling"

Describes the specifics of using the JavaScript API to register error handling callback functions.

#### Section 14.4.2.1 "Use Case"

Simple example of jsf.ajax.addOnError function.

## Section 14.5 "Determining An Application's Project Stage"

Describes the function used to determine an application's project stage.

#### Section 14.5.1 "Use Case"

Simple example of jsf.getProjectStage function.

#### Section 14.6 "Script Chaining"

Describes the jsf.util.chain function that can be used to chain function calls.

#### Javadoc XML Schema section

Add the resource-handler element.

Add the faces-lifecycle-listener element and its children.

## Section 1.3 "XML Schema Definition for Composite Components"

New section - the layout for the Ajax response.

## Standard HTML RenderKit specification

component-family: javax.faces.Graphic renderer-type: javax.faces.Image

Spec for what to do if "name", "library" or "target" attributes are present

component-family: javax.faces.Output renderer-type: javax.faces.Body

This is a new Renderer in the standard-html-renderkit

component-family: javax.faces.Output renderer-type: javax.faces.Head

This is a new Renderer in the standard-html-renderkit

component-family: javax.faces.Output renderer-type: javax.faces.resource.Script

This is a new Renderer in the standard-html-renderkit

component-family: javax.faces.Output renderer-type: javax.faces.resource.Stylesheet

This is a new Renderer in the standard-html-renderkit

#### General Changes

The numbers in the text below refer to issue numbers in the issue tracker found at <a href="https://javaserverfaces-spec-public.dev.java.net/servlets/ProjectIssues">https://javaserverfaces-spec-public.dev.java.net/servlets/ProjectIssues</a>.

- 7 100 New methods on RenderKit: getComponentFamilies() and getRendererTypes().
- <sup>2</sup> 170 Allow commandButton to have f:param children.

- <sup>7</sup> 175 Non-normatively clarify that the value of the "src" attribute will have the context-root prepended to it if the value starts with "/".
- ? 199 Spec updates to clarify commandLink.
- 201 Clean up convertNumber locale attribute to match with convertDateTime locale attribute.
- 226 Require that SelectOneListBox and all similar renderers set "" if no request parameter can be found for the component instance.
- 228 add selectedClass and unselectedClass to selectManyCheckbox
- 232 Make javax.faces.model.DataModel implement Iterable.
- <sup>2</sup> 259 For selectOneRadio and selectManyCheckbox, normatively require the "style" and "border" elements to end up on the respective attributes on the rendered "table".
- <sup>7</sup> 310 Add context-param for setting the default timezone of DateTimeConverter instances
- 311 Make the documentation in the spec prose document and the javadocs for the "first" property of UIData be consistent. In both cases, the value returned is relative to "zero", not "one".
- 317 Make it so you if you try to do setValue on a managedBean that is not yet instantiated, it gets automatically instantiated first.
- <sup>2</sup> 331 add getPhaseListeners() to UIViewRoot.
- <sup>2</sup> 361 Section 3.1.5, fix missed ValueBinding to ValueExpression change.

## 2.3 Changes Between 1.1 and 1.2

#### Unified Expression Language (EL)

Previous versions of the JavaServer Faces included an innovative, EL tailored to the needs of Faces. The main emphasis of this version of the Faces spec, and also the focus of the JSP spec corresponding to it, is to take those innovations and expose them to JSP page authors by creating a Unified EL that leverages the combined power of the Faces and JSP ELs. The Faces EL would then be deprecated, and the deprecated implementation would be written in terms of the Unified EL to preserve backwards compatability.

## 2.3.0.1 Guide to Deprecated Methods Relating to the Unified EL and their Corresponding Replacements

#### The following classes and methods have been deprecated:

- ? javax.faces.el.EvaluationException
  - replaced by: javax.el.ELException
- ? javax.faces.el.MethodBinding
  - replaced by: javax.el.MethodExpression
- javax.faces.el.MethodNotFoundException
  - replaced by: javax.el.MethodNotFoundException
- ? javax.faces.el.PropertyNotFoundException
  - replaced by: javax.el.PropertyNotFoundException
- ? javax.faces.el.PropertyResolver
  - replaced by: javax.el.ELResolver
- ? javax.faces.el.ReferenceSyntaxException

- replaced by: javax.el.ELException
- javax.faces.el.ValueBinding
  - replaced by: javax.el.ValueExpression
- ? javax.faces.el.VariableResolver
  - replaced by: javax.el.ELResolver
- javax.faces.application.Application.createComponent(ValueBinding
   componentBinding, FacesContext context, String componentType)
  - replaced by: javax.faces.application.Application.createComponent(ValueExpression componentExpression, FacesContext context, String componentType)
- ? javax.faces.application.Application.createMethodBinding
  - replaced by: javax.faces.application.Application.createMethodExpression
- ? javax.faces.application.Application.createValueBinding
  - replaced by calling: javax.faces.application.Application.getExpressionFactory then ExpressionFactory.createValueExpression
  - see Javadoc for javax.faces.application.Application.createValueBinding
- ? javax.faces.application.Application.getPropertyResolver
  - replaced by: javax.faces.application.Application.getELResolver
- ? javax.faces.application.Application.setPropertyResolver
  - see Javadoc for javax.faces.application.Application.setPropertyResolver
- ? javax.faces.application.Application.getVariableResolver
  - replaced by: javax.faces.application.Application.getELResolver
- ? javax.faces.application.Application.setVariableResolver
  - see Javadoc for javax.faces.application.Application.setVariableResolver
- ? javax.faces.component.ActionSource.getAction
  - replaced by: javax.faces.component.ActionSource2.getActionExpression
- ? javax.faces.component.ActionSource.setAction
  - replaced by: javax.faces.component.ActionSource2.setActionExpression
- ? javax.faces.component.ActionSource.getActionListener
  - replaced by: javax.faces.component.ActionSource.getActionListeners
  - see Javadoc for javax.faces.component.ActionSource.getActionListener
- ? javax.faces.component.ActionSource.setActionListener
  - replaced by: javax.faces.component.ActionSource.addActionListener
- javax.faces.component.EditableValueHolder.getValidator
  - replaced by: javax.faces.component.EditableValueHolder.getValidators
  - see Javadoc for: javax.faces.component.EditableValueHolder.getValidator
- ? javax.faces.component.EditableValueHolder.setValidator
  - replaced by: javax.faces.component.EditableValueHolder.addValidator
  - see Javadoc for: javax.faces.component.EditableValueHolder.setValidator
- javax.faces.component.EditableValueHolder.getValueChangeListener
  - replaced by: javax.faces.component.EditableValueHolder.getValueChangeListeners
  - see Javadoc for: javax.faces.component.EditableValueHolder.getValueChangeListener
- javax.faces.component.EditableValueHolder.setValueChangeListener
  - replaced by: javax.faces.component.EditableValueHolder.addValueChangeListener
  - see Javadoc for: javax.faces.component.EditableValueHolder.setValueChangeListener

- ? javax.faces.component.UICommand.getAction
  - replaced by: javax.faces.component.UICommand.getActionExpression
- ? javax.faces.component.UICommand.setAction
  - replaced by: javax.faces.component.UICommand.setActionExpression
- javax.faces.component.UICommand.getActionListener
  - replaced by: javax.faces.component.UICommand.getActionListeners
  - see Javadoc for: javax.faces.component.UICommand.getActionListener
- javax.faces.component.UICommand.setActionListener
  - replaced by: javax.faces.component.UICommand.addActionListener
  - see Javadoc for: javax.faces.component.UICommand.setActionListener
- ? javax.faces.component.UIComponentBase.getValueBinding
  - replaced by: javax.faces.component.UIComponentBase.getValueExpression
- ? javax.faces.component.UIComponentBase.setValueBinding
  - replaced by: javax.faces.component.UIComponentBase.setValueExpression
- ? javax.faces.component.UIComponent.getValueBinding
  - replaced by: javax.faces.component.UIComponent.getValueExpression
- ? javax.faces.component.UIComponent.setValueBinding
  - replaced by: javax.faces.component.UIComponent.setValueExpression
- javax.faces.component.UIData.setValueBinding
  - replaced by: javax.faces.component.UIData.setValueExpression
- ? javax.faces.component.UIGraphic.getValueBinding
  - replaced by: javax.faces.component.UIGraphic.getValueExpression
- javax.faces.component.UIGraphic.setValueBinding
  - replaced by: javax.faces.component.UIGraphic.setValueExpression
- ? javax.faces.component.UIInput.getValidator
  - replaced by: javax.faces.component.UIInput.getValidators
  - see Javadoc for: javax.faces.component.UIInput.getValidator
- ? javax.faces.component.UIInput.setValidator
  - replaced by: javax.faces.component.UIInput.addValidator
  - see Javadoc for: javax.faces.component.UIInput.setValidator
- javax.faces.component.UIInput.setValueChangeListener
  - replaced by: javax.faces.component.UIInput.addValueChangeListener
  - see Javadoc for: javax.faces.component.UIInput.setValueChangeListener
- javax.faces.component.UISelectBoolean.getValueBinding
  - replaced by: javax.faces.component.UISelectBoolean.getValueExpression
- ? javax.faces.component.UISelectBoolean.setValueBinding
  - replaced by: javax.faces.component.UISelectBoolean.setValueExpression
- javax.faces.component.UISelectMany.getValueBinding
  - replaced by: javax.faces.component.UISelectMany.getValueExpression
- ? javax.faces.component.UISelectMany.setValueBinding
  - replaced by: javax.faces.component.UISelectMany.setValueExpression

#### New Methods not replacing a Deprecated methods:

javax.faces.component.UIViewRoot.getBeforePhaseListener

- javax.faces.component.UIViewRoot.setBeforePhaseListener
- javax.faces.component.UIViewRoot.getAfterPhaseListener
- ? javax.faces.component.UIViewRoot.setAfterPhaseListener

## Guide to Deprecated Methods Relating to State Management and their Corresponding Replacements

#### The following classes and methods have been deprecated:

- ? javax.faces.application.StateManager.SerializedView
  - replaced by java.lang.Object that implements java.io.Serializable
- javax.faces.application.StateManager.saveSerializedView
  - replaced by javax.faces.application.StateManager.saveView
- javax.faces.application.StateManager.getTreeStructureToSave
  - The separation between tree structure and component state is now a recommended implementation detail.
- ; javax.faces.application.StateManager.getComponentStateToSave
  - 7 The separation between tree structure and component state is now a recommended implementation detail.
- p javax.faces.application.StateManager.writeState that takes a SerializedView
  - replaced by javax.faces.application.StateManager.writeState that takes a java.lang.Object that implements Serializable.
- ? javax.faces.application.StateManager.restoreTreeStructure
  - The separation between tree structure and component state is now a recommended implementation detail.
- ? javax.faces.application.StateManager.restoreComponentState
  - The separation between tree structure and component state is now a recommended implementation detail.
- javax.faces.render.ResponseStateManager.writeState that takes a javax.faces.application.StateManager.SerializedView
  - Replaced by javax.faces.render.ResponseStateManager.writeState that takes a java.lang.Object that implements java.io.Serializable.
- javax.faces.render.ResponseStateManager.getTreeStructureToRestore
  - The separation between tree structure and component state is now a recommended implementation detail. Semantically has been replaced by javax.faces.render.ResponseStateManager.getState.
- javax.faces.render.ResponseStateManager.getComponentStateToRestore
  - The separation between tree structure and component state is now a recommended implementation detail. Semantically has been replaced by javax.faces.render.ResponseStateManager.getState.

#### JavaServer Faces 1.2 Backwards Compatibility

- Faces 1.2 is backwards compatible with Faces 1.1. This means that a web-application that was developed to run with Faces 1.1 won't require any modification when run with Faces 1.2 except in the cases described in the following section.
- Note that Faces is a part of the Java EE platform as of Faces 1.2. A web application therefore does not need to bundle a Faces implementation anymore when it runs on a web container that is Java EE technology compliant. Should a Faces implementation be bundled with a web-application, it will simply be ignored as the Faces implementation provided by the platform always takes precedence.
- The JSP aspects of backwards compatability are described in the JSP specification in the Preface, in the section titled "Backwards Compatability with JSP 2.0".

#### Breakages in Backwards Compatability

- In Faces 1.1 you could override implicit objects in your custom resolvers. For example, for the following expression: \${param['x']} you could change the meaning of param in your custom VariableResolver. In Faces 1.2, implicit objects are always recognized so param will always mean a map of parameters. See Section 5.3 "The Managed Bean Facility"
- In Faces 1.1, any custom resolvers that do not honor the "decorator" pattern that is, delegate to their parent resolver, will still work in Faces 1.2 with the following clarification: those resolvers would operate independently with regards to other resolvers in the chain. See Section 5.6.1 "Faces ELResolver for JSP Pages".
- In Faces 1.1 it was valid to call setVariableResolver() or setPropertyResolver() on the Application at any point in the application's lifetime. This allowed for the application to be in an indeterminate state. In Faces 1.2, neither of these methods may be called after the application has served any requests.
- ? In Faces 1.1, if a view couldn't be restored due to session expiration, we'd create a new one and go to render response. In 1.2, this is not the case. We now throw a ViewExpiredException. 1.1-based applications may rely on the old behavior to forward to a login page when a session expired. 1.2 circumvents this.

#### General changes

The numbers in the text below refer to issue numbers in the issue tracker found at <a href="https://javaserverfaces-spec-public.dev.java.net/servlets/ProjectIssues">https://javaserverfaces-spec-public.dev.java.net/servlets/ProjectIssues</a>.

- <sup>2</sup> 2 Clarify that for client side state saving, the state should be encrypted for security.
- <sup>7</sup> 3 Clarify the specification with respect to constraint violations for tags in the Core Tag Library.
- <sup>?</sup> 4 Added headerClass and footerClass attributes at the "h:column" level. Please see Section 8.6 "Standard HTML RenderKit Implementation" for more details.
- <sup>2</sup> 5 Clarified the use of a string literal for the "action" attribute on ActionSource components.
- <sup>2</sup> 6 Introduced a new optional "label" attribute for input components that will provide an association between a component, and the message that the component (indirectly) produced. Please refer to Section 8.6 "Standard HTML RenderKit Implementation" and Section 2.5.2.4 "Localized Application Messages" for more details.
- 8 Made UViewRoot a source of PhaseEvent(s) for all phases of the request processing lifecycle except RestoreView. Provided additional "before" and "after" phase listener attributes for the <f:view> tag. Please see Section 4.1.19 "UIViewRoot" for more details.
- 9 Clarified the behavior of PhaseListener implementations in the following way: they must guarantee that if "beforePhase()" is called, then "afterPhase()" must also be called, regardless of any thrown exceptions. Please see Section 12.3 "PhaseListener" for more specifics.
- <sup>2</sup> 11 Provide a unique window identifier (in addition to the "viewid") to accommodate applications that have mutiple instances of the same view, but perhaps in different browser windows or frames.
- <sup>2</sup> 13 Specified "by type" converter registration for BigDecimal and BigInteger.
- <sup>?</sup> 15 Enhanced the usage of the "Decorator Pattern" for ViewHandler, StateManager and ResponseWriter classes by providing abstract wrapper classes to make it easier to override a subset of the total methods for those classes. Please see Section 11.4.7 "Delegating Implementation Support" for more details.
- 16 Provided additional I18n attributes "dir and "lang" for the tags: <h:outputFext>, <h:outputFormat>, <h:messages>, <h:message>. Please see Section 8.6 "Standard HTML RenderKit Implementation" for descriptions of these components.
- <sup>7</sup> 17 Introduced a new optional "layout" attribute on the "PanelGroup" component that controls the rendering of either a "div" or "span" HTML element. Please see Section 8.6 "Standard HTML RenderKit Implementation" for more details.
- <sup>2</sup> 18 When a resource lookup is done on the java.util.Map (loaded from <f:loadBundle>) using a key, and the key is not found in the Map, return the literal string ???KEY??? where KEY is the key being looked up in the Map (instead of throwing a MissingResourceException). Throw a JspException if the named bundle identified by <f:loadBundle> does not exist. Please see Section 9.4.7 "<f:loadBundle>".

- <sup>2</sup> 20 Specify that the event queue should be cleared after each phase (except RestoreViewPhase and RenderResponse) if "responseComplete" or "renderResponse" has been set on the FacesContext.
- 21 Provided an additional "binding" attribute for the core Converter, Listener and Validator tags that would be used as a ValueExpression to alternatively create the Converter, Listener or Validator instance. Please see Section 9.4 "JSF Core Tag Library" for more details.
- 27 <h:messages> now renders HTML list elements ("","") if the "layout" attribute is "list" or the "layout" attribute is not specified. If the "layout" is "table", an HTML "table" element is rendered instead of an outer "span". Please see Section 8.6 "Standard HTML RenderKit Implementation" for more details.
- <sup>2</sup> 29 Allow the use of user-defined "onclick" Javascript on CommandLink.
- <sup>2</sup> 30 Make the "commandButton" "image" attribute render the same as the "graphicImage" "img" attribute for consistency. Please see Section 8.6 "Standard HTML RenderKit Implementation" for more information.
- <sup>2</sup> 35 Provided a new facet for DataTable Renderer that allows the rendering of a table "caption" element immediately following the "table" element. Also provided style sheet attributes for this new element. Please see Section 8.6 "Standard HTML RenderKit Implementation" for a description of this component.
- 43 Migrated over to using XML Schema (from DTD) for configuation file validation. Please see the schema section of the Javadocs.
- 45 Avoided concurrent read issues by using a java.util.HashMap instead of java.util.WeakHashMap for a component's Property Descriptor Map. This also fixes the performance problem as identified in the forum. Please refer to the Property Descriptor methods and the constructor in javax.faces.component.UIComponentBase.
- ? 47 Introduced a mechanism to detect if a request is a postback.
- 48 Specify the algorithm used for client id generation as well as provide a way to allow the page author to specify exactly what the client Id should be, and preventing Faces from altering it.
- <sup>7</sup> 50 Allow an application to specify multiple render kits by introducing an optional "renderKitId" attribute on "<f:view>". It is no longer required to write a custom ViewHandler to incorporate a different render kit. Please refer to Section 8.4 "ResponseStateManager" and Section 9.4.21 "<f:view>" for more details.
- <sup>7</sup> 51 Clarify the specification with respect to "Application Startup Behavior". Allow implementations to check for the presence of a servlet-class definition in a web application deployment descriptor as a means to abort the configuration and save startup time.
- <sup>7</sup> 54 Added new extension elements to the Faces XML schema. Please see the XML schema section of the Javadocs.
- <sup>7</sup> 55 For postback requests, in the "RestoreViewPhase", during ValueExpression examination for each component in the component tree, specify that calling the setValue() method on each ValueExpression, should be done in a "parent-first" fashion, calling the setValue() method and then traversing the children.
- <sup>2</sup> 58 Enabed "protected" access to internal "DataModel" in UIData.
- <sup>2</sup> 59 Avoid EL expression evaluation for "value" attribute on "AttributeTag". "AttributeTag" now passes the expression to UIComponent for evaluation.
- 65 Added standard converter messages. Please see Section 2.5.2.4 "Localized Application Messages" for more details.
- <sup>2</sup> 66 Specified that "FormRenderer" must render the "name" attribute with the same value as the "id" attribute. Please see Section 8.6 "Standard HTML RenderKit Implementation" for more details.
- ? 67 Allow the resetting of an input component's value by introducing a resetValue() method on UIInput.
- 68 Specify that the component tree may be manipulated throughout the request processing lifecycle, except during render. Please see Section 2.2.6 "Render Response" for more details.
- ? 69 Permit the passing of a null value to SelectItem.setValue().
- 72 Improve XHTML compliance by rendering both "lang" and "xml:lang" attributes.
- 73 Added a new FacesException "javax.faces.application.ViewExpiredException". Specified that implementations must throw this exception when an attempt to restore a view results in failure on postback. Please see Section 2.2.1 "Restore View" for more details.
- <sup>?</sup> 74 Added "disabled" property to "outputLink" and "commandLink". Please see Section 8.6 "Standard HTML RenderKit Implementation" for more details.

- 7 75 Added "getRequestContentType" and "getResponseContentType" to ExternalContext.
- 78 Added a more "user-friendly" default error message for UIInput "update model". Please see Section 2.5.2.4 "Localized Application Messages" for more details.
- 80 Specify that the JSF Core Tag Library must not contain any tags that cause JavaScript to be rendered to the client.
- 81 Enable the message displayed for "required" validation, conversion, and validation to be overridden by the page author (JSP or non-JSP)
- 82 Added new feature, the ability to resolve ResourceBundles via the EL without the use of the <f:loadBundle> tag.
- 84 Added rendered attribute to the core f:verbatim tag. Please see Section 9.4 "JSF Core Tag Library" for more details.
- 85 Add new tag: f:setPropertyActionListener. Useful for pushing values into managed beans without allowing modification of the value.
- 86 Specified that "OutputLinkRenderer" must render the "name" attribute with the same value as the "id" attribute. Please see Section 8.6 "Standard HTML RenderKit Implementation" for more details.
- ? 87 Modified specification for the setVariableResolver() and setPropertyResolver() methods on Application to state that they may not be called after the application has served any requests.
- <sup>7</sup> 93 Added "escape" flag indicating the text of UISelectItem should be escaped when rendering.
- 95 Allow multiple instances of FacesServlet in a single webapp, mapped with different URI mappings, to use different implementations of Lifecycle by allowing the lifecycle-id to be specified as an init-param in addition to the existing way of specifying it as a context-param.
- 98 Specified that "SelectManyCheckboxListRenderer: and "RadioRenderer" must render the "label" element after the "input element for each "SelectItem. Specified that the "label" element must refer to the "input" element using the "for" attribute. Please see Section 8.6 "Standard HTML RenderKit Implementation" for more details.
- <sup>2</sup> 99 Specified Java EE 5 Generics usage where applicable.
- <sup>2</sup> 105 Specified that for commandButton rendering, the "image" attribute value must not be escaped. Specified that for graphicImage rendering, the "src" attribute value must not be escaped.
- 108 Specified that JSF implementations that are part of a Java EE technology-compliant implementation are required to validate the application resource file against the XML schema for structural correctness. Also specified that validation is recommended, but not required for JSF implementations that are not part of a Java EE technology compliant implementation. Please refer to Section 11.4.2 "Application Startup Behavior" for more details.
- <sup>2</sup> 111 Specified that a component must allow child components to be added to and removed from the child list of the current component, even though the child component returns null from getParent().
- <sup>2</sup> 118 Specified that an implementation of Map returned from ExternalContext.getSessionMap implement a "clear" method that calls "removeAttribute" on each attribute in the Servlet or Portlet session.
- 119 Specified that implementations running in a JSR-250 compliant container have their managed bean methods annotated with @PostConstruct be called after the object is instantiated, and after injection is performed, but before the bean is placed into scope. Specified that methods annotated with @PreDestroy be called when the scope for the bean is ending.
- 7 120 Specified in the renderkit docs that commandButton rendering can generate javascript for "onclick" attribute.
- 122 Clarified renderkit docs with respect to what gets rendered for disabled command link attributes.
- <sup>2</sup> 123 Clarified renderkit docs with respect to data Table attribute rendering.
- <sup>2</sup> 124 Clarified renderkit docs with repsect to graphicImage "alt" attribute.
- <sup>2</sup> 131 Specified that a compliant implementation must allow the registration of a converter for class java.lang.String and java.lang.String.TYPE that will be used to convert values for these types.
- 133 Removed the incorrect statement: ""It is the callers responsibility to ensure that setViewId() is called on the returned view, passing the same viewId value." pertaining to ViewHandler.createView()
- ? 134 Fixed backwards compatability issues.
- ? 135 Support Java EE 5 enums as valid types/

- 138 Change the required return type for action methods to be Object instead of String. This allows the usage of Enums for the return type of action methods, as long as the toString() method of the enum matches the expected value in the application configuration resources.
- <sup>2</sup> 145 Define new method on UIComponent, invokeOnComponent(). This will find a component in the tree by clientId and invoke a user specified callback on it. Please see Section 3.1.8 "Component Tree Navigation" and Section 4.1.1.3 "Methods" [of UIData] for more details.
- <sup>7</sup> jsf-ri 127 Specify that FacesContext methods getClientIdsWithMessages() and getMessages() must be implemented using order-preserving structures so the items in the iterator are returned in the order they were added with addMessage(). Spec document changes
- <sup>2</sup> 147 Clarified grammer with respect to component id.
- ? 151 Specified standard converter for Enums
- <sup>2</sup> 152 Specified EL coercion usage in API javadocs UISelectOne/UISelectMany (when items are compared in validation) and standard html renderkit docs during encoding of select components.
- <sup>2</sup> 154 Fixed FacesTag "name" attribute discrepency made it a String (was ValueExpression).
- <sup>2</sup> 155 Specified "columnClasses", "rowClasses" descriptions for panelGrid in renderkit docs.
- 160 Added and specified ResponseWriter.writeText method that takes a UIComponent argument.
- ? The VDLDocs for the h: tag library are now a normative part of the spec.

Following is a section by section breakdown of the main changes since the last release of this document. This work was done mainly to support changes in tree creation and content interweaving for JSP based faces applications, as well as for fixing the following issues from the above list: 2 3 4 5 6 8 9 11 13 15 16 17 18 20 21 27 29 30 35 43 45 47 48 50 51 53 54 55 58 59 65 66 67 68 69 72 73 74 75 78 80 81 82 84 85 86 93 95 98 99 105 108 111 118 119 120 122 123 124 131 133 134 135 138 145 147 151 152 154 155 160.

#### **Preface**

Added new section: Guide to Deprecated Methods Relating to State Management and their Corresponding Replacements.

#### Section 2.2.1 "Restore View"

- Do per-component actions in a "parent-first" fashion, calling the setValue() method and \*then\* traversing the children.
- Pescribe the new responsibilities of this phase with respect to the new StateSaving changes.
- ? Describe when ViewHandler.initView() is to be called.
- Describe how the ViewHandler.calculateRenderKitId() and ResponseStateManager.isPostback() method are to be used.
- ? Specify that implementations must throw javax.faces.application.ViewExpiredException when an attempt to restore a view results in failure on postback.

## Section 2.2.6 "Render Response"

Specify that the component tree may be manipulated throughout the request processing lifecycle, except during render.

#### Section 2.4.2.1 "Create A New View"

Document that multiple renderkits are supported.

#### Section 2.5.2.4 "Localized Application Messages"

Added updates to standard messages; Also mentioned new parameter substitution token for the generic input component attribute "label".

#### Section 3.1.11 "Generic Attributes"

Completely specify how attribute/property transparency works.

#### Section 3.1.13 "Component Specialization Methods"

Add new method, encodeAll(), which is now the preferred method for developers to call to render a child or facet().

#### Section 4.1.4 "UIForm"

Document the new prependId property and getContainerClientId() method.

#### UIData Section 4.1.3.2 "Properties"

Added protected property for DataModel.

#### UIInput Section 4.1.6 "UIInput"

Pocument the behavior of the requiredMessage, converterMessage and validatorMessage properties.

#### UIInput Section 4.1.6.3 "Methods"

? Add mention of resetValue() to the "Methods" section for UIInput.

#### Section 4.1.19 "UIViewRoot"

- ? Change callsite for saveSerializedView and writeState().
- ? Change to clear the event queue after each phase if skipping to rendering response.
- <sup>?</sup> JSP tag no longer deals with state saving.

#### Section 5.1.2 and 5.1.3 "ValueExpression Syntax" and "ValueExpression Semantics"

Removed and made reference to EL spec.

#### Section 5.2.1 "MethodExpression Syntax and Semantics"

Make reference to EL spec.

#### Section 5.4 "Managed Bean Annotations"

- This new section covers the modifications necessary to allow managed beans to be the target of container managed dependency injection using the @Resource and @EJB annotations.
- Added section 5.4.1 that specifies how the @PostConstruct and @PreDestroy annotations must be handled.

#### Section 5.5.3 "ExpressionFactory"

2 Update signature of createValueExpresion() and createMethodExpression() to include ELContext as the first argument.

#### Section 5.6.1.4 "ResourceBundle ELResolver for JSP Pages"

This resolver, when coupled with the <code>javax.el.ResourceBundleElResolver</code>, allows the resolution of ResourceBundles and entries therein via the EL. See also Section 5.6.2.6 "el.ResourceBundleElResolver" and Section 5.6.2.7 "ResourceBundle ElResolver for Programmatic Access".

#### Section 7.6.1 "Overview" ViewHandler

Pocument new methods initView() and calculateCharacterEncoding();

#### Section 7.6.2 "Default ViewHandler Implementation"

- ? modify createView() to reflect current reality:
  - <sup>2</sup> Do the viewId discovery algorithm formerly in restoreView().
  - Redirect to the context root if no viewId can be discerned.
  - 2 Do the existing processing.
- ? modify restoreView() to reflect current reality:
  - ? Do the existing processing.
  - 2 Do the viewId discovery algorithm now in createView().
  - If no viewId can be discovered, return null.
  - ? Always call StateManager.restoreView().
  - no longer set the character encoding, this has moved out to the Restore View phase implementation
- ? change callsite for saveSerializedView() to be saveView().
- <sup>2</sup> added ViewHandler.calculateRenderKitId responsibility of returning the request parameter named ResponseStateManager.RENDER\_KIT\_ID\_PARAM if not null.

#### State Saving Section 7.8.1 "Overview"

Soften the wording about the separation between tree structure and component state, say it's only a recommendation to keep these two separate.

## Section 7.8.2 "State Saving Alternatives and Implications"

Modified client state saving text to add "It is advisable that this information be encrypted and tamper evident, since it is being sent down to the client, where it may persist for some time."

- Modified server state saving text to add "Implementations that wish to enable their saved state to fail over to a different container instance must keep this in mind when implementing their server side state saving strategy. The default implementation Serializes the view in both the client and server modes. In the server mode, this serialized view is stored in the session and a unique key to retrieve the view is sent down to the client. By storing the serialized view in the session, failover may happen using the usual mechanisms provided by the container."
- The values of all component attributes and properties must implement Serializable.
- ? New section 7.7.6 StateManager in the "Deprecated APIs" section (7.7)
- New section 7.7.7 ResponseStateManager in the "Deprecated APIs" section (7.7)

#### Section 8.4 "ResponseStateManager"

Describe the non-deprecated methods.

- 7 Added verbiage about ResponseStateManager implementation's responsibility of writing out render kit identifier.
- ? Describe the isPostback() method.

#### Section 9.1 "UIComponent Custom Actions"

? Specify that id is now rtexprvalue true.

#### Section 9.2.8 "Interoperability with JSP Template Text and Other Tag Libraries"

- Changes in the current version of the EL allow Faces applications to use JSTL <c:forEach> tags with Faces components as long as the items attribute points to a deferred EL expression (ie, a #{} expression, as opposed to an immediate \${} expression).
- ? Also, remove the requirements that <f:verbatim> be used, and that components added to the tree programmatically will only be rendered if they are the children of a rendersChildren==true component

#### Section "Integration with JSP"

? Changes to account for moving from UIComponentTag/UIComponentBodyTag to UIComponentELTag.

#### Section 9.3.1.2 "Faces 1.0 and 1.1 Taglib migration story"

? Describe the new jsp-version TLD based migration story.

#### Section 9.4 "JSF Core Tag Library"

- For listener/converter/validator tags, clarified that exceptions would be rethrown as JspException. Also specfy JspException should be thrown if certain constraints are not met.
- Specify that tags may have non-deferred expressions as the value of their id attribute.
- ? Added binding attribute to listener/converter/validator tags.
- ? Added rendered attribute to verbatim tag.
- <sup>7</sup> Specify that none of the tags in the JSF Core Tag Library may cause JavaScript to be rendered to the client.

#### Section 9.4.2 "<f:attribute>"

Specify that the argument value must be interrogated to see if it isLiteralText(). If so, store in the attributes set, If not, store in the ValueExpression set.

#### Section 9.4.12 "<f:setPropertyActionListener>"

? New Section, document this new tag.

#### Section 9.4.21 "<f:view>"

? Added renderKitId attribute description to f:view;

## Section 9.5 "Standard HTML RenderKit Tag Library"

- ? Specify how to handle action attributes that are string literals.
- <sup>2</sup> Call out to VDLDocs for parts of the requirements. VDLDocs are now normative.

#### Section 11.2.6.2 "FacesServlet"

Pescribe how the init-param then the context-param must be consulted for the lifecycleID for this FacesServlet instance.

#### Section 11.3 "Deprecated APIs in the webapp package"

New section describing deprecated APIs. Previous section at this address moved to next section number.

#### Section 11.4.2 "Application Startup Behavior"

Implementations may check for the presence of a servlet-class definition of class javax.faces.webapp.FacesServlet in the web application deployment descriptor as a means to abort the configuration process and reduce startup time for applications that do not use JavaServer Faces Technology.